

PHILOSOPHY

WE BELIEVE THAT SOUND REPRODUCTION IS A REFINED MIX OF TECHNOLOGY AND ART, TO WHICH WE DEVOTE OUR PASSION AND PROFESSIONALISM, TO SATISFY THE REQUIREMENTS AND EXPECTATIONS OF OUR CUSTOMERS

Lavoce Italiana is a dynamic and fast-growing company specialized in LF/HF transducer design and production for the pro audio market. It was founded in 2008 by Elettromedia, a world reference in aftermarket car audio. Each of our products is a masterpiece of electroacoustic excellence with reliability second to none, coming from the 30 years' experience of our Italian R&D team and our passionate love for music.

We have built a fully integrated design and manufacturing system for transducers which sets us apart in the Industry: our global and flexible organization together with our modern production facility ensures the cost-effective edge and efficiency that is required to stay competitive in today's global economy.

YOUR GLOBAL PARTNER FOR TRANSDUCERS, FROM CONCEPT TO DELIVERY

With the same high level of professionalism used in creating our LAVOCE transducers, our engineering team works together with each Pro Audio partner for developing their tailormade programs, from the ground up. Lavoce Italiana is the one-stop source for OEM/ODM transducers: flexibility in engineering, outstanding quality, cost-effective manufacturing, complete support and after-sales service on a global basis. We know what it takes to be a trusted partner.

OUR STRENGTHS AT A GLANCE

- Experienced Italian R&D team with outstanding technical know-how
- Innovation-driven culture
- 100% made in Italy electroacoustic excellence
- Superb and elegant Italian mechanical & aesthetical design
- Strictest standards and tools in testing and validation
 Modern and efficient production system with a carefully
- balanced level of automationTotal Quality Management system
- Efficient logistics
- ISO 9001 Certification



1 MANAGEMENT	
2 R&D	
3 SAMPLING DEPART	MENT

4 TESTING AREA 5 POWER TEST AREA 6 RESIDENTIAL AREA 9 2°-3° FLOOR PRODUCTION PLANT

D BASKETBALL COURT **8** INCOMING MATERIALS

10 FINISHED GOODS WAREHOUSE

11 INCOMING QUALITY CONTROL

12 FINISHED PRODUCTS QUALITY CONTROL

13 RAW MATERIAL/COMPONENT WAREHOUSE

14 OUTGOING PRODUCTS

15 HUMIDITY CONTROLLED SECURE ADHESIVES STORAGE AREA







INNOVATORS BY TRADITION

INDEX

INTRODUCTION	02
NEODYMIUM LOW FREQUENCY TRANSDUCERS	08
FERRITE LOW FREQUENCY TRANSDUCERS	33
NEODYMIUM HIGH FREQUENCY COMPRESSION DRIVERS	77
FERRITE HIGH FREQUENCY COMPRESSION DRIVERS	87
COMPRESSION DRIVERS HORNS	102
SMALL SIZE FULLRANGES	107
COAXIALS	118
SOFT DOME TWEETERS	121
BASS AND GUITAR SPEAKERS	124
TECHNICAL SUPPORT	136





R&D: INNOVATION IS IN OUR GENES!

LAVOCE transducers are based on our Italian technical excellence and our continuous research in sound quality, product reliability and consistency of electro-acoustic performances, combined with distinctive design elegance.



IN OEM/ODM SOLUTIONS WE ARE ABLE TO PRODUCE A SPEAKER TO THE EXACT DESIRABLE SPECIFICATIONS, THROUGH CUSTOMIZATION OF LAVOCE MODELS OR BY DEVELOPING UNIQUE PRODUCTS, TAILOR-MADE TO MEET OUR PARTNER'S NEEDS.

PRODUCT PLANNING

The Lavoce product planning team regularly reviews new products and trends from the pro-audio industry, in order to propose new and innovative products for our R&D and sales department to validate, and then approve for development. This careful process has delivered an enviable range of highperformance products which offers our customers creative solutions for their most demanding projects and inspiration for products that push the market forward.


DESIGN

Our Italian team of engineers boasts **over 30 years of experience** in HF and LF driver design and is constantly focused on innovation in every aspect, such as testing new raw materials, design geometries or production processes. Our **rigorous design validation process** is based on Finite Element Modeling techniques (FEM and FEA) and the use of 3D-CAD systems ensures an efficient development of the project.





R&D: INNOVATION IS IN OUR GENES!





PROTOTYPING

We check prototypes using absolutely excellent tools, such as: - **KLIPPEL R&D System** and **Distortion Analyzer**, to verify LPM and LSI parameters and frequency response, and to check and validate motor design, suspension geometries and voice coil position alignment.

- **Scanning Vibrometer**, to define and optimize the behavior of mobile parts.

- **Power Monitor 8**, to verify long term power handling, thermal dissipation and reliability.

Our anechoic room provides a reflection-free environment, ideal for precision measurement of the main transducer physical properties, frequency response and sound pressure level.

VALIDATION

All LAVOCE and OEM drivers are tested in our dedicated stateof-the-art validation department using Klippel R&D and are validated by performing an AES power test, and a continuous musical life test, in our fully automated and completely monitored power test container equipped with Klippel **Power Monitor 8.** Approved prototypes are then subjected to **listening tests** with our acoustic engineers and experienced audiophiles.

SAMPLING

All samples are assembled with **finalized parts** to ensure the accuracy of our electro-acoustic measurements, life tests and power tests. Through specific equipment we perform **reliability tests** and **drop tests** both on the product and on the packaging.





MANUFACTURING

Lavoce Italiana production plant is located in Jiashan, China (one hour drive from Shanghai Pudong International Airport) and has over 200 employees trained and specialized in speaker assembly.



THE 31,000 SQM FACILITY WITH ITS MODERN PRODUCTION CAPABILITIES WAS ESTABLISHED IN 2008 AND IS ISO 9001 CERTIFIED.

PRE-PRODUCTION PROCESS

For each project we run a **three-step pre-production cycle** to identify any potential concern before the mass production process; verifying documentation, equipment, parts and procedures.

After quality inspections on all products for all pre-production batches, randomly selected speakers are also subjected to a series of stringent reliability tests, such as Salt Spray tests, Product Life tests and Thermal Shock tests. Once our technicians have given the pre-production batch the green light, we are 100% sure that a product is ready to go into final mass production.





Lavoce Italiana

4

MANUFACTURING







PRODUCTION PROCESS

A wisely balanced automation in the production line maximizes the use of the most advanced machinery and technology, while enhancing the skilled work of our employees during phases that require manual procedures. This sensible combination guarantees maximum precision, care and quality of the final production. Each Lavoce Italiana production line is designed and dedicated to assembling specific types of transducers, such as woofers, compression drivers and soft dome tweeters.

Our manufacturing facilities are climate-controlled and adhesives are stored in a safety area with stable temperature and humidity. For achieving absolute control on critical assembly parameters and maximizing productivity, the production lines are equipped with state-of-the-art tools, such as high voltage magnetizers and automated 2D to 5D adhesives application machines, which are rigorously monitored and serviced. Our specialized compression driver membrane molding line, the automated woofer cone treatment process, and the stringent preparation procedures of our precise glue and adhesives formulas, are just another few examples of the excellence in our production process.

WAREHOUSE

Finished products are stored in our humidity controlled warehouse facilities.

Through radio frequency identification (RFID) and optical scanning system we obtain full product traceability, and efficient warehouse management with a FIFO system; optimizing operations and logistics, ensuring fast and accurate shipments, delivering a perfect service to our customers.



Lavoce Italiana

COMMITTED TO TOTAL QUALITY

Total Quality surrounds every process and the whole corporate culture, and our commitment is reflected in our ISO 9001 certification. It means ensuring our customers' complete satisfaction by guaranteeing Product Reliability, Consistent Performance and Excellent Sound, and by providing them with the second-to-none communication and co-operation experiences.



QUALITY IS BUILT INTO EVERY STAGE: FROM THE PLANNING, DESIGNING, ENGINEERING AND INSPECTION PROCESSES THAT VERIFY AND ENSURE THE OPTIMUM FINAL RESULTS.





Lavoce Italiana



COMMITTED TO TOTAL QUALITY

DESIGNING TOTAL QUALITY

We focus on quality from concept to delivery adopting a cross-functional perspective, also including project management, customer service, warranty, etc.



PRODUCING QUALITY

Besides scrupulous care in R&D, we thoroughly evaluate our suppliers compliance and implement quality measures and audits through all our internal processes.



VALIDATING PRODUCTION QUALITY

In addition to preliminary strict analysis of critical aspects, we perform real-world tests on the drivers, spot-check and several other tests in the assembly phase.



KLIPPEL QUALITY CONTROL INSPECTION ENSURES 100% PEACE OF MIND WITH STRICT PROCESS CONTROL BEING PERFORMED IN ALL PRODUCTION PHASES. A WIDE RANGE OF TESTS ARE CARRIED OUT AS PART OF OUR QC PROGRAM, SUCH AS:



INCOMING QUALITY CONTROL

- Rigorous Supplier Control Plan
- Component RoHS Compliances
- Magnet Magnetic Field Measurements
- Spider Stiffness Measurements
- Surround Stiffness Measurements
- Salt Spray Test for mechanical parts
- VC winding thermal class
- Constant Temperature Test
- Humidity Test



IN-PROCESS QUALITY CONTROL

- Constant recording and analysis of all critical parameters
- Check of the adhesives by our team at every stage
- Sweep Test
- 100% Klippel QC for electro-acoustical and functional aspects, including voice coil displacement



FINISHED PRODUCT QUALITY CONTROL

- Klippel QC equipment, for electro-
- acoustical and functional aspects
- Mechanical Test
- Thermal Shock Test
- Product Life and Long Term Power Handling tests

WWW.LAVOCESPEAKERS.COM



NEODYMIUM LOW FREQUENCY TRANSDUCERS

FOR YOUR MOST CHALLENGING PROJECTS

Lavoce

Since 1999 the Lavoce Italiana engineering team have been working with Neodymium magnet material to produce high performance, compact and lightweight transducers. This experience has created a dynamic and stylish range of die-cast aluminium and pressed steel basket products (4" to 21"), which have been designed for applications that require the best in optimized neo technology.

Our flagship 21" subwoofer SAN214.50 (1700W AES, 4.5" VC, 98.5dB), demonstrates our commitment to offer the highest level of elegant industrial design, whilst our ultra-low distortion design 10", WAN102.50LD (300W AES, 2.5" VC, 92dB) aims at setting a new reference in the Industry in terms of low THD level at low frequencies, each delivering their own perfect balance of performance, quality and price.

This premium design approach is applied to everything we do and is expressed in our Neodymium LF Transducers, developed using Finite Element Analysis (FEA) and placed through our own demanding testing and QC measurement standards.

FEATURES FOUND IN WAN, MAN AND SAN ALUMINIUM BASKET NEODYMIUM LF DRIVERS (6.5" TO 21"):

- Lightweight and Powerful neo motor structures
- **Optimsed Cooling System** helps radiate heat away from the voice coil to aid power handling and lower power compression.
- Inside/Outside Voice Coil to optimise the thermal capacity of the voice coil and power handling of the product.
- Waterproof Treated Cone Paper to repel water and the impact of changing humidity conditions to the performance of the speaker.

SELECTED MODELS USE:

- Aluminium Demodulating Ring to reduce harmonic and intermodulation distortion.
- Four Layer Inside/Outside Voice Coil providing additional layers to further enhance the thermal capacity of the voice coil in some of our high-power subwoofers.
- Double Silicon Spider increases the mechanical performance of our LF drivers, providing consistent linearity through extreme excursion.
- CCAW / CCAR (Copper Clad Aluminium) voice coil wire is used when a lighter moving mass is required to enhance sensitivity.

FEATURES FOUND IN WSN AND SSN PRESSED STEEL BASKET NEODYMIUM LF DRIVERS (4" TO 15"):

- Inside/Outside Voice Coil used in the majority of products instead of conventional two-layer voice coils, to further enhance power handling and reliability.
- **Resonant Free Basket design** ensures there are no unwanted resonances coming from the basket.
- Sleeve Protected Lead-Out Wire to improve reliability and reduce the risk of erosion.
- Proprietary Terminal Connection for improved resistance to vibrations.



WSN041.00

Lavoce

4" WOOFER

NEODYMIUM MAGNET STEEL BASKET DRIVER



- 1 INCH COPPER VOICE COIL

- 92 dB/SPL SENSITIVITY
- 80 WATT PROGRAM POWER HANDLING
- FEM OPTIMIZED MOTOR AND SUSPENSIONS
- RESONANCE FREE AND HEAVY DUTY BASKET DESIGN
- RUBBER SURROUND MATERIAL

GENERAL SPECIFICATIONS

Nominal diameter	mm (in.)	100 (4)	
Nominal impedance	Ω	8	
Minimum impedance	Ω	6,6	
Program power (1)	W	80	
AES Power rating (2)	W	40	
Sensitivity (3)	dB	92	
Frequency range	Hz	100 ÷ 10000	
Voice coil diameter	mm (in.)	25 (1)	
Chassis material	Steel		
Magnet material	Neodymiu	m	
Magnet dimensions	mm	65 x 32 x 4	
OD x ID x h	(in.)	(2.56 x 1.26 x 0.16)	
Coil material	Copper		
Former material	Polyimide		
Cone material	Water Proof Treated Paper		
Surround material	Rubber		
Xmax (4)	mm (in.)	4 (0.16)	
Xmech (5)	mm (in.)	5,8 (0.23)	
Gap height	mm (in.)	5 (0.2)	
Voice coil winding height	mm (in.)	10,5 (0.41)	
Driver displacement volume	(ft³)	0,13 (0.004)	

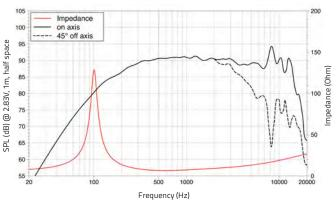
SMALL SIGNAL PARAMETERS

DC resistance	Re	Ohm	5,7
Resonance frequency	Fs	Hz	100
Moving mass	Mms	g (oz)	5,3 (0.19)
Compliance	Cms	mm/N	0,40
Force factor	BxL	N/A	7,9
Mechanical Q-factor	Qms		7,0
Electrical Q-factor	Qes		0,32
Total Q-factor	Qts		0,31
Equivalent air volume	Vas	l (ft³)	1,7
Voice coil Inductance	Le	mH	0,3
Diaphragm area	Sd	cm ² (in. ²)	54 (8.37)
Reference efficiency	Eta O	%	0,6

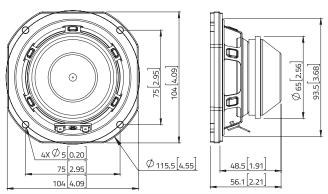
SHIPPING INFORMATION

Net weight	kg (lb.)	0,5 (1.1)
Multipack size (18)	mm	385 x 340 x 149
WxDxH	(in.)	(15.2 x 13.4 x 5.9)
Multipack weight	kg (lb.)	11 (24.3)

FREQUENCY RESPONSE



DIMENSIONS mm (in.)



(1) Program power is defined as 3 dB greater than AES Power. (2) Tested for two hours using a continuous, band-limited pink noise signal as per AES 2-1984 Rev. 2003. Loudspeaker tested in free air. (3) From T/S parameters, measured with Klippel DA LPM module. (4) The Xmax is calculated as: (Hvc - Hg)/2 + Hg/4. Hvc is the voice coil height and Hg the gap height. (5) The Xmech is calculated as: (Hvc - Hg)/2 + (Hg-2). Hvc is the voice coil height and Hg the gap height. (6) Thiele-Small parameters are measured after preconditioning: a) at 20°C- 22°C, 50% humidity for 2 hours; b) by Klippel LSI measurement.

All specifications subject to change without notice_B.a



Lavoce Italiana

9

WSN061.52

Lavoce

- 1.5 INCH COPPER VOICE COIL
- 94 dB/SPL SENSITIVITY

6.5" WOOFER NEODYMIUM MAGNET STEEL BASKET DRIVER

- 200 WATT PROGRAM POWER HANDLING
- FEM OPTIMIZED MOTOR AND SUSPENSIONS
- RESONANCE FREE AND HEAVY DUTY BASKET DESIGN

GENERAL SPECIFICATIONS

Nominal diameter	mm (in.)	165 (6.5)	
Nominal impedance	Ω	8	
Minimum impedance	Ω	6,2	
Program power (1)	W	200	
AES Power rating (2)	W	100	
Sensitivity (3)	dB	94	
Frequency range	Hz	90 ÷ 6000	
Voice coil diameter	mm (in.)	38 (1.5)	
Chassis material	Steel		
Magnet material	Neodymium		
Magnet dimensions	mm	75 x 45 x 4	
OD x ID x h	(in.)	(2.95 x 1.77 x 0.16)	
Coil material	Copper		
Former material	Polyimide		
Cone material	Water Proof Treated Paper		
Surround material	Polycotton		
Xmax (4)	mm (in.)	3,8 (0.16)	
Xmech (5)	mm (in.)	6,3 (0.25)	
Gap height	mm (in.)	6 (0.24)	
Voice coil winding height	mm (in.)	10,6 (0.42)	
Driver displacement volume	(ft³)	0,3 (0.01)	

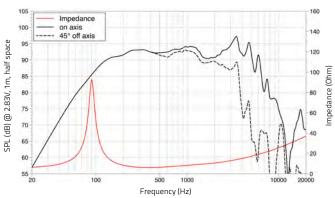
SMALL SIGNAL PARAMETERS

DC resistance	Re	Ohm	5,4
Resonance frequency	Fs	Hz	90
Moving mass	Mms	g (oz)	13,4 (0.47)
Compliance	Cms	mm/N	0,23
Force factor	BxL	N/A	9,7
Mechanical Q-factor	Qms		7,2
Electrical Q-factor	Qes		0,45
Total Q-factor	Qts		0,42
Equivalent air volume	Vas	l (ft³)	6,7 (0.24)
Voice coil Inductance	Le	mH	0,4
Diaphragm area	Sd	cm² (in.²)	143 (22.17)
Reference efficiency	Eta O	%	1

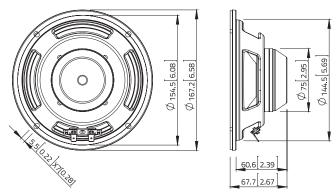
SHIPPING INFORMATION

Net weight	kg (lb.)	0,9 (2)
Multipack size (8)	mm	410 x 370 x 208
WxDxH	(in.)	(16.1 x 14.6 x 8.2)
Multipack weight	kg (lb.)	9,9 (21.9)

FREQUENCY RESPONSE



DIMENSIONS mm (in.)



(1) Program power is defined as 3 dB greater than AES Power. (2) Tested for two hours using a continuous, band-limited pink noise signal as per AES 2-1984 Rev. 2003. Loudspeaker tested in free air. (3) From T/S parameters, measured with Klippel DA LPM module. (4) The Xmax is calculated as: (Hvc - Hg)/2+ Hg/4. Hvc is the voice coil height and Hg the gap height. (5) The Xmeth is calculated as: (Hvc - Hg)/2+(Hg-2). Hvc is the voice coil height and Hg the gap height. (6) Thiele-Small parameters are measured after preconditioning: a) at 20°C- 22°C, 50% humidity for 2 hours; b) by Klippel LSI measurement.

All specifications subject to change without notice_B.a



Lavoce Italiana

MAN061.80

Lavoce

6.5" MIDRANGE

NEODYMIUM MAGNET ALUMINIUM BASKET DRIVER



- 1.8 INCH CCAW VOICE COIL
- 95,5 dB/SPL SENSITIVITY
- 300 WATT PROGRAM POWER HANDLING
- FEM OPTIMIZED MOTOR AND SUSPENSIONS
- OPTIMIZED COOLING SYSTEM
- COPPER RING FOR EXTENDED FREQUENCY RESPONSE
- RESONANCE FREE AND HEAVY DUTY BASKET DESIGN
- TRIPLE ROLL SURROUND

GENERAL SPECIFICATIONS

Nominal diameter	mm (in.)	165 (6.5)	
Nominal impedance	Ω	8	
Minimum impedance	Ω	6,6	
Program power (1)	W	300	
AES Power rating (2)	W	150	
Sensitivity (3)	dB	95,5	
Frequency range	Hz	170 ÷ 6000	
Voice coil diameter	mm (in.)	45 (1.8)	
Chassis material	Aluminium		
Magnet material	Neodymiu	m	
Magnet dimensions	mm	85 x 55 x 7	
OD x ID x h	(in.)	(3.35 x 2.2 x 0.28)	
Coil material	CCAW		
Former material	Glass Fiber		
Cone material	Water Proof Treated Paper		
Surround material	Polycotton		
Xmax (4)	mm (in.)	3 (0.12)	
Xmech (5)	mm (in.)	5,5 (0.22)	
Gap height	mm (in.)	6 (0.24)	
Voice coil winding height	mm (in.)	9 (0.35)	
Driver displacement volume	(ft³)	0,4 (0.01)	

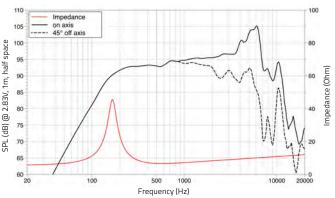
SMALL SIGNAL PARAMETERS

DC resistance	Re	Ohm	5,5
Resonance frequency	Fs	Hz	170
Moving mass	Mms	g (oz)	13 (0.46)
Compliance	Cms	mm/N	0,07
Force factor	BxL	N/A	11,0
Mechanical Q-factor	Qms		4,5
Electrical Q-factor	Qes		0,60
Total Q-factor	Qts		0,54
Equivalent air volume	Vas	l (ft³)	2 (0.07)
Voice coil Inductance	Le	mH	0,08
Diaphragm area	Sd	cm ² (in. ²)	137 (21.24)
Reference efficiency	Eta O	%	1,50

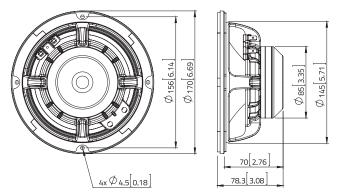
SHIPPING INFORMATION

Net weight	kg (lb.)	1,2 (2.5)
Multipack size (8)	mm	410 x 370 x 208
WxDxH	(in.)	(16.1 x 14.6 x 8.2)
Multipack weight	kg (lb.)	12,8 (28.2)

FREQUENCY RESPONSE



DIMENSIONS mm (in.)



(1) Program power is defined as 3 dB greater than AES Power. (2) Tested for two hours using a continuous, band-limited pink noise signal as per AES 2-1984 Rev. 2003. Loudspeaker tested in free air. (3) From T/S parameters, measured with Klippel DA LPM module. (4) The Xmax is calculated as: (Hvc - Hg)/2+ Hg/4. Hvc is the voice coil height and Hg the gap height. (5) The Xmeth is calculated as: (Hvc - Hg)/2+(Hg-2). Hvc is the voice coil height and Hg the gap height. (6) Thiele-Small parameters are measured after preconditioning: a) at 20°C- 22°C, 50% humidity for 2 hours; b) by Klippel LSI measurement.

All specifications subject to change without notice_B.a



Lavoce Italiana

MAN062.00

Lavoce

6.5" MIDRANGE

NEODYMIUM MAGNET ALUMINIUM BASKET DRIVER



- 2 INCH CCAW VOICE COIL
- 95 dB/SPL SENSITIVITY
- 500 WATT PROGRAM POWER HANDLING
- FEM OPTIMIZED MOTOR AND SUSPENSIONS
- OPTIMIZED COOLING SYSTEM
- RESONANCE FREE AND HEAVY DUTY BASKET DESIGN

GENERAL SPECIFICATIONS

No serie al dia se ata s			
Nominal diameter	mm (in.)	165 (6.5)	
Nominal impedance	Ω	16	
Minimum impedance	Ω	11	
Program power (1)	W	500	
AES Power rating (2)	W	250	
Sensitivity (3)	dB	95	
Frequency range	Hz	100 ÷ 4000	
Voice coil diameter	mm (in.)	50 (2)	
Chassis material	Aluminium		
Magnet material	Neodymium		
Magnet dimensions	mm	50 x 9 + 48 x 5	
OD x ID x h	(in.)	(1.97 x 0.35 + 1.89 x 0.2)	
Coil material	CCAW		
Former material	Glass Fiber		
Cone material	Water Proof Treated Paper		
Surround material	Polycotton		
Xmax (4)	mm (in.)	3,9 (0.15)	
Xmech (5)	mm (in.)	6,4 (0.25)	
Gap height	mm (in.)	6 (0.24)	
Voice coil winding height	mm (in.)	10,8 (0.43)	
Driver displacement volume	l (ft³)	0,4 (0.01)	

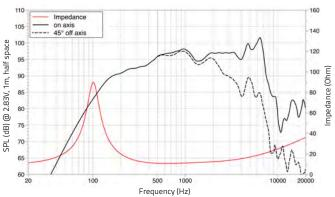
SMALL SIGNAL PARAMETERS

DC resistance	Re	Ohm	9.3
Resonance frequency	Fs	Hz	103
Moving mass	Mms	g (oz)	15,6 (0.55)
Compliance	Cms	mm/N	0,15
Force factor	BxL	N/A	15,8
Mechanical Q-factor	Qms		3,2
Electrical Q-factor	Qes		0,37
Total Q-factor	Qts		0,34
Equivalent air volume	Vas	l (ft³)	3,6
Voice coil Inductance	Le	mH	0,36
Diaphragm area	Sd	cm ² (in. ²)	128 (19.84)
Reference efficiency	Eta O	%	1,0

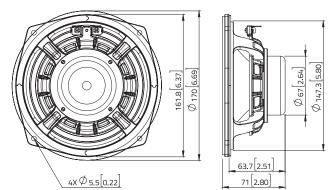
SHIPPING INFORMATION

Net weight	kg (lb.)	9,15 (20.2)
Multipack size (8)	mm	374 x 346 x 191
WxDxH	(in.)	(14.7 x 13.6 x 7.5)
Multipack weight	kg (lb.)	11 (24.3)

FREQUENCY RESPONSE



DIMENSIONS mm (in.)



(1) Program power is defined as 3 dB greater than AES Power. (2) Tested for two hours using a continuous, band-limited pink noise signal as per AES 2-1984 Rev. 2003. Loudspeaker tested in free air. (3) From T/S parameters, measured with Klippel DA LPM module. (4) The Xmax is calculated as: (Hvc - Hg)/2+ Hg/4. Hvc is the voice coil height and Hg the gap height. (5) The Xmeth is calculated as: (Hvc - Hg)/2+(Hg-2). Hvc is the voice coil height and Hg the gap height. (6) Thiele-Small parameters are measured after preconditioning: a) at 20°C- 22°C, 50% humidity for 2 hours; b) by Klippel LSI measurement.

All specifications subject to change without notice_B.a



Lavoce Italiana

WAN082.00

Lavoce

8" WOOFER NEODYMIUM MAGNET ALUMINIUM BASKET DRIVER



- 2 INCH CCAW VOICE COIL
- 94,5 dB/SPL SENSITIVITY
- 400 WATT PROGRAM POWER HANDLING
- FEM OPTIMIZED MOTOR AND SUSPENSIONS
- OPTIMIZED COOLING SYSTEM
- COPPER RING FOR EXTENDED FREQUENCY RESPONSE
- RESONANCE FREE AND HEAVY DUTY BASKET DESIGN

GENERAL SPECIFICATIONS

Nominal diameter	mm (in.)	200 (8)	
Nominal impedance	Ω	8	
Minimum impedance	Ω	6,1	
Program power (1)	W	400	
AES Power rating (2)	W	200	
Sensitivity (3)	dB	94,5	
Frequency range	Hz	70 ÷ 3000	
Voice coil diameter	mm (in.)	51 (2)	
Chassis material	Aluminium		
Magnet material	Neodymium		
Magnet dimensions	mm	51 x 9	
OD x h	(in.)	(2 x 0.35)	
Coil material	CCAW		
Former material	Glass Fiber		
Cone material	Water Proof Treated Paper		
Surround material	Polycotton		
Xmax (4)	mm (in.)	6,4 (0.25)	
Xmech (5)	mm (in.)	10,5 (0.41)	
Gap height	mm (in.)	8,2 (0.32)	
Voice coil winding height	mm (in.)	16,8 (0.66)	
Driver displacement volume	(ft³)	0,6 (0.021)	

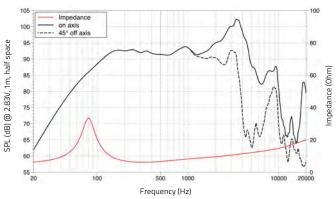
SMALL SIGNAL PARAMETERS

DC resistance	Re	Ohm	5,3
Resonance frequency	Fs	Hz	72
Moving mass	Mms	g (oz)	23 (0.81)
Compliance	Cms	mm/N	0,21
Force factor	BxL	N/A	10,5
Mechanical Q-factor	Qms		3,3
Electrical Q-factor	Qes		0,51
Total Q-factor	Qts		0,44
Equivalent air volume	Vas	(ft³)	15 (0.53)
Voice coil Inductance	Le	mH	0,26
Diaphragm area	Sd	cm² (in.²)	227 (35.2)
Reference efficiency	Eta O	%	1

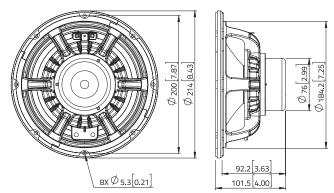
SHIPPING INFORMATION

Net weight	kg (lb.)	2,4 (5.3)
Multipack size (1)	mm	260 x 260 x 137
WxDxH	(in.)	(10.2 x 10.2 x 5.4)
Multipack weight	kg (lb.)	3,1 (6.9)

FREQUENCY RESPONSE



DIMENSIONS mm (in.)



(1) Program power is defined as 3 dB greater than AES Power. (2) Tested for two hours using a continuous, band-limited pink noise signal as per AES 2-1984 Rev. 2003. Loudspeaker tested in free air. (3) From T/S parameters, measured with Klippel DA LPM module. (4) The Xmax is calculated as: (Hvc - Hg)/2+ Hg/4. Hvc is the voice coil height and Hg the gap height. (5) The Xmeth is calculated as: (Hvc - Hg)/2+(Hg-2). Hvc is the voice coil height and Hg the gap height. (6) Thiele-Small parameters are measured after preconditioning: a) at 20°C- 22°C, 50% humidity for 2 hours; b) by Klippel LSI measurement.

All specifications subject to change without notice_B.a



Lavoce Italiana

WAN082.50

Lavoce

8" WOOFER NEODYMIUM MAGNET ALUMINIUM BASKET DRIVER



- 2,5 INCH COPPER VOICE COIL
- 94 dB/SPL SENSITIVITY
- 500 WATT PROGRAM POWER HANDLING
- FEM OPTIMIZED MOTOR AND SUSPENSIONS
- OPTIMIZED COOLING SYSTEM
- RESONANCE FREE AND HEAVY DUTY BASKET DESIGN

GENERAL SPECIFICATIONS

No serie al dia se ata s		200 (0)	
Nominal diameter	mm (in.)	200 (8)	
Nominal impedance	Ω	8	
Minimum impedance	Ω	7,8	
Program power (1)	W	500	
AES Power rating (2)	W	250	
Sensitivity (3)	dB	94	
Frequency range	Hz	75 ÷ 2000	
Voice coil diameter	mm (in.)	65 (2.5)	
Chassis material	Aluminium		
Magnet material	Neodymium		
Magnet dimensions	mm	62 x 15 x 10	
OD x ID x h	(in.)	(2.44 x 0.59 x 0.39)	
Coil material	Copper		
Former material	Glass Fiber		
Cone material	Water Proof Treated Paper		
Surround material	Polycotton		
Xmax (4)	mm (in.)	4,1 (0.16)	
Xmech (5)	mm (in.)	9,6 (0.38)	
Gap height	mm (in.)	10 (0.39)	
Voice coil winding height	mm (in.)	13,1 (0.52)	
Driver displacement volume	(ft³)	0,6 (0.02)	

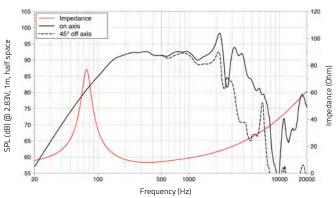
SMALL SIGNAL PARAMETERS

DC resistance	Re	Ohm	6.8
Resonance frequency	Fs	Hz	75
Moving mass	Mms	g (oz)	30 (1.06)
Compliance	Cms	mm/N	0,14
Force factor	BxL	N/A	16,4
Mechanical Q-factor	Qms		3,7
Electrical Q-factor	Qes		0,36
Total Q-factor	Qts		0,33
Equivalent air volume	Vas	l (ft³)	10 (0.35)
Voice coil Inductance	Le	mH	0,8
Diaphragm area	Sd	cm ² (in. ²)	227 (35.2)
Reference efficiency	Eta O	%	1,2

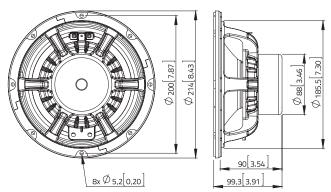
SHIPPING INFORMATION

Net weight	kg (lb.)	1,9 (4.1)
Multipack size (1)	mm	260 x 260 x 137
WxDxH	(in.)	(10.2 x 10.2 x 5.4)
Multipack weight	kg (lb.)	2,6 (5.7)

FREQUENCY RESPONSE



DIMENSIONS mm (in.)



(1) Program power is defined as 3 dB greater than AES Power. (2) Tested for two hours using a continuous, band-limited pink noise signal as per AES 2-1984 Rev. 2003. Loudspeaker tested in free air. (3) From T/S parameters, measured with Klippel DA LPM module. (4) The Xmax is calculated as: (Hvc - Hg)/2+ Hg/4. Hvc is the voice coil height and Hg the gap height. (5) The Xmeth is calculated as: (Hvc - Hg)/2+(Hg-2). Hvc is the voice coil height and Hg the gap height. (6) Thiele-Small parameters are measured after preconditioning: a) at 20°C- 22°C, 50% humidity for 2 hours; b) by Klippel LSI measurement.

All specifications subject to change without notice_B.a



Lavoce Italiana

WSN102.00

Lavoce

10" WOOFER

NEODYMIUM MAGNET STEEL BASKET DRIVER



- 2 INCH CCAW VOICE COIL
- 97 dB/SPL SENSITIVITY
- 300 WATT PROGRAM POWER HANDLING
- FEM OPTIMIZED MOTOR AND SUSPENSIONS
- RESONANCE FREE AND HEAVY DUTY BASKET DESIGN

GENERAL SPECIFICATIONS

Nominal diameter	mm (in.)	250 (10)	
Nominal impedance	Ω	8	
Minimum impedance	Ω	5,5	
Program power (1)	W	300	
AES Power rating (2)	W	150	
Sensitivity (3)	dB	97	
Frequency range	Hz	60 ÷ 4000	
Voice coil diameter	mm (in.)	51 (2)	
Chassis material	Steel		
Magnet material	Neodymiu	m	
Magnet dimensions	mm	51 x 9	
OD x h	(in.)	(2 x 0.35)	
Coil material	CCAW		
Former material	Glass Fiber		
Cone material	Water Proof Treated Paper		
Surround material	Polycotton		
Xmax (4)	mm (in.)	5,3 (0.21)	
Xmech (5)	mm (in.)	9,4 (0.37)	
Gap height	mm (in.)	8,2 (0.32)	
Voice coil winding height	mm (in.)	14,6 (0.57)	
Driver displacement volume	(ft³)	0,9 (0.03)	

SMALL SIGNAL PARAMETERS

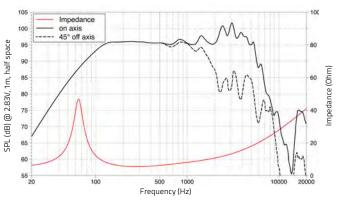
DC resistance	Re	Ohm	5
Resonance frequency	Fs	Hz	65
Moving mass	Mms	g (oz)	30 (1.06)
Compliance	Cms	mm/N	0,20
Force factor	BxL	N/A	11,1
Mechanical Q-factor	Qms		4,3
Electrical Q-factor	Qes		0,52
Total Q-factor	Qts		0,46
Equivalent air volume	Vas	l (ft³)	36 (1.3)
Voice coil Inductance	Le	mH	0,52
Diaphragm area	Sd	cm ² (in. ²)	363 (56.27)
Reference efficiency	Eta O	%	1,9

SHIPPING INFORMATION

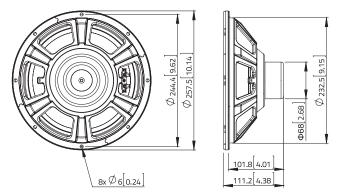
WWW.LAVOCESPEAKERS.COM

Net weight	kg (lb.)	1,3 (2.9)
Multipack size (1)	mm	300 x 300 x 148
WxDxH	(in.)	(11.8 x 11.8 x 5.8)
Multipack weight	kg (lb.)	2,3 (5)

FREQUENCY RESPONSE



DIMENSIONS mm (in.)



(1) Program power is defined as 3 dB greater than AES Power. (2) Tested for two hours using a continuous, band-limited pink noise signal as per AES 2-1984 Rev. 2003. Loudspeaker tested in free air. (3) From T/S parameters, measured with Klippel DA LPM module. (4) The Xmax is calculated as: (Hvc - Hg)/2+ Hg/4. Hvc is the voice coil height and Hg the gap height. (5) The Xmeth is calculated as: (Hvc - Hg)/2+(Hg-2). Hvc is the voice coil height and Hg the gap height. (6) Thiele-Small parameters are measured after preconditioning: a) at 20°C- 22°C, 50% humidity for 2 hours; b) by Klippel LSI measurement.

All specifications subject to change without notice_B.a



WSN102.50

Lavoce

10" WOOFER

NEODYMIUM MAGNET STEEL BASKET DRIVER



- 2.5 INCH CCAW VOICE COIL - 96 dB/SPL SENSITIVITY

- 600 WATT PROGRAM POWER HANDLING
- FEM OPTIMIZED MOTOR AND SUSPENSIONS
- OPTIMIZED COOLING SYSTEM
- RESONANCE FREE AND HEAVY DUTY BASKET DESIGN

GENERAL SPECIFICATIONS

Nominal diameter	mm (in.)	250 (10)	
	. ,	. ,	
Nominal impedance	Ω	8	
Minimum impedance	Ω	6	
Program power (1)	W	600	
AES Power rating (2)	W	300	
Sensitivity (3)	dB	96	
Frequency range	Hz	75 ÷ 3000	
Voice coil diameter	mm (in.)	65 (2.5)	
Chassis material	Steel		
Magnet material	Neodymium		
Magnet dimensions	mm	63 x 10	
OD x h	(in.)	(2.48 x 0.39)	
Coil material	CCAW		
Former material	Glass Fiber		
Cone material	Water Proof Treated Paper		
Surround material	Polycotton		
Xmax (4)	mm (in.)	3.1 (0.12)	
Xmech (5)	mm (in.)	10.9 (0.43)	
Gap height	mm (in.)	13 (0.51)	
Voice coil winding height	mm (in.)	12.7 (0.5)	
Driver displacement volume	(ft³)	1.1 (0.04)	

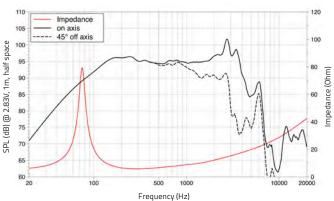
SMALL SIGNAL PARAMETERS

DC resistance	Re	Ohm	4,8
Resonance frequency	Fs	Hz	75
Moving mass	Mms	g (oz)	36 (1.27)
Compliance	Cms	mm/N	0,12
Force factor	BxL	N/A	14,0
Mechanical Q-factor	Qms		4,8
Electrical Q-factor	Qes		0,4
Total Q-factor	Qts		0,4
Equivalent air volume	Vas	l (ft³)	22,0
Voice coil Inductance	Le	mH	0,6
Diaphragm area	Sd	cm ² (in. ²)	356 (55.18)
Reference efficiency	Eta O	%	2,19

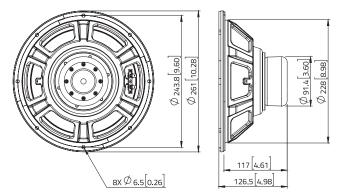
SHIPPING INFORMATION

Net weight	kg (lb.)	2,8 (6.2)
Multipack size (1)	mm	300 x 300 x 158
WxDxH	(in.)	(11.8 x 11.8 x 6.2)
Multipack weight	kg (lb.)	3,8 (8.4)

FREQUENCY RESPONSE



DIMENSIONS mm (in.)



Program power is defined as 3 dB greater than AES Power. (2) Tested for two hours using a continuous, band-limited pink noise signal as per AES 2-1984 Rev. 2003. Loudspeaker tested in free air. (3) From T/S parameters, measured with Klippel DA LPM module. (4) The Xmax is calculated as: (Hvc - Hg)/2+ Hg/4. Hvc is the voice coil height and Hg the gap height. (5) The Xmech is calculated as: (Hvc - Hg)/2+ (Hg-2). Hvc is the voice coil height and Hg the gap height. (6) Thiele-Small parameters are measured after preconditioning: a) at 20°C- 22°C, 50% humidity for 2 hours; b) by Klippel LSI measurement.

All specifications subject to change without notice_B.a



Lavoce Italiana

WAN102.50

Lavoce

10" WOOFER

NEODYMIUM MAGNET ALUMINIUM BASKET DRIVER



- 2.5 INCH CCAW VOICE COIL
- 97 dB/SPL SENSITIVITY
- 600 WATT PROGRAM POWER HANDLING
- FEM OPTIMIZED MOTOR AND SUSPENSIONS
- OPTIMIZED COOLING SYSTEM
- RESONANCE FREE AND HEAVY DUTY BASKET DESIGN

GENERAL SPECIFICATIONS

Nominal diameter	mm (in.)	250 (10)	
Nominal impedance	Ω	8	
Minimum impedance	Ω	6,8	
Program power (1)	W	600	
AES Power rating (2)	W	300	
Sensitivity (3)	dB	97	
Frequency range	Hz	80 ÷ 4000	
Voice coil diameter	mm (in.)	65 (2.5)	
Chassis material	Aluminium		
Magnet material	Neodymium		
Magnet dimensions	mm	64 x 8	
OD x h	(in.)	(2.52 x 0.31)	
Coil material	CCAW		
Former material	Glass Fiber		
Cone material	Water Proof Treated Paper		
Surround material	Polycottor	1	
Xmax (4)	mm (in.)	5,1 (0.2)	
Xmech (5)	mm (in.)	9,1 (0.36)	
Gap height	mm (in.)	8 (0.31)	
Voice coil winding height	mm (in.)	14,2 (0.56)	
Driver displacement volume	(ft³)	1,2 (0.04)	

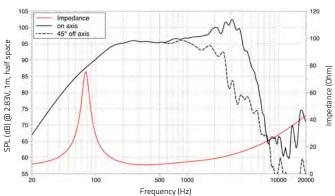
SMALL SIGNAL PARAMETERS

DC resistance	Re	Ohm	5.6
Resonance frequency	Fs	Hz	77
Moving mass	Mms	g (oz)	32,6 (1.15)
Compliance	Cms	mm/N	0,13
Force factor	BxL	N/A	15,3
Mechanical Q-factor	Qms		4,7
Electrical Q-factor	Qes		0,38
Total Q-factor	Qts		0,35
Equivalent air volume	Vas	l (ft³)	21,5 (0.76)
Voice coil Inductance	Le	mH	0,50
Diaphragm area	Sd	cm ² (in. ²)	343 (53.17)
Reference efficiency	Eta O	%	2,5

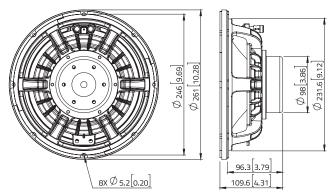
SHIPPING INFORMATION

Net weight	kg (lb.)	2,8 (6.2)
Multipack size (1)	mm	300 x 300 x 148
WxDxH	(in.)	(11.8 x 11.8 x 5.8)
Multipack weight	kg (lb.)	3,7 (8.1)

FREQUENCY RESPONSE



DIMENSIONS mm (in.)



(1) Program power is defined as 3 dB greater than AES Power. (2) Tested for two hours using a continuous, band-limited pink noise signal as per AES 2-1984 Rev. 2003. Loudspeaker tested in free air. (3) From T/S parameters, measured with Klippel DA LPM module. (4) The Xmax is calculated as: (Hvc - Hg)/2+ Hg/4. Hvc is the voice coil height and Hg the gap height. (5) The Xmeth is calculated as: (Hvc - Hg)/2+(Hg-2). Hvc is the voice coil height and Hg the gap height. (6) Thiele-Small parameters are measured after preconditioning: a) at 20°C- 22°C, 50% humidity for 2 hours; b) by Klippel LSI measurement.

All specifications subject to change without notice_B.a



WAN102.50LD

Lavoce

10" WOOFER NEODYMIUM MAGNET ALUMINIUM BASKET DRIVER



- 2.5 INCH COPPER VOICE COIL
- 92 dB/SPL SENSITIVITY
- 600 WATT PROGRAM POWER HANDLING
- ULTRA LOW DISTORTION DESIGN
- OPTIMIZED COOLING SYSTEM
- ALUMINIUM DEMODULATING RING
- FEM OPTIMIZED MOTOR AND SUSPENSIONS
- RESONANCE FREE AND HEAVY DUTY BASKET DESIGN

GENERAL SPECIFICATIONS

Nominal diameter	mm (in.)	250 (10)	
	. ,	, ,	
Nominal impedance	Ω	8	
Minimum impedance	Ω	8,1	
Program power (1)	W	600	
AES Power rating (2)	W	300	
Sensitivity (3)	dB	92	
Frequency range	Hz	55 ÷ 4000	
Voice coil diameter	mm (in.)	65 (2.5)	
Chassis material	Aluminium		
Magnet material	Neodymium		
Magnet dimensions	mm	120 x 78 x 10	
OD x ID x h	(in.)	(4.72 x 3.07 x 0.39)	
Coil material	Copper		
Former material	Glass Fiber		
Cone material	Water Proof Treated Paper		
Surround material	Polycottor	1	
Xmax (4)	mm (in.)	9,25 (0,36)	
Xmech (5)	mm (in.)	15,5 (0,61)	
Gap height	mm (in.)	11 (0,43)	
Voice coil winding height	mm (in.)	24 (0,94)	
Driver displacement volume	(ft³)	1,2 (0.04)	

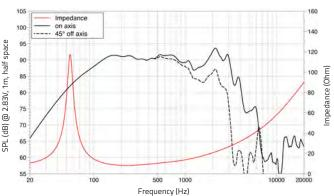
SMALL SIGNAL PARAMETERS

DC resistance	Re	Ohm	7.1
Resonance frequency	Fs	Hz	54
Moving mass	Mms	g (oz)	66 (2.33)
Compliance	Cms	mm/N	0,13
Force factor	BxL	N/A	19,4
Mechanical Q-factor	Qms		6,4
Electrical Q-factor	Qes		0,42
Total Q-factor	Qts		0,39
Equivalent air volume	Vas	l (ft³)	22 (0.78)
Voice coil Inductance	Le	mH	1,3
Diaphragm area	Sd	cm ² (in. ²)	343 (53.17)
Reference efficiency	Eta O	%	0,7

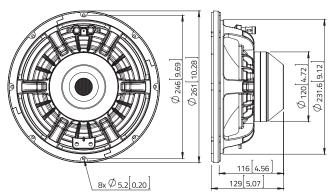
SHIPPING INFORMATION

Net weight	kg (lb.)	3,9 (8.8)
Multipack size (1)	mm	293 x 293 x 163
WxDxH	(in.)	(11.5 x 11.5 x 6.4)
Multipack weight	kg (lb.)	4,7 (10.4)

FREQUENCY RESPONSE



DIMENSIONS mm (in.)



(1) Program power is defined as 3 dB greater than AES Power. (2) Tested for two hours using a continuous, band-limited pink noise signal as per AES 2-1984 Rev. 2003. Loudspeaker tested in free air. (3) From T/S parameters, measured with Klippel DA LPM module. (4) The Xmax is calculated as: (Hvc - Hg)/2+ Hg/4. Hvc is the voice coil height and Hg the gap height. (5) The Xmeth is calculated as: (Hvc - Hg)/2+(Hg-2). Hvc is the voice coil height and Hg the gap height. (6) Thiele-Small parameters are measured after preconditioning: a) at 20°C- 22°C, 50% humidity for 2 hours; b) by Klippel LSI measurement.

All specifications subject to change without notice_B.a



Lavoce Italiana

WAN103.00

Lavoce

10" WOOFER

NEODYMIUM MAGNET ALUMINIUM BASKET DRIVER



- 3 INCH COPPER VOICE COIL
- 93 dB/SPL SENSITIVITY
- 900 WATT PROGRAM POWER HANDLING
- 29,6 mm (1.2 INCH) PEAK TO PEAK MAXIMUM EXCURSION
- FEM OPTIMIZED MOTOR AND SUSPENSIONS
- OPTIMIZED COOLING SYSTEM
- RESONANCE FREE AND HEAVY DUTY BASKET DESIGN

GENERAL SPECIFICATIONS

	(;)	250 (10)	
Nominal diameter	mm (in.)	250 (10)	
Nominal impedance	Ω	8	
Minimum impedance	Ω	8,2	
Program power (1)	W	900	
AES Power rating (2)	W	450	
Sensitivity (3)	dB	93	
Frequency range	Hz	50 ÷ 1500	
Voice coil diameter	mm (in.)	75 (3)	
Chassis material	Aluminium		
Magnet material	Neodymium		
Magnet dimensions	mm	75 x 20 x 10	
OD x ID x h	(in.)	(3 x 0.8 x 0.4)	
Coil material	Copper		
Former material	Polyimide		
Cone material	Water Proof Treated Paper		
Surround material	Polycottor	1	
Xmax (4)	mm (in.)	9,6 (0.38)	
Xmech (5)	mm (in.)	14,8 (0.58)	
Gap height	mm (in.)	9,5 (0.37)	
Voice coil winding height	mm (in.)	24 (0.94)	
Driver displacement volume	(ft³)	1,6 (0.06)	

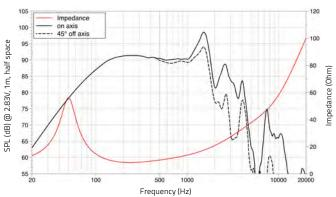
SMALL SIGNAL PARAMETERS

DC resistance	Re	Ohm	7,1
Resonance frequency	Fs	Hz	48
Moving mass	Mms	g (oz)	68,6 (2.42)
Compliance	Cms	mm/N	0,16
Force factor	BxL	N/A	19,7
Mechanical Q-factor	Qms		4,5
Electrical Q-factor	Qes		0,37
Total Q-factor	Qts		0,35
Equivalent air volume	Vas	(ft³)	26 (0.92)
Voice coil Inductance	Le	mH	1,4
Diaphragm area	Sd	cm² (in.²)	340 (52.7)
Reference efficiency	Eta O	%	0,7

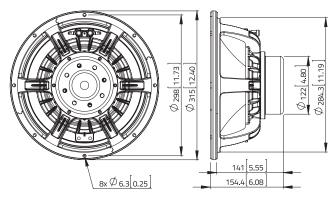
SHIPPING INFORMATION

Net weight	kg (lb.)	3,8 (8.3)
Multipack size (1)	mm	300 x 300 x 153
WxDxH	(in.)	(11.8 x 11.8 x 6)
Multipack weight	kg (lb.)	4,7 (10.4)

FREQUENCY RESPONSE



DIMENSIONS mm (in.)



(1) Program power is defined as 3 dB greater than AES Power. (2) Tested for two hours using a continuous, band-limited pink noise signal as per AES 2-1984 Rev. 2003. Loudspeaker tested in free air. (3) From T/S parameters, measured with Klippel DA LPM module. (4) The Xmax is calculated as: (Hvc - Hg)/2+ Hg/4. Hvc is the voice coil height and Hg the gap height. (5) The Xmeth is calculated as: (Hvc - Hg)/2+(Hg-2). Hvc is the voice coil height and Hg the gap height. (6) Thiele-Small parameters are measured after preconditioning: a) at 20°C- 22°C, 50% humidity for 2 hours; b) by Klippel LSI measurement.

All specifications subject to change without notice_B.a



WAN103.01

Lavoce

10" WOOFER

NEODYMIUM MAGNET ALUMINIUM BASKET DRIVER



- 3 INCH CCAW VOICE COIL
- 98 dB/SPL SENSITIVITY
- 900 WATT PROGRAM POWER HANDLING
- FEM OPTIMIZED MOTOR AND SUSPENSIONS
- OPTIMIZED COOLING SYSTEM
- RESONANCE FREE AND HEAVY DUTY BASKET DESIGN

GENERAL SPECIFICATIONS

Nominal diameter	mm (in.)	250 (10)	
Nominal impedance	Ω	8	
Minimum impedance	Ω	6,3	
Program power (1)	W	900	
AES Power rating (2)	W	450	
Sensitivity (3)	dB	98	
Frequency range	Hz	70 ÷ 3500	
Voice coil diameter	mm (in.)	75 (3)	
Chassis material	Aluminium		
Magnet material	Neodymium		
Magnet dimensions	mm	120 x 80 x 10	
OD x ID x h	(in.)	(4.72 x 3.15 x 0.39)	
Coil material	CCAW		
Former material	Kapton		
Cone material	Water Proof Treated Paper		
Surround material	Polycotton		
Xmax (4)	mm (in.)	5 (0.2)	
Xmech (5)	mm (in.)	10,1 (0.4)	
Gap height	mm (in.)	9,5 (0.37)	
Voice coil winding height	mm (in.)	14,7 (0.58)	
Driver displacement volume	(ft³)	1,6 (0.06)	

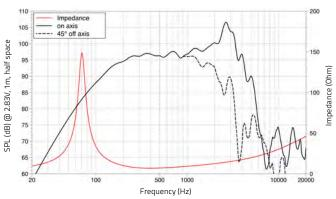
SMALL SIGNAL PARAMETERS

DC resistance	Re	Ohm	5,5
Resonance frequency	Fs	Hz	70
Moving mass	Mms	g (oz)	40 (1.41)
Compliance	Cms	mm/N	0,12
Force factor	BxL	N/A	20,6
Mechanical Q-factor	Qms		6
Electrical Q-factor	Qes		0,23
Total Q-factor	Qts		0,22
Equivalent air volume	Vas	l (ft³)	22 (0.78)
Voice coil Inductance	Le	mH	0,7
Diaphragm area	Sd	cm ² (in. ²)	350 (54.3)
Reference efficiency	Eta O	%	3,2

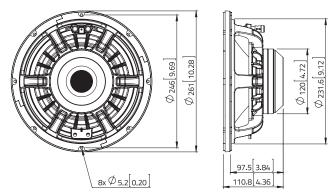
SHIPPING INFORMATION

Net weight	kg (lb.)	3,1 (6.8)
Multipack size (1)	mm	293 x 293 x 145
WxDxH	(in.)	(11.5 x 11.5 x 5.7)
Multipack weight	kg (lb.)	3,8 (8.4)

FREQUENCY RESPONSE



DIMENSIONS mm (in.)



(1) Program power is defined as 3 dB greater than AES Power. (2) Tested for two hours using a continuous, band-limited pink noise signal as per AES 2-1984 Rev. 2003. Loudspeaker tested in free air. (3) From T/S parameters, measured with Klippel DA LPM module. (4) The Xmax is calculated as: (Hvc - Hg)/2+ Hg/4. Hvc is the voice coil height and Hg the gap height. (5) The Xmech is calculated as: (Hvc - Hg)/2 +(Hg-2). Hvc is the voice coil height and Hg the gap height. (6) Thiele-Small parameters are measured after preconditioning: a) at 20°C- 22°C, 50% humidity for 2 hours; b) by Klippel LSI measurement.

All specifications subject to change without notice_B.a



Lavoce Italiana

WSN122.50

Lavoce

12" WOOFER NEODYMIUM MAGNET STEEL BASKET DRIVER



- 2.5 INCH COPPER VOICE COIL
- 98 dB/SPL SENSITIVITY
- 500 WATT PROGRAM POWER HANDLING
- FEM OPTIMIZED MOTOR AND SUSPENSIONS
- OPTIMIZED COOLING SYSTEM
- RESONANCE FREE AND HEAVY DUTY BASKET DESIGN

GENERAL SPECIFICATIONS

Nominal diameter	mm (in.)	300 (12)	
Nominal impedance	Ω	8	
Minimum impedance	Ω	6,4	
Program power (1)	W	500	
AES Power rating (2)	W	250	
Sensitivity (3)	dB	98	
Frequency range	Hz	50 ÷ 3000	
Voice coil diameter	mm (in.)	65 (2,5)	
Chassis material	Steel		
Magnet material	Neodymiu	m	
Magnet dimensions	mm	64 x 8	
OD x h	(in.)	(2.5 x 0.3)	
Coil material	Copper		
Former material	Glass Fiber		
Cone material	Water Proof Treated Paper		
Surround material	Polycotton		
Xmax (4)	mm (in.)	4,7 (0.18)	
Xmech (5)	mm (in.)	8,8 (0.35)	
Gap height	mm (in.)	8,2 (0.32)	
Voice coil winding height	mm (in.)	13,4 (0.53)	
Driver displacement volume	(ft³)	1,6 (0.06)	

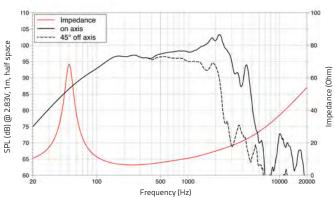
SMALL SIGNAL PARAMETERS

DC resistance	Re	Ohm	5,7
Resonance frequency	Fs	Hz	50
Moving mass	Mms	g (oz)	52,3 (1.84)
Compliance	Cms	mm/N	0,17
Force factor	BxL	N/A	15,8
Mechanical Q-factor	Qms		4,3
Electrical Q-factor	Qes		0,39
Total Q-factor	Qts		0,36
Equivalent air volume	Vas	l (ft³)	70 (2.47)
Voice coil Inductance	Le	mH	0,80
Diaphragm area	Sd	cm ² (in. ²)	531 (82.31)
Reference efficiency	Eta O	%	2,50

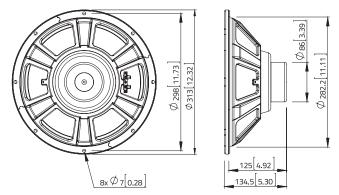
SHIPPING INFORMATION

Net weight	kg (lb.)	2,1 (4.6)
Multipack size (1)	mm	364 x 364 x 186
WxDxH	(in.)	(14.3 x 14.3 x 7.3)
Multipack weight	kg (lb.)	3,4 (7.6)

FREQUENCY RESPONSE



DIMENSIONS mm (in.)



Program power is defined as 3 dB greater than AES Power. (2) Tested for two hours using a continuous, band-limited pink noise signal as per AES 2-1984 Rev. 2003. Loudspeaker tested in free air. (3) From T/S parameters, measured with Klippel DA LPM module. (4) The Xmax is calculated as: (Hvc - Hg)/2+ Hg/4. Hvc is the voice coil height and Hg the gap height. (5) The Xmech is calculated as: (Hvc - Hg)/2+ (Hg-2). Hvc is the voice coil height and Hg the gap height. (6) Thiele-Small parameters are measured after preconditioning: a) at 20°C- 22°C, 50% humidity for 2 hours; b) by Klippel LSI measurement.

All specifications subject to change without notice_B.a



WAN123.00

Lavoce

12" WOOFER

NEODYMIUM MAGNET ALUMINIUM BASKET DRIVER



- 3 INCH CCAW VOICE COIL

- 99 dB/SPL SENSITIVITY
- 1000 WATT PROGRAM POWER HANDLING
- FEM OPTIMIZED MOTOR AND SUSPENSIONS
- OPTIMIZED COOLING SYSTEM
- RESONANCE FREE AND HEAVY DUTY BASKET DESIGN

GENERAL SPECIFICATIONS

Nominal diameter	mm (in.)	300 (12)	
Nominal impedance	Ω	8	
Minimum impedance	Ω	5,7	
Program power (1)	W	1000	
AES Power rating (2)	W	500	
Sensitivity (3)	dB	99	
Frequency range	Hz	50 ÷ 3000	
Voice coil diameter	mm (in.)	75 (3)	
Chassis material	Aluminium		
Magnet material	Neodymium		
Magnet dimensions	mm	75 x 10	
OD x h	(in.)	(2.95 x 0.4)	
Coil material	CCAW		
Former material	Glass Fiber		
Cone material	Water Proof Treated Paper		
Surround material	Polycotton		
Xmax (4)	mm (in.)	7 (0.28)	
Xmech (5)	mm (in.)	12,5 (0.49)	
Gap height	mm (in.)	10 (0.39)	
Voice coil winding height	mm (in.)	19 (0.75)	
Driver displacement volume	(ft³)	2,4 (0.08)	

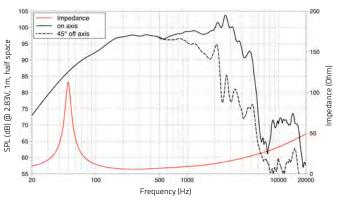
SMALL SIGNAL PARAMETERS

DC resistance	Re	Ohm	4,8
Resonance frequency	Fs	Hz	48
Moving mass	Mms	g (oz)	61 (2.15)
Compliance	Cms	mm/N	0,17
Force factor	BxL	N/A	17,8
Mechanical Q-factor	Qms		6,2
Electrical Q-factor	Qes		0,28
Total Q-factor	Qts		0,26
Equivalent air volume	Vas	l (ft³)	73 (2.58)
Voice coil Inductance	Le	mH	0,7
Diaphragm area	Sd	cm ² (in. ²)	531 (82.31)
Reference efficiency	Eta O	%	2,8

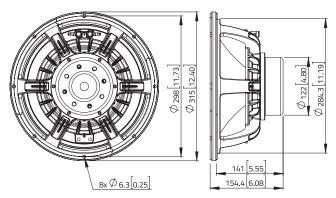
SHIPPING INFORMATION

Net weight	kg (lb.)	5,2 (11.4)
Multipack size (1)	mm	356 x 356 x 192
WxDxH	(in.)	(14 x 14 x 7.6)
Multipack weight	kg (lb.)	6,8 (15)

FREQUENCY RESPONSE



DIMENSIONS mm (in.)



(1) Program power is defined as 3 dB greater than AES Power. (2) Tested for two hours using a continuous, band-limited pink noise signal as per AES 2-1984 Rev. 2003. Loudspeaker tested in free air. (3) From T/S parameters, measured with Klippel DA LPM module. (4) The Xmax is calculated as: (Hvc - Hg)/2 + Hg/4. Hvc is the voice coil height and Hg the gap height. (5) The Xmech is calculated as: (Hvc - Hg)/2 + (Hg-2). Hvc is the voice coil height and Hg the gap height. (6) Thiele-Small parameters are measured after preconditioning: a) at 20°C- 22°C, 50% humidity for 2 hours; b) by Klippel LSI measurement.

All specifications subject to change without notice_B.a



Lavoce Italiana

sales@lavocespeakers.com sales.cn@lavocespeakers.com

WAN124.01

Lavoce



- 4 INCH COPPER VOICE COIL
- 96 dB/SPL SENSITIVITY

12" WOOFER NEODYMIUM MAGNET ALUMINIUM BASKET DRIVER

- 2000 WATT PROGRAM POWER HANDLING
- FEM OPTIMIZED MOTOR AND SUSPENSIONS
- OPTIMIZED COOLING SYSTEM
- ALUMINIUM DEMODULATING RING
- DOUBLE SILICON SPIDER
- RESONANCE FREE AND HEAVY DUTY BASKET DESIGN
- TRIPLE ROLL SURROUND

GENERAL SPECIFICATIONS

Neminal diameter	mana (im)	200 (12)	
Nominal diameter	mm (in.)	300 (12)	
Nominal impedance	Ω	8	
Minimum impedance	Ω	6,3	
Program power (1)	W	2000	
AES Power rating (2)	W	1000	
Sensitivity (3)	dB	96	
Frequency range	Hz	40 ÷ 2000	
Voice coil diameter	mm (in.)	100 (4)	
Chassis material	Aluminium		
Magnet material	Neodymium		
Magnet dimensions	mm	97 x 31 x 9	
OD x ID x h	(in.)	(3.82 x 1.22 x 0.35)	
Coil material	Copper		
Former material	Glass Fiber		
Cone material	Water Proof Treated Paper		
Surround material	Polycottor	1	
Xmax (4)	mm (in.)	8,5 (0.33)	
Xmech (5)	mm (in.)	17 (0.67)	
Gap height	mm (in.)	14 (0.55)	
Voice coil winding height	mm (in.)	24 (0.94)	
Driver displacement volume	(ft³)	2,5 (0.09)	

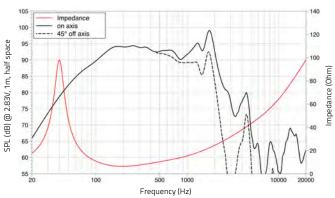
SMALL SIGNAL PARAMETERS

DC resistance	Re	Ohm	5
Resonance frequency	Fs	Hz	40
Moving mass	Mms	g (oz)	122 (4.3)
Compliance	Cms	mm/N	0,12
Force factor	BxL	N/A	26,8
Mechanical Q-factor	Qms		4
Electrical Q-factor	Qes		0,22
Total Q-factor	Qts		0,21
Equivalent air volume	Vas	l (ft³)	51 (1.8)
Voice coil Inductance	Le	mH	1,7
Diaphragm area	Sd	cm ² (in. ²)	540 (83.7)
Reference efficiency	Eta O	%	1,5

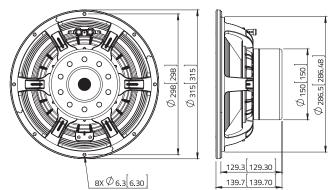
SHIPPING INFORMATION

Net weight	kg (lb.)	7,5 (16,5)
Multipack size (1)	mm	356 x 356 x 192
WxDxH	(in.)	(14 x 14 x 7.6)
Multipack weight	kg (lb.)	8,8 (19.4)

FREQUENCY RESPONSE



DIMENSIONS mm (in.)



(1) Program power is defined as 3 dB greater than AES Power. (2) Tested for two hours using a continuous, band-limited pink noise signal as per AES 2-1984 Rev. 2003. Loudspeaker tested in free air. (3) From T/S parameters, measured with Klippel DA LPM module. (4) The Xmax is calculated as: (Hvc - Hg)/2+ Hg/4. Hvc is the voice coil height and Hg the gap height. (5) The Xmeth is calculated as: (Hvc - Hg)/2+(Hg-2). Hvc is the voice coil height and Hg the gap height. (6) Thiele-Small parameters are measured after preconditioning: a) at 20°C- 22°C, 50% humidity for 2 hours; b) by Klippel LSI measurement.

All specifications subject to change without notice_B.a



Lavoce Italiana

WSN152.50

Lavoce

15" WOOFER

NEODYMIUM MAGNET STEEL BASKET DRIVER



- 2.5 INCH COPPER VOICE COIL - 97,5 dB/SPL SENSITIVITY
- 500 WATT PROGRAM POWER HANDLING
- FEM OPTIMIZED MOTOR AND SUSPENSIONS
- RESONANCE FREE AND HEAVY DUTY BASKET DESIGN
- TRIPLE ROLL SURROUND

GENERAL SPECIFICATIONS

Nominal diameter	mm (in.)	380 (15)	
Nominal impedance	Ω	8	
Minimum impedance	Ω	6	
Program power (1)	W	500	
AES Power rating (2)	W	250	
Sensitivity (3)	dB	97,5	
Frequency range	Hz	45 ÷ 3000	
Voice coil diameter	mm (in.)	65 (2.5)	
Chassis material	Steel		
Magnet material	Neodymiu	m	
Magnet dimensions	mm	64 x 8	
OD x h	(in.)	(2.5 x 0.3)	
Coil material	Copper		
Former material	Glass Fiber		
Cone material	Water Pro	of Treated Paper	
Surround material	Polycotton		
Xmax (4)	mm (in.)	4,7 (0.18)	
Xmech (5)	mm (in.)	8,8 (0.34)	
Gap height	mm (in.)	8,2 (0.32)	
Voice coil winding height	mm (in.)	13,4 (0.53)	
Driver displacement volume	(ft³)	3,3 (0.11)	

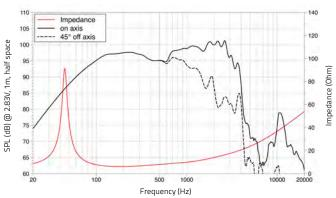
SMALL SIGNAL PARAMETERS

DC resistance	Re	Ohm	5,6
Resonance frequency	Fs	Hz	43
Moving mass	Mms	g (oz)	90,4 (3.19)
Compliance	Cms	mm/N	0,15
Force factor	BxL	N/A	16,2
Mechanical Q-factor	Qms		10,2
Electrical Q-factor	Qes		0,51
Total Q-factor	Qts		0,49
Equivalent air volume	Vas	(ft³)	160 (5.65)
Voice coil Inductance	Le	mH	0,77
Diaphragm area	Sd	cm² (in.²)	855 (132.53)
Reference efficiency	Eta O	%	2,3

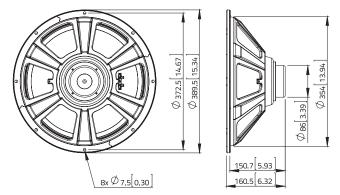
SHIPPING INFORMATION

Net weight	kg (lb.)	2,6 (5,6)
Multipack size (1)	mm	438 x 438 x 204
WxDxH	(in.)	(17.2 x 17.2 x 8)
Multipack weight	kg (lb.)	4,7 (10.4)

FREQUENCY RESPONSE



DIMENSIONS mm (in.)



(1) Program power is defined as 3 dB greater than AES Power. (2) Tested for two hours using a continuous, band-limited pink noise signal as per AES 2-1984 Rev. 2003. Loudspeaker tested in free air. (3) From T/S parameters, measured with Klippel DA LPM module. (4) The Xmax is calculated as: (Hvc - Hg)/2+ Hg/4. Hvc is the voice coil height and Hg the gap height. (5) The Xmeth is calculated as: (Hvc - Hg)/2+(Hg-2). Hvc is the voice coil height and Hg the gap height. (6) Thiele-Small parameters are measured after preconditioning: a) at 20°C- 22°C, 50% humidity for 2 hours; b) by Klippel LSI measurement.

All specifications subject to change without notice_B.a



Lavoce Italiana

SSN153.00

15" SUBWOOFER

NEODYMIUM MAGNET STEEL BASKET DRIVER





- 3 INCH COPPER VOICE COIL
- 98 dB/SPL SENSITIVITY
- 800 WATT PROGRAM POWER HANDLING
- FEM OPTIMIZED MOTOR AND SUSPENSIONS
- TRIPLE ROLL SURROUND
- RESONANCE FREE AND HEAVY DUTY BASKET DESIGN

GENERAL SPECIFICATIONS

	(*)	200 (15)	
Nominal diameter	mm (in.)	380 (15)	
Nominal impedance	Ω	8	
Minimum impedance	Ω	5,8	
Program power (1)	W	800	
AES Power rating (2)	W	400	
Sensitivity (3)	dB	98	
Frequency range	Hz	50 ÷ 2000	
Voice coil diameter	mm (in.)	75 (3)	
Chassis material	Steel		
Magnet material	Neodymium		
Magnet dimensions	mm	74 x 9	
OD x h	(in.)	(2.9 x 0.4)	
Coil material	Copper		
Former material	Glass Fiber		
Cone material	Water Pro	of Treated Paper	
Surround material	Polycotton		
Xmax (4)	mm (in.)	6,7 (0.26)	
Xmech (5)	mm (in.)	12,6 (0.49)	
Gap height	mm (in.)	10,5 (0.41)	
Voice coil winding height	mm (in.)	18,6 (0.73)	
Driver displacement volume	(ft³)	4,6 (0.16)	

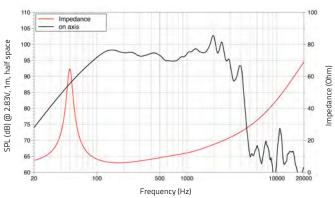
SMALL SIGNAL PARAMETERS

DC resistance	Re	Ohm	5,1
Resonance frequency	Fs	Hz	50
Moving mass	Mms	g (oz)	112 (3.95)
Compliance	Cms	mm/N	0,09
Force factor	BxL	N/A	19,2
Mechanical Q-factor	Qms		8,1
Electrical Q-factor	Qes		0,49
Total Q-factor	Qts		0,47
Equivalent air volume	Vas	l (ft³)	91 (3.21)
Voice coil Inductance	Le	mH	1,00
Diaphragm area	Sd	cm ² (in. ²)	880 (136.4)
Reference efficiency	Eta O	%	2,30

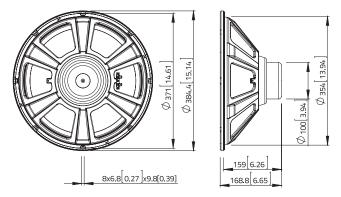
SHIPPING INFORMATION

Net weight	kg (lb.)	3,5 (7.8)
Multipack size (1)	mm	438 x 438 x 212
WxDxH	(in.)	(17.2 x 17.2 x 8.3)
Multipack weight	kg (lb.)	5,7 (12.6)

FREQUENCY RESPONSE



DIMENSIONS mm (in.)



Program power is defined as 3 dB greater than AES Power. (2) Tested for two hours using a continuous, band-limited pink noise signal as per AES 2-1984 Rev. 2003. Loudspeaker tested in free air. (3) From T/S parameters, measured with Klippel DA LPM module. (4) The Xmax is calculated as: (Hvc - Hg)/2+ Hg/4. Hvc is the voice coil height and Hg the gap height. (5) The Xmech is calculated as: (Hvc - Hg)/2+ (Hg-2). Hvc is the voice coil height and Hg the gap height. (6) Thiele-Small parameters are measured after preconditioning: a) at 20°C- 22°C, 50% humidity for 2 hours; b) by Klippel LSI measurement.

All specifications subject to change without notice_B.a



WAN153.00

Lavoce

15" WOOFER

NEODYMIUM MAGNET ALUMINIUM BASKET DRIVER



- 3 INCH CCAW VOICE COIL

- 98.5 dB/SPL SENSITIVITY
- 1000 WATT PROGRAM POWER HANDLING
- FEM OPTIMIZED MOTOR AND SUSPENSIONS
- OPTIMIZED COOLING SYSTEM
- RESONANCE FREE AND HEAVY DUTY BASKET DESIGN

GENERAL SPECIFICATIONS

Nominal diameter	mm (in.)	380 (15)	
	0	8	
Nominal impedance		-	
Minimum impedance	Ω	5,3	
Program power (1)	W	1000	
AES Power rating (2)	W	500	
Sensitivity (3)	dB	98,5	
Frequency range	Hz	45 ÷ 3000	
Voice coil diameter	mm (in.)	75 (3)	
Chassis material	Aluminium		
Magnet material	Neodymiu	m	
Magnet dimensions	mm	75 x 10	
OD x h	(in.)	(2.95 x 0.4)	
Coil material	CCAW		
Former material	Glass Fiber		
Cone material	Water Proof Treated Paper		
Surround material	Polycotton		
Xmax (4)	mm (in.)	7 (0.28)	
Xmech (5)	mm (in.)	12,7 (0.5)	
Gap height	mm (in.)	10,5 (0.41)	
Voice coil winding height	mm (in.)	19 (0.75)	
Driver displacement volume	(ft³)	4,9 (0.17)	

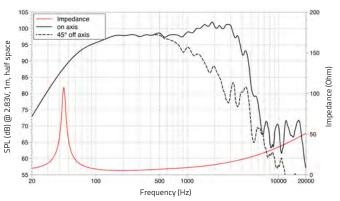
SMALL SIGNAL PARAMETERS

DC resistance	Re	Ohm	4.7
Resonance frequency	Fs	Hz	43
Moving mass	Mms	g (oz)	100 (3.53)
Compliance	Cms	mm/N	0,13
Force factor	BxL	N/A	17,3
Mechanical Q-factor	Qms		9,5
Electrical Q-factor	Qes		0,43
Total Q-factor	Qts		0,41
Equivalent air volume	Vas	l (ft³)	137 (4.84)
Voice coil Inductance	Le	mH	0,75
Diaphragm area	Sd	cm ² (in. ²)	850 (131.7)
Reference efficiency	Eta O	%	2,4

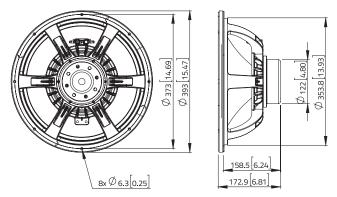
SHIPPING INFORMATION

Net weight	kg (lb.)	5,8 (12.7)
Multipack size (1)	mm	452 x 452 x 204
WxDxH	(in.)	(17.8 x 17.8 x 8)
Multipack weight	kg (lb.)	8 (17.6)

FREQUENCY RESPONSE



DIMENSIONS mm (in.)



(1) Program power is defined as 3 dB greater than AES Power. (2) Tested for two hours using a continuous, band-limited pink noise signal as per AES 2-1984 Rev. 2003. Loudspeaker tested in free air. (3) From T/S parameters, measured with Klippel DA LPM module. (4) The Xmax is calculated as: (Hvc - Hg)/2+ Hg/4. Hvc is the voice coil height and Hg the gap height. (5) The Xmeth is calculated as: (Hvc - Hg)/2+(Hg-2). Hvc is the voice coil height and Hg the gap height. (6) Thiele-Small parameters are measured after preconditioning: a) at 20°C- 22°C, 50% humidity for 2 hours; b) by Klippel LSI measurement.

All specifications subject to change without notice_B.a



Lavoce Italiana

sales@lavocespeakers.com sales.cn@lavocespeakers.com

WAN154.02

Lavoce

15" WOOFER NEODYMIUM MAGNET

ALUMINUM BASKET DRIVER



- 4 INCH CCAW VOICE COIL
- 99 dB/SPL SENSITIVITY
- 1400 WATT PROGRAM POWER HANDLING
- FEM OPTIMIZED MOTOR AND SUSPENSIONS
- OPTIMIZED COOLING SYSTEM
- RESONANCE FREE AND HEAVY DUTY BASKET DESIGN
- TRIPLE ROLL SURROUND

GENERAL SPECIFICATIONS

Nominal diameter	mm (in.)	380 (15)	
Nominal impedance	Ω	8	
Minimum impedance	Ω	7,3	
Program power (1)	W	1400	
AES Power rating (2)	W	700	
Sensitivity (3)	dB	99,0	
Frequency range	Hz	40 ÷ 3000	
Voice coil diameter	mm (in.)	100 (4)	
Chassis material	Aluminium		
Magnet material	Neodymium		
Magnet dimensions	mm	97 x 9	
OD x h	(in.)	(3.82 x 0.35)	
Coil material	CCAW		
Former material	Glass Fiber		
Cone material	Water Proof Treated Paper		
Surround material	Polycotton		
Xmax (4)	mm (in.)	7,95 (0.31)	
Xmech (5)	mm (in.)	14,95 (0.59)	
Gap height	mm (in.)	12 (0.47)	
Voice coil winding height	mm (in.)	21,9 (0.86)	
Driver displacement volume	l (ft³)	4 (0.14)	

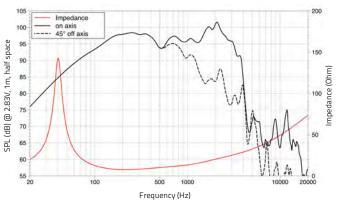
SMALL SIGNAL PARAMETERS

DC resistance	Re	Ohm	5,9
Resonance frequency	Fs	Hz	40
Moving mass	Mms	g (oz)	108 (3.81)
Compliance	Cms	mm/N	0,12
Force factor	BxL	N/A	26,4
Mechanical Q-factor	Qms		5,7
Electrical Q-factor	Qes		0,25
Total Q-factor	Qts		0,24
Equivalent air volume	Vas	(ft³)	155 (5.47)
Voice coil Inductance	Le	mH	1,10
Diaphragm area	Sd	cm² (in.²)	810 (125.6)
Reference efficiency	Eta O	%	4,80

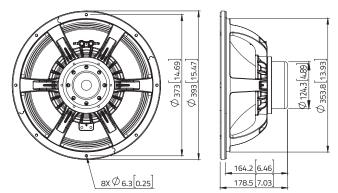
SHIPPING INFORMATION

Net weight	kg (lb.)	6,5 (14.3)
Multipack size (1)	mm	438 x 438 x 230
WxDxH	(in.)	(17.2 x 17.2 x 9)
Multipack weight	kg (lb.)	8,7 (19.3)

FREQUENCY RESPONSE



DIMENSIONS mm (in.)



(1) Program power is defined as 3 dB greater than AES Power. (2) Tested for two hours using a continuous, band-limited pink noise signal as per AES 2-1984 Rev. 2003. Loudspeaker tested in free air. (3) From T/S parameters, measured with Klippel DA LPM module. (4) The Xmax is calculated as: (Hvc - Hg)/2+ Hg/4. Hvc is the voice coil height and Hg the gap height. (5) The Xmeth is calculated as: (Hvc - Hg)/2+(Hg-2). Hvc is the voice coil height and Hg the gap height. (6) Thiele-Small parameters are measured after preconditioning: a) at 20°C- 22°C, 50% humidity for 2 hours; b) by Klippel LSI measurement.

All specifications subject to change without notice_B.a



WAN154.01

Lavoce

15" SUBWOOFER

NEODYMIUM MAGNET ALUMINIUM BASKET DRIVER



- 4 INCH COPPER VOICE COIL
- 98 dB/SPL SENSITIVITY
- 2000 WATT PROGRAM POWER HANDLING
- FEM OPTIMIZED MOTOR AND SUSPENSIONS
- OPTIMIZED COOLING SYSTEM
- DOUBLE SILICON SPIDER
- RESONANCE FREE AND HEAVY DUTY BASKET DESIGN
- ALUMINIUM DEMODULATING RING
- TRIPLE ROLL SURROUND

GENERAL SPECIFICATIONS

	(*)	200 (45)	
Nominal diameter	mm (in.)	380 (15)	
Nominal impedance	Ω	8	
Minimum impedance	Ω	6,4	
Program power (1)	W	2000	
AES Power rating (2)	W	1000	
Sensitivity (3)	dB	98	
Frequency range	Hz	45 ÷ 1000	
Voice coil diameter	mm (in.)	100 (4)	
Chassis material	Aluminium		
Magnet material	Neodymium		
Magnet dimensions	mm	97 x 31 x 9	
OD x ID x h	(in.)	(3.8 x 1.2 x 0.35)	
Coil material	Copper		
Former material	Glass Fiber		
Cone material	Water Proof Treated Paper		
Surround material	Polycotton		
Xmax (4)	mm (in.)	8,8 (0.34)	
Xmech (5)	mm (in.)	17,3 (0.68)	
Gap height	mm (in.)	14 (0.55)	
Voice coil winding height	mm (in.)	24,5 (0.96)	
Driver displacement volume	(ft³)	4,4 (0.16)	

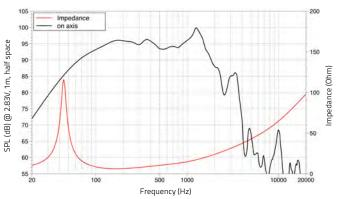
SMALL SIGNAL PARAMETERS

DC resistance	Re	Ohm	5,1
Resonance frequency	Fs	Hz	43
Moving mass	Mms	g (oz)	164 (5.8)
Compliance	Cms	mm/N	0,07
Force factor	BxL	N/A	25,9
Mechanical Q-factor	Qms		8,2
Electrical Q-factor	Qes		0,36
Total Q-factor	Qts		0,35
Equivalent air volume	Vas	l (ft³)	84 (2.97)
Voice coil Inductance	Le	mH	1,70
Diaphragm area	Sd	cm ² (in. ²)	830 (128.65)
Reference efficiency	Eta O	%	2,50

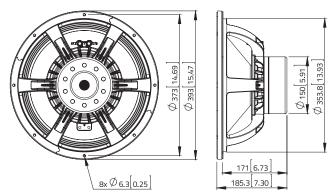
SHIPPING INFORMATION

Net weight	kg (lb.)	8,2 (18)
Multipack size (1)	mm	438 x 438 x 230
WxDxH	(in.)	(17.2 x 17.2 x 9)
Multipack weight	kg (lb.)	10,4 (22.8)

FREQUENCY RESPONSE



DIMENSIONS mm (in.)



(1) Program power is defined as 3 dB greater than AES Power. (2) Tested for two hours using a continuous, band-limited pink noise signal as per AES 2-1984 Rev. 2003. Loudspeaker tested in free air. (3) From T/S parameters, measured with Klippel DA LPM module. (4) The Xmax is calculated as: (Hvc - Hg)/2+ Hg/4. Hvc is the voice coil height and Hg the gap height. (5) The Xmeth is calculated as: (Hvc - Hg)/2+(Hg-2). Hvc is the voice coil height and Hg the gap height. (6) Thiele-Small parameters are measured after preconditioning: a) at 20°C- 22°C, 50% humidity for 2 hours; b) by Klippel LSI measurement.

All specifications subject to change without notice_B.a



Lavoce Italiana

WAN154.00

Lavoce

15" SUBWOOFER NEODYMIUM MAGNET

ALUMINIUM BASKET DRIVER



- 4 INCH COPPER VOICE COIL
- 95,5 dB/SPL SENSITIVITY
- 3000 WATT PROGRAM POWER HANDLING
- FEM OPTIMIZED MOTOR AND SUSPENSIONS
- 45 mm (1.8 INCH) PEAK TO PEAK EXCURSION
- OPTIMIZED COOLING SYSTEM
- DOUBLE SILICON SPIDER
- RESONANCE FREE AND HEAVY DUTY BASKET DESIGN
- ALUMINIUM DEMODULATING RING
- TRIPLE ROLL SURROUND

GENERAL SPECIFICATIONS

Nominal diameter	mm (in.)	380 (15)	
Nominal impedance	0	8	
•		-	
Minimum impedance	Ω	6,4	
Program power (1)	W	3000	
AES Power rating (2)	W	1500	
Sensitivity (3)	dB	95,5	
Frequency range	Hz	40 ÷ 1000	
Voice coil diameter	mm (in.)	100 (4)	
Chassis material	Aluminium		
Magnet material	Neodymiu	m	
Magnet dimensions	mm	97 x 31 x 14	
OD x ID x h	(in.)	(3.8 x 1.2 x 0.6)	
Coil material	Copper		
Former material	Glass Fiber		
Cone material	Water Proof Treated Paper		
Surround material	Polycotton		
Xmax (4)	mm (in.)	12,5 (0.49)	
Xmech (5)	mm (in.)	22,5 (0.89)	
Gap height	mm (in.)	16 (0.63)	
Voice coil winding height	mm (in.)	33 (1.3)	
Driver displacement volume	(ft³)	4,5 (0.16)	

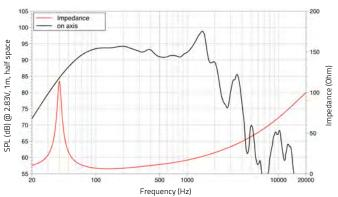
SMALL SIGNAL PARAMETERS

DC resistance	Re	Ohm	5,3
Resonance frequency	Fs	Hz	40
Moving mass	Mms	g (oz)	200 (7.05)
Compliance	Cms	mm/N	0,10
Force factor	BxL	N/A	25,0
Mechanical Q-factor	Qms		8,5
Electrical Q-factor	Qes		0,42
Total Q-factor	Qts		0,40
Equivalent air volume	Vas	l (ft³)	105 (3.71)
Voice coil Inductance	Le	mH	1,80
Diaphragm area	Sd	cm ² (in. ²)	830 (128.65)
Reference efficiency	Eta O	%	1,40

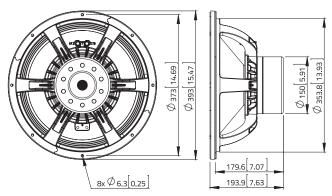
SHIPPING INFORMATION

Net weight	kg (lb.)	9,2 (20.2)
Multipack size (1)	mm	438 x 438 x 230
WxDxH	(in.)	(17.2 x 17.2 x 9)
Multipack weight	kg (lb.)	11,5 (25.3)

FREQUENCY RESPONSE



DIMENSIONS mm (in.)



(1) Program power is defined as 3 dB greater than AES Power. (2) Tested for two hours using a continuous, band-limited pink noise signal as per AES 2-1984 Rev. 2003. Loudspeaker tested in free air. (3) From T/S parameters, measured with Klippel DA LPM module. (4) The Xmax is calculated as: (Hvc - Hg)/2+ Hg/4. Hvc is the voice coil height and Hg the gap height. (5) The Xmeth is calculated as: (Hvc - Hg)/2+(Hg-2). Hvc is the voice coil height and Hg the gap height. (6) Thiele-Small parameters are measured after preconditioning: a) at 20°C- 22°C, 50% humidity for 2 hours; b) by Klippel LSI measurement.

All specifications subject to change without notice_B.a



Lavoce Italiana

29

SAN184.02

18" SUBWOOFER

NEODYMIUM MAGNET ALUMINIUM BASKET DRIVER



- 4 INCH COPPER VOICE COIL

- 96,5 dB/SPL SENSITIVITY
- 2400 WATT PROGRAM POWER HANDLING
- FEM OPTIMIZED MOTOR AND SUSPENSIONS
- OPTIMIZED COOLING SYSTEM
- ALUMINIUM DEMODULATING RING
- DOUBLE SILICON SPIDER
- RESONANCE FREE AND HEAVY DUTY BASKET DESIGN
- TRIPLE ROLL SURROUND

GENERAL SPECIFICATIONS

	(*)	(60 (10)	
Nominal diameter	mm (in.)	460 (18)	
Nominal impedance	Ω	8	
Minimum impedance	Ω	6	
Program power (1)	W	2400	
AES Power rating (2)	W	1200	
Sensitivity (3)	dB	96,5	
Frequency range	Hz	40 ÷ 1000	
Voice coil diameter	mm (in.)	100 (4)	
Chassis material	Aluminium		
Magnet material	Neodymiu	m	
Magnet dimensions	mm	94 x 20 x 8	
OD x ID x h	(in.)	(3.7 x 0.8 x (0.3)	
Coil material	Copper		
Former material	Glass Fiber		
Cone material	Water Proof Treated Paper		
Surround material	Polycotton		
Xmax (4)	mm (in.)	9,5 (0.37)	
Xmech (5)	mm (in.)	15,8 (0.62)	
Gap height	mm (in.)	11 (0.43)	
Voice coil winding height	mm (in.)	24,5 (0.96)	
Driver displacement volume	l (ft³)	7,8 (0.28)	

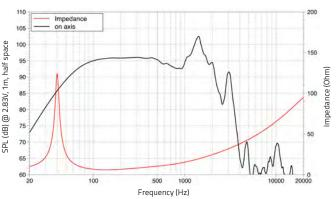
SMALL SIGNAL PARAMETERS

DC resistance	Re	Ohm	5,2
Resonance frequency	Fs	Hz	38
Moving mass	Mms	g (oz)	255 (8.99)
Compliance	Cms	mm/N	0,07
Force factor	BxL	N/A	27,3
Mechanical Q-factor	Qms		11,9
Electrical Q-factor	Qes		0,42
Total Q-factor	Qts		0,40
Equivalent air volume	Vas	l (ft³)	150 (5.3)
Voice coil Inductance	Le	mH	1,9
Diaphragm area	Sd	cm ² (in. ²)	1225 (189.9)
Reference efficiency	Eta O	%	1,8

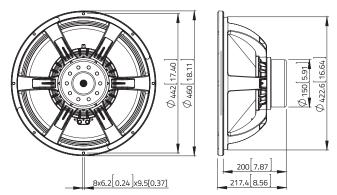
SHIPPING INFORMATION

Net weight	kg (lb.)	9 (19.8)
Multipack size (1)	mm	558 x 558 x 260
WxDxH	(in.)	(22 x 22 x 10.2)
Multipack weight	kg (lb.)	12,9 (28.3)

FREQUENCY RESPONSE



DIMENSIONS mm (in.)



(1) Program power is defined as 3 dB greater than AES Power. (2) Tested for two hours using a continuous, band-limited pink noise signal as per AES 2-1984 Rev. 2003. Loudspeaker tested in free air. (3) From T/S parameters, measured with Klippel DA LPM module. (4) The Xmax is calculated as: (Hvc - Hg)/2+ Hg/4. Hvc is the voice coil height and Hg the gap height. (5) The Xmeth is calculated as: (Hvc - Hg)/2+(Hg-2). Hvc is the voice coil height and Hg the gap height. (6) Thiele-Small parameters are measured after preconditioning: a) at 20°C- 22°C, 50% humidity for 2 hours; b) by Klippel LSI measurement.

All specifications subject to change without notice_B.a



Lavoce Italiana

SAN184.03

18" SUBWOOFER

NEODYMIUM MAGNET ALUMINIUM BASKET DRIVER



- 4 INCH COPPER VOICE COIL

- 96 dB/SPL SENSITIVITY
- 3000 WATT PROGRAM POWER HANDLING
- FEM OPTIMIZED MOTOR AND SUSPENSIONS
- 44,6 mm (1.8 INCH) PEAK TO PEAK EXCURSION
- OPTIMIZED COOLING SYSTEM
- DOUBLE SILICON SPIDER
- RESONANCE FREE AND HEAVY DUTY BASKET DESIGN
- ALUMINIUM DEMODULATING RING
- TRIPLE ROLL SURROUND

GENERAL SPECIFICATIONS

Nominal diameter	mm (in.)	460 (18)	
Nominal impedance	0	8	
Minimum impedance	0	6,4	
Program power (1)	W	3000	
0 1 17	W	1500	
AES Power rating (2)			
Sensitivity (3)	dB	96	
Frequency range	Hz	35 ÷ 1000	
Voice coil diameter	mm (in.)	100 (4)	
Chassis material	Aluminium		
Magnet material	Neodymiu	m	
Magnet dimensions	mm	97 x 20 x 14	
OD x ID x h	(in.)	(3.8 x 0.79 x 0.55)	
Coil material	Copper		
Former material	Glass Fiber		
Cone material	Water Proof Treated Paper		
Surround material	Polycotton		
Xmax (4)	mm (in.)	13 (0.51)	
Xmech (5)	mm (in.)	22,3 (0.88)	
Gap height	mm (in.)	15 (0.6)	
Voice coil winding height	mm (in.)	33,5 (1.32)	
Driver displacement volume	(ft³)	7,8 (0.28)	

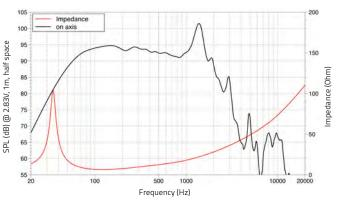
SMALL SIGNAL PARAMETERS

DC resistance	Re	Ohm	5,5
Resonance frequency	Fs	Hz	36
Moving mass	Mms	g (oz)	261 (9.21)
Compliance	Cms	mm/N	0,07
Force factor	BxL	N/A	27.2
Mechanical Q-factor	Qms		7,8
Electrical Q-factor	Qes		0,44
Total Q-factor	Qts		0,42
Equivalent air volume	Vas	l (ft³)	160 (5.65)
Voice coil Inductance	Le	mH	2.1
Diaphragm area	Sd	cm ² (in. ²)	1225 (189.9)
Reference efficiency	Eta O	%	1.6

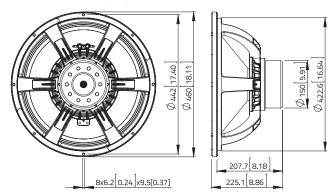
SHIPPING INFORMATION

Net weight	kg (lb.)	11 (24.3)
Multipack size (1)	mm	558 x 558 x 268
WxDxH	(in.)	(22 x 22 x 10.6)
Multipack weight	kg (lb.)	15,2 (33.5)

FREQUENCY RESPONSE



DIMENSIONS mm (in.)



(1) Program power is defined as 3 dB greater than AES Power. (2) Tested for two hours using a continuous, band-limited pink noise signal as per AES 2-1984 Rev. 2003. Loudspeaker tested in free air. (3) From T/S parameters, measured with Klippel DA LPM module. (4) The Xmax is calculated as: (Hvc - Hg)/2 + Hg/4. Hvc is the voice coil height and Hg the gap height. (5) The Xmech is calculated as: (Hvc - Hg)/2 + (Hg-2). Hvc is the voice coil height and Hg the gap height. (6) Thiele-Small parameters are measured after preconditioning: a) at 20°C- 22°C, 50% humidity for 2 hours; b) by Klippel LSI measurement.

All specifications subject to change without notice_B.a



Lavoce Italiana

31

SAN214.50

Lavoce

21" SUBWOOFER

NEODYMIUM MAGNET ALUMINIUM BASKET DRIVER

- 4,5 INCH CCAW VOICE COIL
- 98,5 dB/SPL SENSITIVITY
- 3400 WATT PROGRAM POWER HANDLING
- FEM OPTIMIZED MOTOR AND SUSPENSIONS
- 48 mm (1.9 INCH) PEAK TO PEAK MAXIMUM EXCURSION
- OPTIMIZED COOLING SYSTEM
- DOUBLE SILICON SPIDER
- RESONANCE FREE AND HEAVY DUTY BASKET DESIGN
- ALUMINIUM DEMODULATING RING
- TRIPLE ROLL SURROUND

GENERAL SPECIFICATIONS

Neminal diameter	mana (im)	F20 (21)	
Nominal diameter	mm (in.)	530 (21)	
Nominal impedance	Ω	8	
Minimum impedance	Ω	6,6	
Program power (1)	W	3400	
AES Power rating (2)	W	1700	
Sensitivity (3)	dB	98,5	
Frequency range	Hz	30 ÷ 1000	
Voice coil diameter	mm (in.)	115 (4.5)	
Chassis material	Aluminium		
Magnet material	Neodymiu	m	
Magnet dimensions	mm	113 x 40 x 17	
OD x ID x h	(in.)	(4.45 x 1.57 x 0.67)	
Coil material	CCAW		
Former material	Glass fiber		
Cone material	Water Proof Treated Paper		
Surround material	Polycotton		
Xmax (4)	mm (in.)	15,5 (0.61)	
Xmech (5)	mm (in.)	24 (0.94)	
Gap height	mm (in.)	14 (0.55)	
Voice coil winding height	mm (in.)	38 (1.5)	
Driver displacement volume	l (ft³)	10,3 (0.36)	

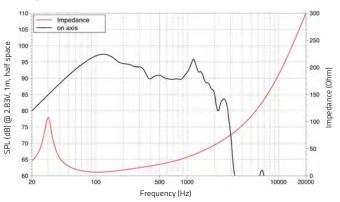
SMALL SIGNAL PARAMETERS

	De	Ohm	5.2
DC resistance	Re	Unm	5,2
Resonance frequency	Fs	Hz	30
Moving mass	Mms	g (oz)	388 (13.69)
Compliance	Cms	mm/N	0,06
Force factor	BxL	N/A	39,0
Mechanical Q-factor	Qms		5,5
Electrical Q-factor	Qes		0,28
Total Q-factor	Qts		0,26
Equivalent air volume	Vas	(ft³)	226 (7.98)
Voice coil Inductance	Le	mH	4,70
Diaphragm area	Sd	cm ² (in. ²)	1661 (257.46)
Reference efficiency	Eta O	%	2,90

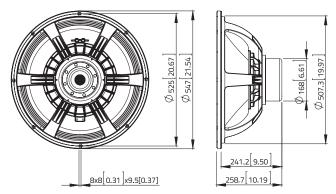
SHIPPING INFORMATION

Net weight	kg (lb.)	15,2 (33.4)
Multipack size (1)	mm	642 x 642 x 302
WxDxH	(in.)	(25.3 x 25.3 x 11.9)
Multipack weight	kg (lb.)	20,7 (45.5)

FREQUENCY RESPONSE



DIMENSIONS mm (in.)



(1) Program power is defined as 3 dB greater than AES Power. (2) Tested for two hours using a continuous, band-limited pink noise signal as per AES 2-1984 Rev. 2003. Loudspeaker tested in free air. (3) From T/S parameters, measured with Klippel DA LPM module. (4) The Xmax is calculated as: (Hvc - Hg)/2+ Hg/4. Hvc is the voice coil height and Hg the gap height. (5) The Xmeth is calculated as: (Hvc - Hg)/2+(Hg-2). Hvc is the voice coil height and Hg the gap height. (6) Thiele-Small parameters are measured after preconditioning: a) at 20°C- 22°C, 50% humidity for 2 hours; b) by Klippel LSI measurement.

All specifications subject to change without notice_B.a



Lavoce Italiana

sales@lavocespeakers.com sales.cn@lavocespeakers.com

FERRITE LOW FREQUENCY TRANSDUCERS

FOR YOUR MOST CHALLENGING PROJECTS

Lavoce

The Lavoce Italiana engineering team has a long and successful heritage of designing award winning Ferrite Low Frequency Transducers. With this comprehensive range of die-cast aluminium and pressed steel basket products (4" to 21"), our team have developed elegant premium designs that deliver the perfect balance of performance, quality and price, for every application.

Our newest 21" and 18" subwoofers SAF214.50 (2000W AES, 4.5" VC, 96,5 dB) and SAF184.05 (1000W, 4" VC, 97dB) are both high sensitivity and low distortion designs that deliver outstanding performance at low frequencies, and our new very high sensitivity 12" woofer WAF123.02 (500W AES, 3" VC, 99dB) offers exceptional mid-range output and clarity for 2way system designs, or for more complex touring applications.

This premium design approach is applied to everything we do and is expressed in our Ferrite LF Transducers, developed using Finite Element Analysis (FEA) and placed through our own demanding testing and QC measurement standards.

FEATURES FOUND IN WAF AND SAF ALUMINIUM BASKET FERRITE LF DRIVERS (6.5" TO 21"):

- Optimised Cooling System helps radiate heat away from the voice coil to aid power handling and lower power compression.
- Inside/Outside Voice Coil to optimise the thermal capacity of the voice coil and power handling of the product.
- **Waterproof Treated Cone Paper** to repel water and the impact of changing humidity conditions to the performance of the speaker.

SELECTED MODELS USE:

- Aluminium Demodulating Ring to reduce harmonic and intermodulation distortion.
- Four Layer Inside/Outside Voice Coil providing additional layers to further enhance the thermal capacity of the voice coil in some of our high-power subwoofers.
- Double Silicon Spider increases the mechanical performance of our LF drivers, providing consistent linearity through extreme excursion.
- CCAW / CCAR (Copper Clad Aluminium) voice coil wire is used when a lighter moving mass is required to enhance sensitivity.

FEATURES FOUND IN WSF, SSF AND MSF PRESSED STEEL BASKET FERRITE LF DRIVERS (4" TO 18"):

- Inside/Outside Voice Coil used in the majority of products instead of conventional two-layer voice coils, to further enhance power handling and reliability.
- Resonant Free Basket design ensures there are no unwanted resonances coming from the basket.
- Sleeve Protected Lead-Out Wire to improve reliability and reduce the risk of erosion.
- Proprietary Terminal Connection for improved resistance to vibrations.

SELECTED MODELS USE:

- **Shallow design** for space saving projects that require cost effective and high excursion LF options.
- Long Throw design for ground breaking subwoofer applications in small enclosures.



WSF041.00

Lavoce

4" WOOFER

FERRITE MAGNET STEEL BASKET DRIVER



- 1 INCH COPPER VOICE COIL

- 90 dB/SPL SENSITIVITY
- 80 WATT PROGRAM POWER HANDLING
- FEM OPTIMIZED MOTOR AND SUSPENSIONS
- RESONANCE FREE AND HEAVY DUTY BASKET DESIGN
- RUBBER SURROUND MATERIAL

GENERAL SPECIFICATIONS

Nominal diameter	mm (in.)	100 (4)	
Nominal impedance	Ω	8	
Minimum impedance	Ω	6	
Program power (1)	W	80	
AES Power rating (2)	W	40	
Sensitivity (3)	dB	90	
Frequency range	Hz	90 ÷ 6000	
Voice coil diameter	mm (in.)	25 (1)	
Chassis material	Steel		
Magnet material	Ferrite		
Magnet dimensions	mm	80 x 32 x 15	
OD x ID x h	(in.)	(3.1 x 1.26 x 0.6)	
Coil material	Copper		
Former material	Polyimide		
Cone material	Water Pro	of Treated Paper	
Surround material	Rubber		
Xmax (4)	mm (in.)	2,8 (0.1)	
Xmech (5)	mm (in.)	3,7 (0.07)	
Gap height	mm (in.)	4 (0.16)	
Voice coil winding height	mm (in.)	7,5 (0.3)	
Driver displacement volume	l (ft³)	0,15 (0.005)	

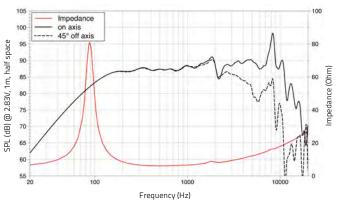
SMALL SIGNAL PARAMETERS

DC resistance	Re	Ohm	5,6
Resonance frequency	Fs	Hz	91
Moving mass	Mms	g (oz)	5 (0,16)
Compliance	Cms	mm/N	0,61
Force factor	BxL	N/A	5,9
Mechanical Q-factor	Qms		7,90
Electrical Q-factor	Qes		0,46
Total Q-factor	Qts		0,43
Equivalent air volume	Vas	l (ft³)	2,5 (0.07)
Voice coil Inductance	Le	mH	0,03
Diaphragm area	Sd	cm ² (in. ²)	54 (8.59)
Reference efficiency	Eta O	%	0,40

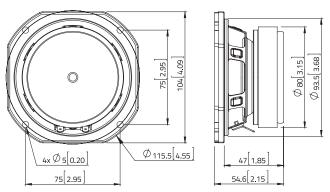
SHIPPING INFORMATION

Net weight	kg (lb.)	0,7 (1.6)
Multipack size (18)	mm	415 x 370 x 160
WxDxH	(in.)	(16.3 x 14.6 x 6.3)
Multipack weight	kg (lb.)	9,8 (21.5)

FREQUENCY RESPONSE



DIMENSIONS mm (in.)



(1) Program power is defined as 3 dB greater than AES Power. (2) Tested for two hours using a continuous, band-limited pink noise signal as per AES 2-1984 Rev. 2003. Loudspeaker tested in free air. (3) From T/S parameters, measured with Klippel DA LPM module. (4) The Xmax is calculated as: (Hvc - Hg)/2+ Hg/4. Hvc is the voice coil height and Hg the gap height. (5) The Xmeth is calculated as: (Hvc - Hg)/2+(Hg-2). Hvc is the voice coil height and Hg the gap height. (6) Thiele-Small parameters are measured after preconditioning: a) at 20°C- 22°C, 50% humidity for 2 hours; b) by Klippel LSI measurement.

All specifications subject to change without notice_B.a



Lavoce Italiana

WSF051.02

Lavoce

5" WOOFER

FERRITE MAGNET STEEL BASKET DRIVER



- 1 INCH COPPER VOICE COIL
- 91,5 dB/SPL SENSITIVITY
- 120 WATT PROGRAM POWER HANDLING
- FEM OPTIMIZED MOTOR AND SUSPENSIONS
- RESONANCE FREE AND HEAVY DUTY BASKET DESIGN
- RUBBER SURROUND MATERIAL

GENERAL SPECIFICATIONS

Nominal diameter	mm (in.)	130 (5)	
Nominal impedance	Ω	8	
Minimum impedance	Ω	6	
Program power (1)	W	120	
AES Power rating (2)	W	60	
Sensitivity (3)	dB	91,5	
Frequency range	Hz	100 ÷ 5000	
Voice coil diameter	mm (in.)	25 (1)	
Chassis material	Steel		
Magnet material	Ferrite		
Magnet dimensions	mm	90 x 32 x 15	
OD x ID x h	(in.)	(3.5 x 1.2 x 0.6)	
Coil material	Copper		
Former material	Polyimide		
Cone material	Water Pro	of Treated Paper	
Surround material	Rubber		
Xmax (4)	mm (in.)	3,1 (0.12)	
Xmech (5)	mm (in.)	4,9 (0.19)	
Gap height	mm (in.)	5 (0.2)	
Voice coil winding height	mm (in.)	8,7 (0.34)	
Driver displacement volume	(ft³)	0,3 (0.009)	

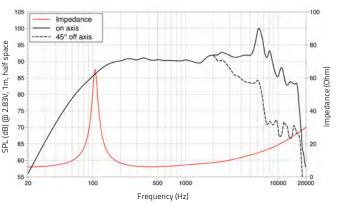
SMALL SIGNAL PARAMETERS

DC resistance	Re	Ohm	5,6
Resonance frequency	Fs	Hz	105
Moving mass	Mms	g (oz)	7,2 (0.25)
Compliance	Cms	mm/N	0,31
Force factor	BxL	N/A	6,4
Mechanical Q-factor	Qms		7
Electrical Q-factor	Qes		0,66
Total Q-factor	Qts		0,60
Equivalent air volume	Vas	(ft³)	3,4 (0.12)
Voice coil Inductance	Le	mH	0,27
Diaphragm area	Sd	cm ² (in. ²)	88 (13.64)
Reference efficiency	Eta O	%	0,6

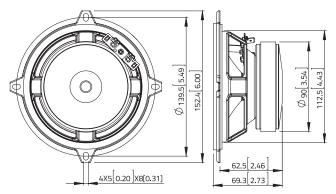
SHIPPING INFORMATION

Net weight	kg (lb.)	0,9 (2.1)
Multipack size (12)	mm	494 x 350 x 195
WxDxH	(in.)	(19.4 x 13.8 x 7.7)
Multipack weight	kg (lb.)	14,6 (32)

FREQUENCY RESPONSE



DIMENSIONS mm (in.)



(1) Program power is defined as 3 dB greater than AES Power. (2) Tested for two hours using a continuous, band-limited pink noise signal as per AES 2-1984 Rev. 2003. Loudspeaker tested in free air. (3) From T/S parameters, measured with Klippel DA LPM module. (4) The Xmax is calculated as: (Hvc - Hg)/2+ Hg/4. Hvc is the voice coil height and Hg the gap height. (5) The Xmeth is calculated as: (Hvc - Hg)/2+(Hg-2). Hvc is the voice coil height and Hg the gap height. (6) Thiele-Small parameters are measured after preconditioning: a) at 20°C- 22°C, 50% humidity for 2 hours; b) by Klippel LSI measurement.

All specifications subject to change without notice_B.a



MSF051.22

Lavoce

5" MIDRANGE

FERRITE MAGNET STEEL BASKET DRIVER



- 92 dB/SPL SENSITIVITY - 140 WATT PROGRAM POWER HANDLING

- 1.25 INCH CCAW VOICE COIL

- FEM OPTIMIZED MOTOR AND SUSPENSIONS
- RESONANCE FREE AND HEAVY DUTY BASKET DESIGN

GENERAL SPECIFICATIONS

Nominal diameter	mm (in.)	130 (5)	
Nominal impedance	Ω	8	
Minimum impedance	Ω	6,4	
Program power (1)	W	140	
AES Power rating (2)	W	70	
Sensitivity (3)	dB	92	
Frequency range	Hz	140 ÷ 10000	
Voice coil diameter	mm (in.)	32 (1.25)	
Chassis material	Steel		
Magnet material	Ferrite		
Magnet dimensions	mm	100 x 40 x 15	
OD x ID x h	(in.)	(3.9 x 1.6 x 0.6)	
Coil material	CCAW		
Former material	Polyimide		
Cone material	Water Pro	of Treated Paper	
Surround material	Polycotton		
Xmax (4)	mm (in.)	3,1 (0.12)	
Xmech (5)	mm (in.)	4,85 (0.19)	
Gap height	mm (in.)	5 (0.2)	
Voice coil winding height	mm (in.)	8,7 (0.34)	
Driver displacement volume	(ft³)	0,4 (0.014)	

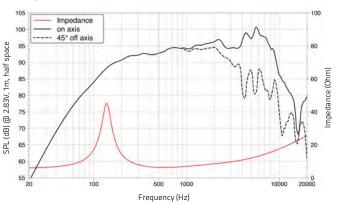
SMALL SIGNAL PARAMETERS

DC resistance	Re	Ohm	5,7
Resonance frequency	Fs	Hz	140
Moving mass	Mms	g (oz)	6,5 (0.23)
Compliance	Cms	mm/N	0,20
Force factor	BxL	N/A	7,3
Mechanical Q-factor	Qms		4,1
Electrical Q-factor	Qes		0,60
Total Q-factor	Qts		0,53
Equivalent air volume	Vas	l (ft³)	1,8 (0.06)
Voice coil Inductance	Le	mH	0,20
Diaphragm area	Sd	cm ² (in. ²)	95 (14.73)
Reference efficiency	Eta O	%	0,70

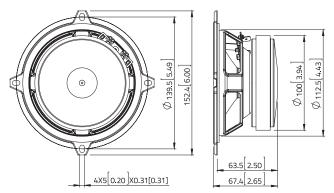
SHIPPING INFORMATION

Net weight	kg (lb.)	1,2 (2.7)
Multipack size (12)	mm	494 x 350 x 195
WxDxH	(in.)	(19.4 x 13.8 x 7.7)
Multipack weight	kg (lb.)	17,7 (38.9)

FREQUENCY RESPONSE



DIMENSIONS mm (in.)



(1) Program power is defined as 3 dB greater than AES Power. (2) Tested for two hours using a continuous, band-limited pink noise signal as per AES 2-1984 Rev. 2003. Loudspeaker tested in free air. (3) From T/S parameters, measured with Klippel DA LPM module. (4) The Xmax is calculated as: (Hvc - Hg)/2+ Hg/4. Hvc is the voice coil height and Hg the gap height. (5) The Xmech is calculated as: (Hvc - Hg)/2 +(Hg-2). Hvc is the voice coil height and Hg the gap height. (6) Thiele-Small parameters are measured after preconditioning: a) at 20°C- 22°C, 50% humidity for 2 hours; b) by Klippel LSI measurement.

All specifications subject to change without notice_B.a



Lavoce Italiana

WSF061.52

Lavoce

6.5" WOOFER FERRITE MAGNET

STEEL BASKET DRIVER



- 1.5 INCH COPPER VOICE COIL

- 94.5 dB/SPL SENSITIVITY
- 250 WATT PROGRAM POWER HANDLING
- FEM OPTIMIZED MOTOR AND SUSPENSIONS
- RESONANCE FREE AND HEAVY DUTY BASKET DESIGN

GENERAL SPECIFICATIONS

Nominal diameter	mm (in.)	165 (6.5)	
Nominal impedance	Ω	8	
Minimum impedance	Ω	6,2	
Program power (1)	W	250	
AES Power rating (2)	W	125	
Sensitivity (3)	dB	94,5	
Frequency range	Hz	90 ÷ 5000	
Voice coil diameter	mm (in.)	38 (1.5)	
Chassis material	Steel		
Magnet material	Ferrite		
Magnet dimensions	mm	115 x 45 x 20	
OD x ID x h	(in.)	(4.5 x 17.7 x 0.79)	
Coil material	Copper		
Former material	Polyimide		
Cone material	Water Pro	of Treated Paper	
Surround material	Polycotton		
Xmax (4)	mm (in.)	3,8 (0.15)	
Xmech (5)	mm (in.)	6.3 (0.25)	
Gap height	mm (in.)	6 (0.23)	
Voice coil winding height	mm (in.)	10,6 (0.42)	
Driver displacement volume	(ft³)	0,5 (0.02)	

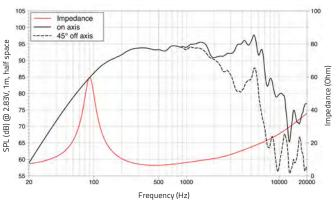
SMALL SIGNAL PARAMETERS

DC resistance	Re	Ohm	5,4
Resonance frequency	Fs	Hz	90
Moving mass	Mms	g (oz)	13,4 (0.47)
Compliance	Cms	mm/N	0,24
Force factor	BxL	N/A	10,0
Mechanical Q-factor	Qms		7,6
Electrical Q-factor	Qes		0,41
Total Q-factor	Qts		0,39
Equivalent air volume	Vas	l (ft³)	6,8 (0.24)
Voice coil Inductance	Le	mH	0,46
Diaphragm area	Sd	cm ² (in. ²)	143 (22.17)
Reference efficiency	Eta O	%	1,20

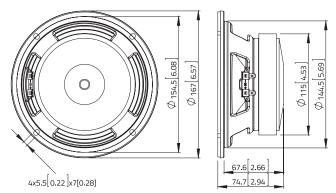
SHIPPING INFORMATION

Net weight	kg (lb.)	2 (4.4)
Multipack size (8)	mm	410 x 370 x 208
WxDxH	(in.)	(16.1 x 14.6 x 8.2)
Multipack weight	kg (lb.)	19,5 (42.9)

FREQUENCY RESPONSE



DIMENSIONS mm (in.)



(1) Program power is defined as 3 dB greater than AES Power. (2) Tested for two hours using a continuous, band-limited pink noise signal as per AES 2-1984 Rev. 2003. Loudspeaker tested in free air. (3) From T/S parameters, measured with Klippel DA LPM module. (4) The Xmax is calculated as: (Hvc - Hg)/2+ Hg/4. Hvc is the voice coil height and Hg the gap height. (5) The Xmech is calculated as: (Hvc - Hg)/2 (Hg-2). Hvc is the voice coil height and Hg the gap height. (6) Thiele-Small parameters are measured after preconditioning: a) at 20°C- 22°C, 50% humidity for 2 hours; b) by Klippel LSI measurement.

All specifications subject to change without notice_B.a



WAF061.80

Lavoce

6.5" WOOFER

FERRITE MAGNET ALUMINIUM BASKET DRIVER



- 1.8 INCH CCAW VOICE COIL
- 91 dB/SPL SENSITIVITY
- 300 WATT PROGRAM POWER HANDLING
- FEM OPTIMIZED MOTOR AND SUSPENSIONS
- RESONANCE FREE AND HEAVY DUTY BASKET DESIGN
- RUBBER SURROUND MATERIAL

GENERAL SPECIFICATIONS

Nominal diameter	mm (in.)	165 (6.5)	
Nominal impedance	Ω	8	
Minimum impedance	Ω	5,3	
Program power (1)	W	300	
AES Power rating (2)	W	150	
Sensitivity (3)	dB	91	
Frequency range	Hz	65 ÷ 5000	
Voice coil diameter	mm (in.)	45 (1.8)	
Chassis material	Aluminium		
Magnet material	Ferrite		
Magnet dimensions	mm	120 x 60 x 20	
OD x ID x h	(in.)	(4.72 x 2.36 x 0.79)	
Coil material	CCAW		
Former material	Glass Fiber		
Cone material	Water Proof Treated Paper		
Surround material	Rubber		
Xmax (4)	mm (in.) 4,8 (0.19)		
Xmech (5)	mm (in.)	7,3 (0.29)	
Gap height	mm (in.)	6 (0.24)	
Voice coil winding height	mm (in.)	12,6 (0.5)	
Driver displacement volume	l (ft³)	0,8 (0.03)	

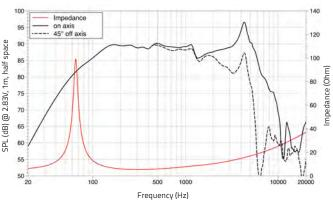
SMALL SIGNAL PARAMETERS

BC 1.			
DC resistance	Re	Ohm	4,7
Resonance frequency	Fs	Hz	65
Moving mass	Mms	g (oz)	20 (0.71)
Compliance	Cms	mm/N	0,30
Force factor	BxL	N/A	9,5
Mechanical Q-factor	Qms		8,6
Electrical Q-factor	Qes		0,43
Total Q-factor	Qts		0,4
Equivalent air volume	Vas	(ft³)	7,5 (0.26)
Voice coil Inductance	Le	mH	0,33
Diaphragm area	Sd	cm ² (in. ²)	135 (20.93)
Reference efficiency	Eta O	%	0,46

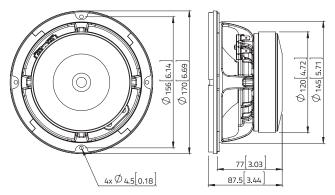
SHIPPING INFORMATION

Net weight	kg (lb.)	2,3 (5)
Multipack size (8)	mm	410 x 370 x 231
WxDxH	(in.)	(16.1 x 14.6 x 9.1)
Multipack weight	kg (lb.)	21 (46.2)

FREQUENCY RESPONSE



DIMENSIONS mm (in.)



(1) Program power is defined as 3 dB greater than AES Power. (2) Tested for two hours using a continuous, band-limited pink noise signal as per AES 2-1984 Rev. 2003. Loudspeaker tested in free air. (3) From T/S parameters, measured with Klippel DA LPM module. (4) The Xmax is calculated as: (Hvc - Hg)/2+ Hg/4. Hvc is the voice coil height and Hg the gap height. (5) The Xmeth is calculated as: (Hvc - Hg)/2+(Hg-2). Hvc is the voice coil height and Hg the gap height. (6) Thiele-Small parameters are measured after preconditioning: a) at 20°C- 22°C, 50% humidity for 2 hours; b) by Klippel LSI measurement.

All specifications subject to change without notice_B.a



Lavoce Italiana

WSF081.82

Lavoce

- 1.8 INCH COPPER VOICE COIL

8" WOOFER FERRITE MAGNET STEEL BASKET DRIVER

- 97 dB/SPL SENSITIVITY
- 350 WATT PROGRAM POWER HANDLING
- FEM OPTIMIZED MOTOR AND SUSPENSIONS
- RESONANCE FREE AND HEAVY DUTY BASKET DESIGN

GENERAL SPECIFICATIONS

Nominal diameter	mm (in.)	200 (8)	
Nominal impedance	Ω	8	
Minimum impedance	Ω	6,6	
Program power (1)	W	350	
AES Power rating (2)	W	175	
Sensitivity (3)	dB	97	
Frequency range	Hz	75 ÷ 3000	
Voice coil diameter	mm (in.)	45 (1.8)	
Chassis material	Steel		
Magnet material	Ferrite		
Magnet dimensions	mm	130 x 60 x 18	
OD x ID x h	(in.)	(5.1 x 2.4 x 0.7)	
Coil material	Copper		
Former material	Glass fiber		
Cone material	Water Proof Treated Paper		
Surround material	Polycotton		
Xmax (4)	mm (in.) 4,6 (0.18)		
Xmech (5)	mm (in.)	7,1 (0.28)	
Gap height	mm (in.)	6 (0.24)	
Voice coil winding height	mm (in.)	12,2 (0.48)	
Driver displacement volume	l (ft³)	0,8 (0.03)	

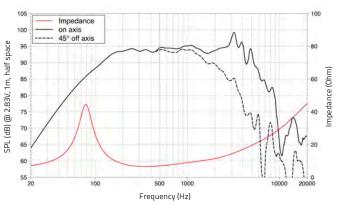
SMALL SIGNAL PARAMETERS

DC resistance	Re	Ohm	5,6
Resonance frequency	Es	Hz	79
Moving mass	Mms	g (oz)	19,3 (0.68)
Compliance	Cms	mm/N	0,21
Force factor	BxL	N/A	11,3
Mechanical Q-factor	Qms		2,9
Electrical Q-factor	Qes		0,43
Total Q-factor	Qts		0,37
Equivalent air volume	Vas	l (ft³)	16 (0.57)
Voice coil Inductance	Le	mH	0,50
Diaphragm area	Sd	cm ² (in. ²)	227 (35.19)
Reference efficiency	Eta O	%	1,80

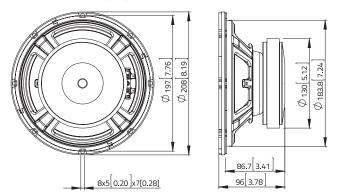
SHIPPING INFORMATION

Net weight	kg (lb.)	2,3 (5)
Multipack size (1)	mm	260 x 260 x 137
WxDxH	(in.)	(10.2 x 10.2 x 5.4)
Multipack weight	kg (lb.)	3 (6.6)

FREQUENCY RESPONSE



DIMENSIONS mm (in.)



Program power is defined as 3 dB greater than AES Power. (2) Tested for two hours using a continuous, band-limited pink noise signal as per AES 2-1984 Rev. 2003. Loudspeaker tested in free air. (3) From T/S parameters, measured with Klippel DA LPM module. (4) The Xmax is calculated as: (Hvc - Hg)/2+ Hg/4. Hvc is the voice coil height and Hg the gap height. (5) The Xmech is calculated as: (Hvc - Hg)/2+ (Hg-2). Hvc is the voice coil height and Hg the gap height. (6) Thiele-Small parameters are measured after preconditioning: a) at 20°C- 22°C, 50% humidity for 2 hours; b) by Klippel LSI measurement.

All specifications subject to change without notice_B.a



Lavoce Italiana

SSF081.50

Lavoce

8" SUBWOOFER

FERRITE MAGNET STEEL BASKET DRIVER



- 1.5 INCH COPPER VOICE COIL
- 90 dB/SPL SENSITIVITY
- 400 WATT PROGRAM POWER HANDLING
- 21 mm (0.8 INCH) PEAK TO PEAK MAXIMUM EXCURSION
- FEM OPTIMIZED MOTOR AND SUSPENSIONS
- 70 mm INSTALLATION DEPTH
- RESONANCE FREE AND HEAVY DUTY STEEL BASKET DESIGN
- RUBBER SURROUND MATERIAL

GENERAL SPECIFICATIONS

Nominal diameter	mm (in.)	200 (8)	
Nominal impedance	Ω	4	
Minimum impedance	Ω	3,2	
Program power (1)	W	400	
AES Power rating (2)	W	200	
Sensitivity (3)	dB	90	
Frequency range	Hz	50 ÷ 500	
Voice coil diameter	mm (in.)	38 (1.5)	
Chassis material	Steel		
Magnet material	Ferrite		
Magnet dimensions	mm	120 x 60 x 22	
OD x ID x h	(in.)	(4.7 x 2.4 x 0.9)	
Coil material	Copper		
Former material	Aluminium		
Cone material	Water Pro	of Treated Paper	
Surround material	Rubber		
Xmax (4)	mm (in.) 6,5 (0.26)		
Xmech (5)	mm (in.)	10,5 (0.41)	
Gap height	mm (in.)	8 (0.31)	
Voice coil winding height	mm (in.)	17 (0.67)	
Driver displacement volume	(ft³)	0,7 (0.03)	

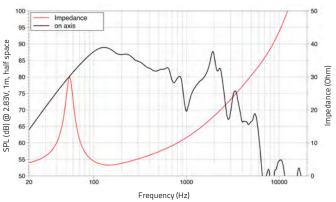
SMALL SIGNAL PARAMETERS

DC resistance	Re	Ohm	2,6
Resonance frequency	Fs	Hz	55
Moving mass	Mms	g (oz)	51 (1.8)
Compliance	Cms	mm/N	0,16
Force factor	BxL	N/A	10,0
Mechanical Q-factor	Qms		4,8
Electrical Q-factor	Qes		0,47
Total Q-factor	Qts		0,43
Equivalent air volume	Vas	l (ft³)	11 (0.39)
Voice coil Inductance	Le	mH	1,15
Diaphragm area	Sd	cm ² (in. ²)	216 (33.48)
Reference efficiency	Eta O	%	0,30

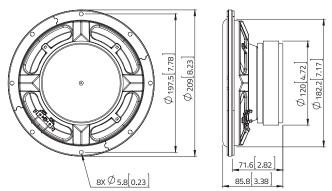
SHIPPING INFORMATION

Net weight	kg (lb.)	2,5 (5.5)
Multipack size (1)	mm	260 x 260 x 120
WxDxH	(in.)	(10.2 x 10.2 x 4.7)
Multipack weight	kg (lb.)	3,1 (6.9)

FREQUENCY RESPONSE



DIMENSIONS mm (in.)



Program power is defined as 3 dB greater than AES Power. (2) Tested for two hours using a continuous, band-limited pink noise signal as per AES 2-1984 Rev. 2003. Loudspeaker tested in free air. (3) From T/S parameters, measured with Klippel DA LPM module. (4) The Xmax is calculated as: (Hvc - Hg)/2+ Hg/4. Hvc is the voice coil height and Hg the gap height. (5) The Xmech is calculated as: (Hvc - Hg)/2+ (Hg-2). Hvc is the voice coil height and Hg the gap height. (6) Thiele-Small parameters are measured after preconditioning: a) at 20°C- 22°C, 50% humidity for 2 hours; b) by Klippel LSI measurement.

All specifications subject to change without notice_B.a



Lavoce Italiana

sales@lavocespeakers.com sales.cn@lavocespeakers.com

SSF082.00L

Lavoce

8" SUBWOOFER

FERRITE MAGNET STEEL BASKET DRIVER



- 2 INCH CCAW VOICE COIL
- 87 dB/SPL SENSITIVITY
- 700 WATT PROGRAM POWER HANDLING
- LONG THROW DESIGN
- 29 mm (1.1 INCH) PEAK TO PEAK MAXIMUM EXCURSION
- FEM OPTIMIZED MOTOR AND SUSPENSIONS
- RESONANCE FREE AND HEAVY DUTY BASKET DESIGN
- OPTIMIZED COOLING SYSTEM
- RUBBER SURROUND MATERIAL

GENERAL SPECIFICATIONS

Nominal diameter	mm (in.)	200 (8)	
	. ,	. ,	
Nominal impedance	Ω	8	
Minimum impedance	Ω	6,7	
Program power (1)	W	700	
AES Power rating (2)	W	350	
Sensitivity (3)	dB	87	
Frequency range	Hz	50 ÷ 500	
Voice coil diameter	mm (in.)	51 (2)	
Chassis material	Steel		
Magnet material	Ferrite		
Magnet dimensions	mm	140 x 62 x 20	
OD x ID x h	(in.)	(5.5 x 2.4 x 0.79)	
Coil material	CCAW		
Former material	Glass fiber		
Cone material	Water Proof Treated Paper		
Surround material	Rubber		
Xmax (4)	mm (in.) 9 (0.35)		
Xmech (5)	mm (in.)	14,5 (0.55)	
Gap height	mm (in.)	10 (0.39)	
Voice coil winding height	mm (in.)	23 (0.09)	
Driver displacement volume	l (ft³)	1 (0.03)	

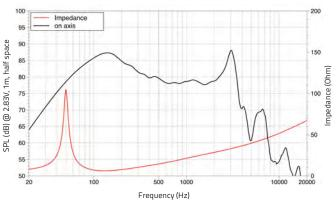
SMALL SIGNAL PARAMETERS

DC resistance	Re	Ohm	5,2
Resonance frequency	Fs	Hz	50
Moving mass	Mms	g (oz)	66,3 (2.34)
Compliance	Cms	mm/N	0,14
Force factor	BxL	N/A	14,7
Mechanical Q-factor	Qms		9,9
Electrical Q-factor	Qes		0,51
Total Q-factor	Qts		0,50
Equivalent air volume	Vas	l (ft³)	9,5 (0.34)
Voice coil Inductance	Le	mH	2,5
Diaphragm area	Sd	cm ² (in. ²)	216 (33.5)
Reference efficiency	Eta O	%	0,24

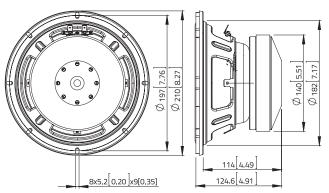
SHIPPING INFORMATION

Net weight	kg (lb.)	4,1 (9)
Multipack size (1)	mm	260 x 260 x 166
WxDxH	(in.)	(10.2 x 10.2 x 6.5)
Multipack weight	kg (lb.)	4,8 (10.5)

FREQUENCY RESPONSE



DIMENSIONS mm (in.)



Program power is defined as 3 dB greater than AES Power. (2) Tested for two hours using a continuous, band-limited pink noise signal as per AES 2-1984 Rev. 2003. Loudspeaker tested in free air. (3) From T/S parameters, measured with Klippel DA LPM module. (4) The Xmax is calculated as: (Hvc - Hg)/2+ Hg/4. Hvc is the voice coil height and Hg the gap height. (5) The Xmech is calculated as: (Hvc - Hg)/2+ (Hg-2). Hvc is the voice coil height and Hg the gap height. (6) Thiele-Small parameters are measured after preconditioning: a) at 20°C- 22°C, 50% humidity for 2 hours; b) by Klippel LSI measurement.

All specifications subject to change without notice_B.a



WAF082.00

Lavoce

8" WOOFER

FERRITE MAGNET ALUMINIUM BASKET DRIVER



- 2 INCH CCAW VOICE COIL
- 95,5 dB/SPL SENSITIVITY
- 400 WATT PROGRAM POWER HANDLING
- FEM OPTIMIZED MOTOR AND SUSPENSIONS
- OPTIMIZED COOLING SYSTEM
- COPPER RING FOR EXTENDED FREQUENCY RESPONSE
- RESONANCE FREE AND HEAVY DUTY BASKET DESIGN

GENERAL SPECIFICATIONS

Nominal diameter	mm (in.)	200 (8)	
Nominal impedance	Ω	8	
Minimum impedance	Ω	7	
Program power (1)	W	400	
AES Power rating (2)	W	200	
Sensitivity (3)	dB	95,5	
Frequency range	Hz	80 ÷ 3000	
Voice coil diameter	mm (in.)	51 (2)	
Chassis material	Aluminium		
Magnet material	Ferrite		
Magnet dimensions	mm	145 x 70 x 22	
OD x ID x h	(in.)	(5.7 x 2.76 x 0.87)	
Coil material	CCAW		
Former material	Glass Fiber		
Cone material	Water Proof Treated Paper		
Surround material	Polycotton		
Xmax (4)	mm (in.)	6,5 (0.25)	
Xmech (5)	mm (in.)	10,6 (0.42)	
Gap height	mm (in.)	8,2 (0.32)	
Voice coil winding height	mm (in.)	17 (0.67)	
Driver displacement volume	(ft³)	1 (0.03)	

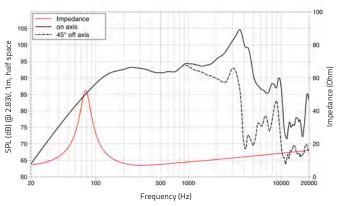
SMALL SIGNAL PARAMETERS

DC resistance	Re	Ohm	5,5
Resonance frequency	Fs	Hz	78
Moving mass	Mms	g (oz)	24 (0.85)
Compliance	Cms	mm/N	0,17
Force factor	BxL	N/A	12,5
Mechanical Q-factor	Qms		3,5
Electrical Q-factor	Qes		0,4
Total Q-factor	Qts		0,36
Equivalent air volume	Vas	l (ft³)	12 (0.42)
Voice coil Inductance	Le	mH	0,19
Diaphragm area	Sd	cm ² (in. ²)	227 (35.2)
Reference efficiency	Eta O	%	1,3

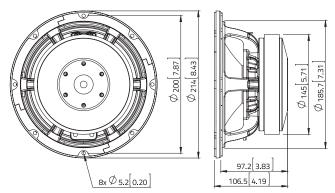
SHIPPING INFORMATION

Net weight	kg (lb.)	4 (8.8)
Multipack size (1)	mm	260 x 260 x 137
WxDxH	(in.)	(10.2 x 10.2 x 5.4)
Multipack weight	kg (lb.)	4,8 (10.5)

FREQUENCY RESPONSE



DIMENSIONS mm (in.)



(1) Program power is defined as 3 dB greater than AES Power. (2) Tested for two hours using a continuous, band-limited pink noise signal as per AES 2-1984 Rev. 2003. Loudspeaker tested in free air. (3) From T/S parameters, measured with Klippel DA LPM module. (4) The Xmax is calculated as: (Hvc - Hg)/2+ Hg/4. Hvc is the voice coil height and Hg the gap height. (5) The Xmeth is calculated as: (Hvc - Hg)/2+(Hg-2). Hvc is the voice coil height and Hg the gap height. (6) Thiele-Small parameters are measured after preconditioning: a) at 20°C- 22°C, 50% humidity for 2 hours; b) by Klippel LSI measurement.

All specifications subject to change without notice_B.a



Lavoce Italiana

WSF101.82

Lavoce

10" WOOFER

FERRITE MAGNET STEEL BASKET DRIVER



- 1.8 INCH COPPER VOICE COIL
- 97,5 dB/SPL SENSITIVITY
- 300 WATT PROGRAM POWER HANDLING
- FEM OPTIMIZED MOTOR AND SUSPENSIONS
- RESONANCE FREE AND HEAVY DUTY BASKET DESIGN

GENERAL SPECIFICATIONS

Nominal diameter	mm (in.)	250 (10)	
Nominal impedance	Ω	8	
Minimum impedance	Ω	6,4	
Program power (1)	W	300	
AES Power rating (2)	W	150	
Sensitivity (3)	dB	97,5	
Frequency range	Hz	65 ÷ 3000	
Voice coil diameter	mm (in.)	45 (1.8)	
Chassis material	Steel		
Magnet material	Ferrite		
Magnet dimensions	mm	130 x 60 x 18	
OD x ID x h	(in.)	(5.1 x 2.36 x 0.7)	
Coil material	Copper		
Former material	Glass fiber		
Cone material	Water Proof Treated Paper		
Surround material	Polycotton		
Xmax (4)	mm (in.)	4,6 (0.18)	
Xmech (5)	mm (in.)	7,1 (0.28)	
Gap height	mm (in.)	6 (0.24)	
Voice coil winding height	mm (in.)	12,2 (0.48)	
Driver displacement volume	l (ft³)	1,1 (0.04)	

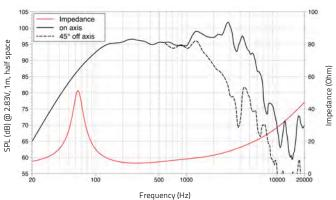
SMALL SIGNAL PARAMETERS

DC resistance	Re	Ohm	5,6
Resonance frequency	Fs	Hz	64
Moving mass	Mms	g (oz)	26,2 (0.92)
Compliance	Cms	mm/N	0,24
Force factor	BxL	N/A	11,5
Mechanical Q-factor	Qms		3,6
Electrical Q-factor	Qes		0,45
Total Q-factor	Qts		0,40
Equivalent air volume	Vas	l (ft³)	41,6 (1.47)
Voice coil Inductance	Le	mH	0,43
Diaphragm area	Sd	cm ² (in. ²)	363 (56.27)
Reference efficiency	Eta O	%	2,30

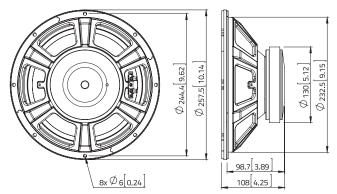
SHIPPING INFORMATION

Net weight	kg (lb.)	2,6 (5.7)
Multipack size (1)	mm	300 x 300 x 148
WxDxH	(in.)	(11.8 x 11.8 x 5.8)
Multipack weight	kg (lb.)	3,6 (7.8)

FREQUENCY RESPONSE



DIMENSIONS mm (in.)



(1) Program power is defined as 3 dB greater than AES Power. (2) Tested for two hours using a continuous, band-limited pink noise signal as per AES 2-1984 Rev. 2003. Loudspeaker tested in free air. (3) From T/S parameters, measured with Klippel DA LPM module. (4) The Xmax is calculated as: (Hvc - Hg)/2+ Hg/4. Hvc is the voice coil height and Hg the gap height. (5) The Xmeth is calculated as: (Hvc - Hg)/2+(Hg-2). Hvc is the voice coil height and Hg the gap height. (6) Thiele-Small parameters are measured after preconditioning: a) at 20°C- 22°C, 50% humidity for 2 hours; b) by Klippel LSI measurement.

All specifications subject to change without notice_B.a



Lavoce Italiana

WSF102.00

Lavoce

10" WOOFER

FERRITE MAGNET STEEL BASKET DRIVER

- 2 INCH CCAW VOICE COIL - 97 dB/SPL SENSITIVITY

- 350 WATT PROGRAM POWER HANDLING - FEM OPTIMIZED MOTOR AND SUSPENSIONS



GENERAL SPECIFICATIONS				
Nominal diameter	mm (in.)	250 (10)		
Nominal impedance	Ω	8		
Minimum impedance	Ω	6,0		
Program power (1)	W	350		
AES Power rating (2)	W	175		
Sensitivity (3)	dB	97		
Frequency range	Hz	60 ÷ 4000		
Voice coil diameter	mm (in.)	51 (2)		
Chassis material	Steel			
Magnet material	Ferrite			
Magnet dimensions	mm	140 x 60 x 17		
OD x ID x h	(in.)	(5.51 x 2.36 x 0.67)		
Coil material	CCAW			
Former material	Glass Fibe	r		
Cone material	Water Pro	of Treated Paper		
Surround material	Polycotton			
Xmax (4)	mm (in.)	5,3 (0.21)		
Xmech (5)	mm (in.)	9.3 (0.37)		
Gap height	mm (in.)	8 (0.31)		
Voice coil winding height	mm (in.)	14,6 (0.57)		
Driver displacement volume	l (ft³)	1,2 (0.04)		

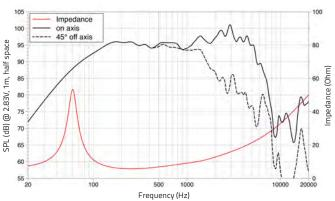
SMALL SIGNAL PARAMETERS

DC resistance	Re	Ohm	5,1
Resonance frequency	Fs	Hz	65
Moving mass	Mms	g (oz)	30 (1.06)
Compliance	Cms	mm/N	0,20
Force factor	BxL	N/A	11,6
Mechanical Q-factor	Qms		5,7
Electrical Q-factor	Qes		0,48
Total Q-factor	Qts		0,44
Equivalent air volume	Vas	(ft³)	35 (1.24)
Voice coil Inductance	Le	mH	0,50
Diaphragm area	Sd	cm ² (in. ²)	363 (56.27)
Reference efficiency	Eta O	%	2

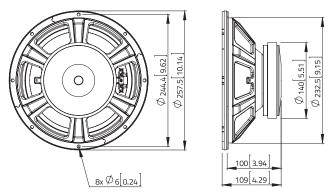
SHIPPING INFORMATION

Net weight	kg (lb.)	3,2 (7)
Multipack size (1)	mm	300 x 300 x 148
WxDxH	(in.)	(11.8 x 11.8 x 5.8)
Multipack weight	kg (lb.)	4,1 (9)

FREQUENCY RESPONSE



DIMENSIONS mm (in.)



(1) Program power is defined as 3 dB greater than AES Power. (2) Tested for two hours using a continuous, band-limited pink noise signal as per AES 2-1984 Rev. 2003. Loudspeaker tested in free air. (3) From T/S parameters, measured with Klippel DA LPM module. (4) The Xmax is calculated as: (Hvc - Hg)/2 + Hg/4. Hvc is the voice coil height and Hg the gap height. (5) The Xmech is calculated as: (Hvc - Hg)/2 + (Hg-2). Hvc is the voice coil height and Hg the gap height. (6) Thiele-Small parameters are measured after preconditioning: a) at 20°C- 22°C, 50% humidity for 2 hours; b) by Klippel LSI measurement.

All specifications subject to change without notice_B.a



Lavoce Italiana

sales@lavocespeakers.com sales.cn@lavocespeakers.com

WSF102.50

Lavoce

10" WOOFER

FERRITE MAGNET STEEL BASKET DRIVER



- 2.5 INCH EDGEWOUND CCA VOICE COIL - 97.5 dB/SPL SENSITIVITY

- 500 WATT PROGRAM POWER HANDLING
- FEM OPTIMIZED MOTOR AND SUSPENSIONS
- FEM UPTIMIZED MUTUR AND SUSPENSIONS
- RESONANCE FREE AND HEAVY DUTY BASKET DESIGN

GENERAL SPECIFICATIONS

Nominal diameter	mm (in.)	250 (10)	
Nominal impedance	Ω	8	
Minimum impedance	Ω	6,5	
Program power (1)	W	500	
AES Power rating (2)	W	250	
Sensitivity (3)	dB	97,5	
Frequency range	Hz	60 ÷ 2000	
Voice coil diameter	mm (in.)	65 (2.5)	
Chassis material	Steel		
Magnet material	Ferrite		
Magnet dimensions	mm	155 x 80 x 20	
OD x ID x h	(in.)	(6.1 x 3.15 x 0.79)	
Coil material	Edgewound CCA		
Former material	Glass Fiber		
Cone material	Water Pro	of Treated Paper	
Surround material	Polycotton		
Xmax (4)	mm (in.) 4,8 (0.19)		
Xmech (5)	mm (in.)	8,95 (0.35)	
Gap height	mm (in.)	8,2 (0.32)	
Voice coil winding height	mm (in.)	13,7 (0.54)	
Driver displacement volume	(ft³)	1,4 (0.05)	

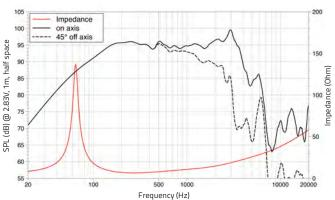
SMALL SIGNAL PARAMETERS

DC resistance	Re	Ohm	5,5
Resonance frequency	Fs	Hz	64
Moving mass	Mms	g (oz)	35 (1.23)
Compliance	Cms	mm/N	0,17
Force factor	BxL	N/A	14,9
Mechanical Q-factor	Qms		8
Electrical Q-factor	Qes		0,35
Total Q-factor	Qts		0,33
Equivalent air volume	Vas	l (ft³)	29 (1.02)
Voice coil Inductance	Le	mH	0,80
Diaphragm area	Sd	cm ² (in. ²)	346 (53.63)
Reference efficiency	Eta O	%	2,1

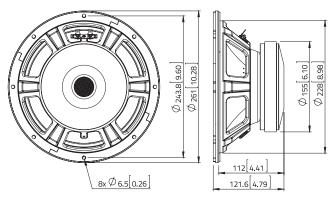
SHIPPING INFORMATION

Net weight	kg (lb.)	4,5 (10)
Multipack size (1)	mm	300 x 300 x 158
WxDxH	(in.)	(11.8 x 11.8 x 6.2)
Multipack weight	kg (lb.)	5,5 (12.1)

FREQUENCY RESPONSE



DIMENSIONS mm (in.)



Program power is defined as 3 dB greater than AES Power. (2) Tested for two hours using a continuous, band-limited pink noise signal as per AES 2-1984 Rev. 2003. Loudspeaker tested in free air. (3) From T/S parameters, measured with Klippel DA LPM module. (4) The Xmax is calculated as: (Hvc - Hg)/2+ Hg/4. Hvc is the voice coil height and Hg the gap height. (5) The Xmech is calculated as: (Hvc - Hg)/2+ (Hg-2). Hvc is the voice coil height and Hg the gap height. (6) Thiele-Small parameters are measured after preconditioning: a) at 20°C- 22°C, 50% humidity for 2 hours; b) by Klippel LSI measurement.

All specifications subject to change without notice_B.a



SSF102.40

Lavoce

10" SUBWOOFER

FERRITE MAGNET STEEL BASKET DRIVER



- 2.4 INCH CCAW VOICE COIL
- 87 dB/SPL SENSITIVITY
- 500 WATT PROGRAM POWER HANDLING
- 24.6 mm (0.9 INCH) PEAK TO PEAK MAXIMUM EXCURSION
- FEM OPTIMIZED MOTOR AND SUSPENSIONS
- 83 mm INSTALLATION DEPTH
- RESONANCE FREE AND HEAVY DUTY BASKET DESIGN
- RUBBER SURROUND MATERIAL

GENERAL SPECIFICATIONS

Nominal diameter	mm (in.)	250 (10)	
Nominal impedance	Ω	8	
Minimum impedance	Ω	7,7	
Program power (1)	W	500	
AES Power rating (2)	W	250	
Sensitivity (3)	dB	87	
Frequency range	Hz	40 ÷ 500	
Voice coil diameter	mm (in.)	61 (2.4)	
Chassis material	Steel		
Magnet material	Ferrite		
Magnet dimensions	mm	140 x 70 x 20	
OD x ID x h	(in.)	(5.5 x 2.8 x 0.79)	
Coil material	CCAW		
Former material	Glass Fiber		
Cone material	Water Proof Treated Paper		
Surround material	Rubber		
Xmax (4)	mm (in.)	8,3 (0.33)	
Xmech (5)	mm (in.)	12,3 (0.48)	
Gap height	mm (in.)	8 (0.31)	
Voice coil winding height	mm (in.)	20,5 (0.81)	
Driver displacement volume	(ft³)	1,5 (0.03)	

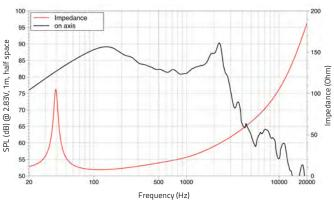
SMALL SIGNAL PARAMETERS

DC resistance	Re	Ohm	6,7
Resonance frequency	Fs	Hz	38
Moving mass	Mms	g (oz)	73,4 (2.6)
Compliance	Cms	mm/N	0,22
Force factor	BxL	N/A	14
Mechanical Q-factor	Qms		8,9
Electrical Q-factor	Qes		0,61
Total Q-factor	Qts		0,57
Equivalent air volume	Vas	(ft³)	42 (1.5)
Voice coil Inductance	Le	mH	2,4
Diaphragm area	Sd	cm ² (in. ²)	363 (14.3)
Reference efficiency	Eta O	%	0,4

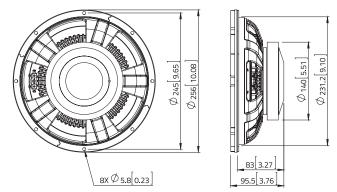
SHIPPING INFORMATION

Net weight	kg (lb.)	3,5 (7.6)
Multipack size (1)	mm	300 x 300 x 126
WxDxH	(in.)	(11.8 x 11.8 x 5)
Multipack weight	kg (lb.)	4,3 (9.4)

FREQUENCY RESPONSE



DIMENSIONS mm (in.)



Program power is defined as 3 dB greater than AES Power. (2) Tested for two hours using a continuous, band-limited pink noise signal as per AES 2-1984 Rev. 2003. Loudspeaker tested in free air. (3) From T/S parameters, measured with Klippel DA LPM module. (4) The Xmax is calculated as: (Hvc - Hg)/2+ Hg/4. Hvc is the voice coil height and Hg the gap height. (5) The Xmech is calculated as: (Hvc - Hg)/2+ (Hg-2). Hvc is the voice coil height and Hg the gap height. (6) Thiele-Small parameters are measured after preconditioning: a) at 20°C- 22°C, 50% humidity for 2 hours; b) by Klippel LSI measurement.

All specifications subject to change without notice_B.a



Lavoce Italiana

SSF102.50L

Lavoce

10" SUBWOOFER

FERRITE MAGNET STEEL BASKET DRIVER



- 2.5 INCH CCAW VOICE COIL
- 91,5 dB/SPL SENSITIVITY
- 800 WATT PROGRAM POWER HANDLING
- LONG THROW DESIGN
- 34 mm (1.3 INCH) PEAK TO PEAK MAXIMUM EXCURSION
- FEM OPTIMIZED MOTOR AND SUSPENSIONS
- RESONANCE FREE AND HEAVY DUTY BASKET DESIGN
- OPTIMIZED COOLING SYSTEM
- RUBBER SURROUND MATERIAL

GENERAL SPECIFICATIONS

Nominal diameter	mm (in.) 250 (10)		
Nominal impedance	Ω 8		
Minimum impedance	Ω	6,5	
Program power (1)	W	800	
AES Power rating (2)	W	400	
Sensitivity (3)	dB	91,5	
Frequency range	Hz	50 ÷ 500	
Voice coil diameter	mm (in.)	65 (2.5)	
Chassis material	Steel		
Magnet material	Ferrite		
Magnet dimensions	mm 170 x 80 x 20		
OD x ID x h	(in.)	(6.7 x 31.5 x 0.79)	
Coil material	CCAW		
Former material	Glass Fiber		
Cone material	Water Proof Treated Paper		
Surround material	Rubber		
Xmax (4)	mm (in.) 11,5 (0.45)		
Xmech (5)	mm (in.)	17 (0.67)	
Gap height	mm (in.)	10 (0.39)	
Voice coil winding height	mm (in.)	28 (1.1)	
Driver displacement volume	(ft³)	1,6 (0.06)	

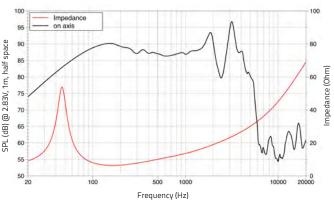
SMALL SIGNAL PARAMETERS

DC resistance	Re	Ohm	5,5
Resonance frequency	Fs	Hz	50
Moving mass	Mms	g (oz)	67 (2.36)
Compliance	Cms	mm/N	0,13
Force factor	BxL	N/A	15,5
Mechanical Q-factor	Qms		4,6
Electrical Q-factor	Qes		0,53
Total Q-factor	Qts		0,48
Equivalent air volume	Vas	(ft³)	25,6 (0.9)
Voice coil Inductance	Le	mH	1,20
Diaphragm area	Sd	cm ² (in. ²)	363 (56.27)
Reference efficiency	Eta O	%	0,50

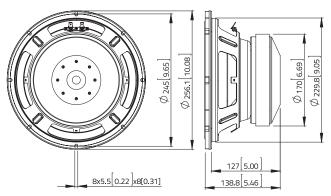
SHIPPING INFORMATION

Net weight	kg (lb.)	7,1 (15.6)
Multipack size (1)	mm	308 x 308 x 196
WxDxH	(in.)	(12.1 x 12.1 x 7.7)
Multipack weight	kg (lb.)	8,1 (17.8)

FREQUENCY RESPONSE



DIMENSIONS mm (in.)



(1) Program power is defined as 3 dB greater than AES Power. (2) Tested for two hours using a continuous, band-limited pink noise signal as per AES 2-1984 Rev. 2003. Loudspeaker tested in free air. (3) From T/S parameters, measured with Klippel DA LPM module. (4) The Xmax is calculated as: (Hvc - Hg)/2+ Hg/4. Hvc is the voice coil height and Hg the gap height. (5) The Xmeth is calculated as: (Hvc - Hg)/2+(Hg-2). Hvc is the voice coil height and Hg the gap height. (6) Thiele-Small parameters are measured after preconditioning: a) at 20°C- 22°C, 50% humidity for 2 hours; b) by Klippel LSI measurement.

All specifications subject to change without notice_B.a



WAF102.50

Lavoce

10" WOOFER

FERRITE MAGNET ALUMINIUM BASKET DRIVER



- 2.5 INCH CCAW VOICE COIL
- 97 dB/SPL SENSITIVITY
- 500 WATT PROGRAM POWER HANDLING
- FEM OPTIMIZED MOTOR AND SUSPENSIONS
- OPTIMIZED COOLING SYSTEM
- RESONANCE FREE AND HEAVY DUTY BASKET DESIGN

GENERAL SPECIFICATIONS

Nominal diameter	mm (in.)	250 (10)	
Nominal impedance	Ω	8	
Minimum impedance	Ω	6,7	
Program power (1)	W	500	
AES Power rating (2)	W	250	
Sensitivity (3)	dB	97	
Frequency range	Hz	70 ÷ 4000	
Voice coil diameter	mm (in.)	65 (2.5)	
Chassis material	Aluminium		
Magnet material	Ferrite		
Magnet dimensions	mm	156 x 80 x 20	
OD x ID x h	(in.)	(6.1 x 3.1 x 0.79)	
Coil material	CCAW		
Former material	Glass fiber		
Cone material	Water Pro	of Treated Paper	
Surround material	Polycotton		
Xmax (4)	mm (in.)	5,1 (0.2)	
Xmech (5)	mm (in.)	9,1 (0.36)	
Gap height	mm (in.)	8 (0.31)	
Voice coil winding height	mm (in.)	14,2 (0.56)	
Driver displacement volume	(ft³)	1,6 (0.06)	

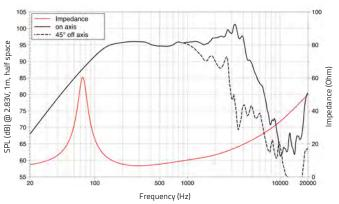
SMALL SIGNAL PARAMETERS

DC resistance	Re	Ohm	5,6
Resonance frequency	Fs	Hz	74
Moving mass	Mms	g (oz)	33,7 (1.19)
		0	
Compliance	Cms	mm/N	0,13
Force factor	BxL	N/A	14,6
Mechanical Q-factor	Qms		4,0
Electrical Q-factor	Qes		0,41
Total Q-factor	Qts		0,37
Equivalent air volume	Vas	l (ft³)	28 (0.99)
Voice coil Inductance	Le	mH	0,67
Diaphragm area	Sd	cm ² (in. ²)	350 (54.25)
Reference efficiency	Eta O	%	2,6

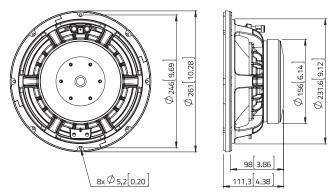
SHIPPING INFORMATION

Net weight	kg (lb.)	4,8 (10.5)
Multipack size (1)	mm	300 x 300 x 148
WxDxH	(in.)	(11.8 x 11.8 x 5.8)
Multipack weight	kg (lb.)	5,7 (12.5)

FREQUENCY RESPONSE



DIMENSIONS mm (in.)



(1) Program power is defined as 3 dB greater than AES Power. (2) Tested for two hours using a continuous, band-limited pink noise signal as per AES 2-1984 Rev. 2003. Loudspeaker tested in free air. (3) From T/S parameters, measured with Klippel DA LPM module. (4) The Xmax is calculated as: (Hvc - Hg)/2+ Hg/4. Hvc is the voice coil height and Hg the gap height. (5) The Xmeth is calculated as: (Hvc - Hg)/2+(Hg-2). Hvc is the voice coil height and Hg the gap height. (6) Thiele-Small parameters are measured after preconditioning: a) at 20°C- 22°C, 50% humidity for 2 hours; b) by Klippel LSI measurement.

All specifications subject to change without notice_B.a



Lavoce Italiana

WAF102.51

Lavoce

10" WOOFER

FERRITE MAGNET ALUMINIUM BASKET DRIVER



- 2.5 INCH CCAW VOICE COIL
- 96 dB/SPL SENSITIVITY
- 700 WATT PROGRAM POWER HANDLING
- FEM OPTIMIZED MOTOR AND SUSPENSIONS
- OPTIMIZED COOLING SYSTEM
- ALUMINIUM DEMODULATING RING
- TRIPLE ROLL SURROUND
- RESONANCE FREE AND HEAVY DUTY BASKET DESIGN

GENERAL SPECIFICATIONS

Neminal diameter	mana (im)	250 (10)	
Nominal diameter	mm (in.)	250 (10)	
Nominal impedance	Ω 8		
Minimum impedance	Ω	6,8	
Program power (1)	W	700	
AES Power rating (2)	W	350	
Sensitivity (3)	dB	96	
Frequency range	Hz	60 ÷ 4000	
Voice coil diameter	mm (in.)	65 (2.5)	
Chassis material	Aluminium		
Magnet material	Ferrite		
Magnet dimensions	mm	155 x 75 x 20	
OD x ID x h	(in.)	(6.1 x 2.95 x 0.79)	
Coil material	CCAW		
Former material	Glass Fiber		
Cone material	Water Proof Treated Non Pressed Pape		
Surround material	Polycottor	1	
Xmax (4)	mm (in.)	6,1 (0.24)	
Xmech (5)	mm (in.)	11,6 (0.46)	
Gap height	mm (in.)	10 (0.39)	
Voice coil winding height	mm (in.)	17,2 (0.68)	
Driver displacement volume	(ft³)	1,6 (0.06)	

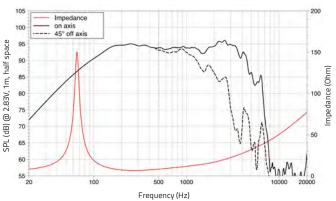
SMALL SIGNAL PARAMETERS

DC resistance	Re	Ohm	5,7
Resonance frequency	Fs	Hz	66
Moving mass	Mms	g (oz)	37,6 (1.33)
Compliance	Cms	mm/N	0,15
Force factor	BxL	N/A	15,7
Mechanical Q-factor	Qms		9,0
Electrical Q-factor	Qes		0,36
Total Q-factor	Qts		0,34
Equivalent air volume	Vas	l (ft³)	26 (0.92)
Voice coil Inductance	Le	mH	0,98
Diaphragm area	Sd	cm ² (in. ²)	346 (53.63)
Reference efficiency	Eta O	%	2

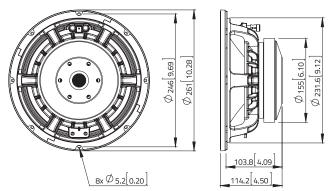
SHIPPING INFORMATION

Net weight	kg (lb.)	4,8 (10.5)
Multipack size (1)	mm	300 x 300 x 148
WxDxH	(in.)	(11.8 x 11.8 x 5.8)
Multipack weight	kg (lb.)	5,7 (12.5)

FREQUENCY RESPONSE



DIMENSIONS mm (in.)



(1) Program power is defined as 3 dB greater than AES Power. (2) Tested for two hours using a continuous, band-limited pink noise signal as per AES 2-1984 Rev. 2003. Loudspeaker tested in free air. (3) From T/S parameters, measured with Klippel DA LPM module. (4) The Xmax is calculated as: (Hvc - Hg)/2+ Hg/4. Hvc is the voice coil height and Hg the gap height. (5) The Xmeth is calculated as: (Hvc - Hg)/2+(Hg-2). Hvc is the voice coil height and Hg the gap height. (6) Thiele-Small parameters are measured after preconditioning: a) at 20°C- 22°C, 50% humidity for 2 hours; b) by Klippel LSI measurement.

All specifications subject to change without notice_B.a



Lavoce Italiana

49

WAF102.52

Lavoce

10" WOOFER FERRITE MAGNET ALUMINIUM BASKET DRIVER



- 2.5 INCH CCAW VOICE COIL
- 96 dB/SPL SENSITIVITY
- 700 WATT PROGRAM POWER HANDLING
- FEM OPTIMIZED MOTOR AND SUSPENSIONS
- OPTIMIZED COOLING SYSTEM
- TRIPLE ROLL SURROUND
- RESONANCE FREE AND HEAVY DUTY BASKET DESIGN

GENERAL SPECIFICATIONS

Nominal diameter	mm (in.)	250 (10)	
Nominal impedance	Ω 8		
Minimum impedance	Ω	5,90	
Program power (1)	W	700	
AES Power rating (2)	W	350	
Sensitivity (3)	dB	96	
Frequency range	Hz	60 ÷ 4000	
Voice coil diameter	mm (in.)	65 (2.5)	
Chassis material	Aluminium		
Magnet material	Ferrite		
Magnet dimensions	mm 160 x 70 x 20		
OD x ID x h	(in.)	(6.3 x 2.76 x 0.79)	
Coil material	CCAW		
Former material	Glass Fiber		
Cone material	Water repellent non pressed paper		
Surround material	Polycotton		
Xmax (4)	mm (in.)	9,1 (0.36)	
Xmech (5)	mm (in.)	14,6 (0.57)	
Gap height	mm (in.)	10 (0.39)	
Voice coil winding height	mm (in.)	23,1 (0.91)	
Driver displacement volume	l (ft³)	1.6 (0.06)	

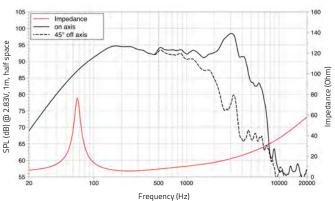
SMALL SIGNAL PARAMETERS

DC resistance	Re	Ohm	4,9
Resonance frequency	Fs	Hz	66
Moving mass	Mms	g (oz)	41,7 (1.47)
Compliance	Cms	mm/N	0,14
Force factor	BxL	N/A	13,9
Mechanical Q-factor	Qms		6,4
Electrical Q-factor	Qes		0,44
Total Q-factor	Qts		0,41
Equivalent air volume	Vas	l (ft³)	23,5
Voice coil Inductance	Le	mH	0,8
Diaphragm area	Sd	cm ² (in. ²)	346 (53.63)
Reference efficiency	Eta O	%	1,5

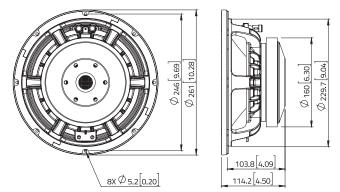
SHIPPING INFORMATION

Net weight	kg (lb.)	5 (11)
Multipack size (1)	mm	300 x 300 x 148
WxDxH	(in.)	(11.8 x 11.8 x 5.8)
Multipack weight	kg (lb.)	5,9 (12.9)

FREQUENCY RESPONSE



DIMENSIONS mm (in.)



Program power is defined as 3 dB greater than AES Power. (2) Tested for two hours using a continuous, band-limited pink noise signal as per AES 2-1984 Rev. 2003. Loudspeaker tested in free air. (3) From T/S parameters, measured with Klippel DA LPM module. (4) The Xmax is calculated as: (Hvc - Hg)/2+ Hg/4. Hvc is the voice coil height and Hg the gap height. (5) The Xmech is calculated as: (Hvc - Hg)/2+ (Hg-2). Hvc is the voice coil height and Hg the gap height. (6) Thiele-Small parameters are measured after preconditioning: a) at 20°C- 22°C, 50% humidity for 2 hours; b) by Klippel LSI measurement.

All specifications subject to change without notice_B.a



Lavoce Italiana

WAF102.50A

Lavoce

10" WOOFER

FERRITE MAGNET ALUMINIUM BASKET DRIVER



- 2.5 INCH EDGEWOUND CCA VOICE COIL
- 98 dB/SPL SENSITIVITY
- 500 WATT PROGRAM POWER HANDLING
- FEM OPTIMIZED MOTOR AND SUSPENSIONS
- OPTIMIZED COOLING SYSTEM
- RESONANCE FREE AND HEAVY DUTY BASKET DESIGN

GENERAL SPECIFICATIONS

Nominal diameter	mm (in.) 250 (10)		
Nominal impedance	Ω 8		
Minimum impedance	Ω	6,7	
Program power (1)	W	500	
AES Power rating (2)	W	250	
Sensitivity (3)	dB	98	
Frequency range	Hz	70 ÷ 4000	
Voice coil diameter	mm (in.)	65 (2.5)	
Chassis material	Aluminium		
Magnet material	Ferrite		
Magnet dimensions	mm 155 x 80 x 20		
OD x ID x h	(in.)	(6.1 x 3.1 x 0.8)	
Coil material	Edgewound CCA		
Former material	Glass Fiber		
Cone material	Water Proof Treated Paper		
Surround material	Polycotton		
Xmax (4)	mm (in.) 5 (0.2)		
Xmech (5)	mm (in.)	9 (0.35)	
Gap height	mm (in.)	8 (0.31)	
Voice coil winding height	mm (in.)	14 (0.55)	
Driver displacement volume	(ft³)	1,5 (0.05)	

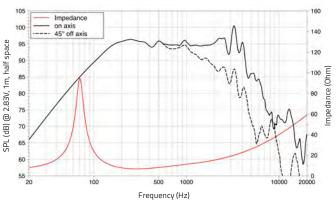
SMALL SIGNAL PARAMETERS

DC resistance	Re	Ohm	5,5
Resonance frequency	Fs	Hz	71
Moving mass	Mms	g (oz)	34,6 (1.22)
Compliance	Cms	mm/N	0,14
Force factor	BxL	N/A	16
Mechanical Q-factor	Qms		5,3
Electrical Q-factor	Qes		0,33
Total Q-factor	Qts		0,31
Equivalent air volume	Vas	(ft³)	23,6 (0.83)
Voice coil Inductance	Le	mH	0,80
Diaphragm area	Sd	cm ² (in. ²)	347 (53.79)
Reference efficiency	Eta O	%	2,5

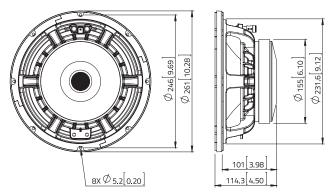
SHIPPING INFORMATION

Net weight	kg (lb.)	4,7 (10.2)
Multipack size (1)	mm	300 x 300 x 148
WxDxH	(in.)	(11.8 x 11.8 x 5.8)
Multipack weight	kg (lb.)	5,6 (12.3)

FREQUENCY RESPONSE



DIMENSIONS mm (in.)



(1) Program power is defined as 3 dB greater than AES Power. (2) Tested for two hours using a continuous, band-limited pink noise signal as per AES 2-1984 Rev. 2003. Loudspeaker tested in free air. (3) From T/S parameters, measured with Klippel DA LPM module. (4) The Xmax is calculated as: (Hvc - Hg)/2+ Hg/4. Hvc is the voice coil height and Hg the gap height. (5) The Xmeth is calculated as: (Hvc - Hg)/2+(Hg-2). Hvc is the voice coil height and Hg the gap height. (6) Thiele-Small parameters are measured after preconditioning: a) at 20°C- 22°C, 50% humidity for 2 hours; b) by Klippel LSI measurement.

All specifications subject to change without notice_B.a



WSF122.02

Lavoce

12" WOOFER

FERRITE MAGNET STEEL BASKET DRIVER



- 2 INCH COPPER VOICE COIL
- 97,5 dB/SPL SENSITIVITY
- 400 WATT PROGRAM POWER HANDLING
- FEM OPTIMIZED MOTOR AND SUSPENSIONS
- RESONANCE FREE AND HEAVY DUTY BASKET DESIGN

GENERAL SPECIFICATIONS

Nominal diameter	mm (in.)	300 (12)	
Nominal impedance	Ω 8		
Minimum impedance	Ω	6,1	
Program power (1)	W	400	
AES Power rating (2)	W	200	
Sensitivity (3)	dB	97,5	
Frequency range	Hz	50 ÷ 3000	
Voice coil diameter	mm (in.)	51 (2)	
Chassis material	Steel		
Magnet material	Ferrite		
Magnet dimensions	mm	140 x 60 x 17	
OD x ID x h	(in.)	(5.5 x 2.36 x 0.7)	
Coil material	Copper		
Former material	Glass Fiber		
Cone material	Water Proof Treated Paper		
Surround material	Polycotton		
Xmax (4)	mm (in.) 4,3 (0.17)		
Xmech (5)	mm (in.)	8,3 (0.33)	
Gap height	mm (in.)	8 (0.31)	
Voice coil winding height	mm (in.)	12,6 (0.5)	
Driver displacement volume	l (ft³)	1,9 (0.07)	

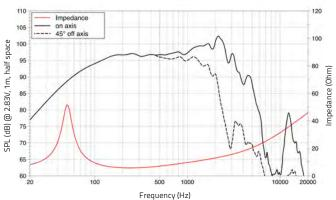
SMALL SIGNAL PARAMETERS

DC resistance	Re	Ohm	5,2
Resonance frequency	Fs	Hz	50
Moving mass	Mms	g (oz)	44,8 (1.58)
Compliance	Cms	mm/N	0,22
Force factor	BxL	N/A	12,8
Mechanical Q-factor	Qms		4
Electrical Q-factor	Qes		0,45
Total Q-factor	Qts		0,40
Equivalent air volume	Vas	l (ft³)	88 (3.11)
Voice coil Inductance	Le	mH	0,53
Diaphragm area	Sd	cm ² (in. ²)	531 (82.31)
Reference efficiency	Eta O	%	2,4

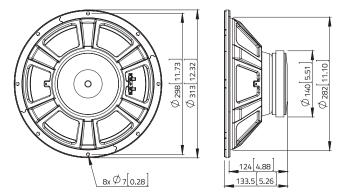
SHIPPING INFORMATION

Net weight	kg (lb.)	3,5 (7.6)
Multipack size (1)	mm	356 x 356 x 173
WxDxH	(in.)	(14 x 14 x 6.8)
Multipack weight	kg (lb.)	4,8 (10.5)

FREQUENCY RESPONSE



DIMENSIONS mm (in.)



Program power is defined as 3 dB greater than AES Power. (2) Tested for two hours using a continuous, band-limited pink noise signal as per AES 2-1984 Rev. 2003. Loudspeaker tested in free air. (3) From T/S parameters, measured with Klippel DA LPM module. (4) The Xmax is calculated as: (Hvc - Hg)/2+ Hg/4. Hvc is the voice coil height and Hg the gap height. (5) The Xmech is calculated as: (Hvc - Hg)/2+ (Hg-2). Hvc is the voice coil height and Hg the gap height. (6) Thiele-Small parameters are measured after preconditioning: a) at 20°C- 22°C, 50% humidity for 2 hours; b) by Klippel LSI measurement.

All specifications subject to change without notice_B.a



Lavoce Italiana

WSF122.50

12" WOOFER

FERRITE MAGNET STEEL BASKET DRIVER



Lavoce

- 2.5 INCH COPPER VOICE COIL
- 97,5 dB/SPL SENSITIVITY
- 500 WATT PROGRAM POWER HANDLING
- FEM OPTIMIZED MOTOR AND SUSPENSIONS
- RESONANCE FREE AND HEAVY DUTY BASKET DESIGN

GENERAL SPECIFICATIONS

Nominal diameter	mm (in.)	300 (12)	
Nominal impedance	Ω	8	
Minimum impedance	Ω	6,4	
Program power (1)	W	500	
AES Power rating (2)	W	250	
Sensitivity (3)	dB	97,5	
Frequency range	Hz	50 ÷ 3000	
Voice coil diameter	mm (in.)	65 (2,5)	
Chassis material	Steel		
Magnet material	Ferrite		
Magnet dimensions	mm	160 x 70 x 20	
OD x ID x h	(in.)	(6.3 x 2.76 x 0.79)	
Coil material	Copper		
Former material	Glass fiber		
Cone material	Water Proof Treated Paper		
Surround material	Polycotton		
Xmax (4)	mm (in.)	4,7 (0.18)	
Xmech (5)	mm (in.)	8,8 (0.35)	
Gap height	mm (in.)	8,2 (0.32)	
Voice coil winding height	mm (in.)	13,4 (0.53)	
Driver displacement volume	l (ft³)	2 (0.07)	

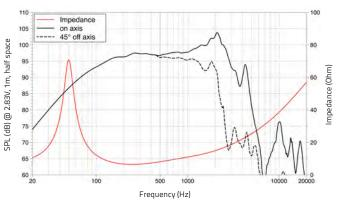
SMALL SIGNAL PARAMETERS

DC resistance	Re	Ohm	5.5
Resonance frequency	Fs	Hz	50
Moving mass	Mms	g (oz)	58,4 (2.05)
Compliance	Cms	mm/N	0,18
Force factor	BxL	N/A	17,1
Mechanical Q-factor	Qms		5,5
Electrical Q-factor	Qes		0,34
Total Q-factor	Qts		0,32
Equivalent air volume	Vas	l (ft³)	72 (2.54)
Voice coil Inductance	Le	mH	0,76
Diaphragm area	Sd	cm² (in.²)	531 (82.31)
Reference efficiency	Eta O	%	2,3

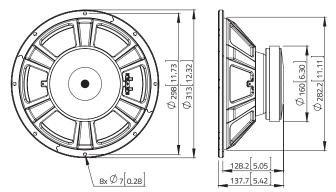
SHIPPING INFORMATION

Net weight	kg (lb.)	4,7 (10.3)
Multipack size (1)	mm	356 x 356 x 173
WxDxH	(in.)	(14 x 14 x 6.8)
Multipack weight	kg (lb.)	6 (13.3)

FREQUENCY RESPONSE



DIMENSIONS mm (in.)



Program power is defined as 3 dB greater than AES Power. (2) Tested for two hours using a continuous, band-limited pink noise signal as per AES 2-1984 Rev. 2003. Loudspeaker tested in free air. (3) From T/S parameters, measured with Klippel DA LPM module. (4) The Xmax is calculated as: (Hvc - Hg)/2+ Hg/4. Hvc is the voice coil height and Hg the gap height. (5) The Xmech is calculated as: (Hvc - Hg)/2+ (Hg-2). Hvc is the voice coil height and Hg the gap height. (6) Thiele-Small parameters are measured after preconditioning: a) at 20°C- 22°C, 50% humidity for 2 hours; b) by Klippel LSI measurement.

All specifications subject to change without notice_B.a



SSF122.50L

Lavoce

12" SUBWOOFER

FERRITE MAGNET STEEL BASKET DRIVER



- 2.5 INCH CCAW VOICE COIL
- 93 dB/SPL SENSITIVITY
- 800 WATT PROGRAM POWER HANDLING
- LONG THROW DESIGN
- 34 mm (1.3 INCH) PEAK TO PEAK MAXIMUM EXCURSION
- FEM OPTIMIZED MOTOR AND SUSPENSIONS
- RESONANCE FREE AND HEAVY DUTY BASKET DESIGN
- OPTIMIZED COOLING SYSTEM
- RUBBER SURROUND MATERIAL

GENERAL SPECIFICATIONS

Nominal diameter	mm (in.)	300 (12)	
Nominal impedance	Ω 8		
Minimum impedance	Ω	6,4	
Program power (1)	W	800	
AES Power rating (2)	W	400	
Sensitivity (3)	dB	93	
Frequency range	Hz	40 ÷ 500	
Voice coil diameter	mm (in.)	65 (2.5)	
Chassis material	Steel		
Magnet material	Ferrite		
Magnet dimensions	mm	193 x 80 x 25	
OD x ID x h	(in.)	(7.59 x 3.15 x 0.94)	
Coil material	CCAW		
Former material	Glass Fiber		
Cone material	Water Proof Treated Paper		
Surround material	Rubber		
Xmax (4)	mm (in.)	11,5 (0.45)	
Xmech (5)	mm (in.)	17 (0.67)	
Gap height	mm (in.)	10 (0.39)	
Voice coil winding height	mm (in.)	28 (1.1)	
Driver displacement volume	l (ft³)	2,9 (0.1)	

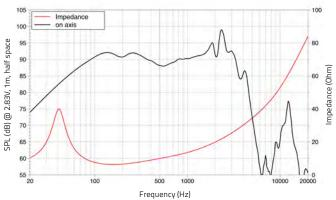
SMALL SIGNAL PARAMETERS

DC resistance	Re	Ohm	5,4
Resonance frequency	Fs	Hz	41
Moving mass	Mms	g (oz)	101 (3.56)
Compliance	Cms	mm/N	0,14
Force factor	BxL	N/A	17,3
Mechanical Q-factor	Qms		2,9
Electrical Q-factor	Qes		0,46
Total Q-factor	Qts		0,41
Equivalent air volume	Vas	l (ft³)	59 (2.08)
Voice coil Inductance	Le	mH	1,30
Diaphragm area	Sd	cm ² (in. ²)	531 (82.31)
Reference efficiency	Eta O	%	0,80

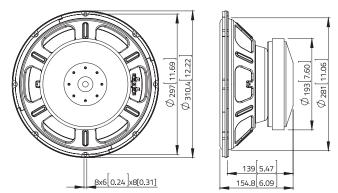
SHIPPING INFORMATION

Net weight	kg (lb.)	8,7 (19.2)
Multipack size (1)	mm	356 x 356 x 192
WxDxH	(in.)	(14 x 14 x 7.6)
Multipack weight	kg (lb.)	10,2 (22.4)

FREQUENCY RESPONSE



DIMENSIONS mm (in.)



(1) Program power is defined as 3 dB greater than AES Power. (2) Tested for two hours using a continuous, band-limited pink noise signal as per AES 2-1984 Rev. 2003. Loudspeaker tested in free air. (3) From T/S parameters, measured with Klippel DA LPM module. (4) The Xmax is calculated as: (Hvc - Hg)/2+ Hg/4. Hvc is the voice coil height and Hg the gap height. (5) The Xmeth is calculated as: (Hvc - Hg)/2+(Hg-2). Hvc is the voice coil height and Hg the gap height. (6) Thiele-Small parameters are measured after preconditioning: a) at 20°C- 22°C, 50% humidity for 2 hours; b) by Klippel LSI measurement.

All specifications subject to change without notice_B.a



Lavoce Italiana

WAF122.50

Lavoce

GIONS

- 2.5 INCH CCAW VOICE COIL

ALUMINIUM BASKET DRIVER

- 97 dB/SPL SENSITIVITY

12" WOOFER FERRITE MAGNET

- 700 WATT PROGRAM POWER HANDLING
- FEM OPTIMIZED MOTOR AND SUSPENSIONS
- OPTIMIZED COOLING SYSTEM
- RESONANCE FREE AND HEAVY DUTY BASKET DESIGN
- TRIPLE ROLL SURROUND

GENERAL SPECIFICATIONS

Nominal diameter	mm (in.)	300 (12)	
Nominal impedance	Ω 8		
Minimum impedance	Ω	6,6	
Program power (1)	W	700	
AES Power rating (2)	W	350	
Sensitivity (3)	dB	97	
Frequency range	Hz	60 ÷ 3000	
Voice coil diameter	mm (in.)	65 (2.5)	
Chassis material	Aluminium		
Magnet material	Ferrite		
Magnet dimensions	mm 170 x 75 x 20		
OD x ID x h	(in.)	(6.69 x 2.95 x 0.79)	
Coil material	CCAW		
Former material	Glass fiber		
Cone material	Water Proof Treated Paper		
Surround material	Polycotton		
Xmax (4)	mm (in.) 6 (0.24)		
Xmech (5)	mm (in.)	11,5 (0.45)	
Gap height	mm (in.)	10 (0.39)	
Voice coil winding height	mm (in.)	17 (0.67)	
Driver displacement volume	(ft³)	2,6 (0.09)	

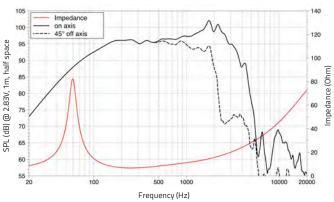
SMALL SIGNAL PARAMETERS

DC resistance	Re	Ohm	5.7
Resonance frequency	Fs	Hz	59
Moving mass	Mms	g (oz)	66,6 (2.35)
Compliance	Cms	mm/N	0,12
Force factor	BxL	N/A	19
Mechanical Q-factor	Qms		5,8
Electrical Q-factor	Qes		0,39
Total Q-factor	Qts		0,36
Equivalent air volume	Vas	l (ft³)	47 (1.66)
Voice coil Inductance	Le	mH	0,88
Diaphragm area	Sd	cm ² (in. ²)	544 (84.32)
Reference efficiency	Eta O	%	2,4

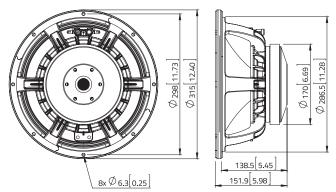
SHIPPING INFORMATION

Net weight	kg (lb.)	6,3 (13.9)
Multipack size (1)	mm	356 x 356 x 192
WxDxH	(in.)	(14 x 14 x 7.6)
Multipack weight	kg (lb.)	7,8 (17.1)

FREQUENCY RESPONSE



DIMENSIONS mm (in.)



(1) Program power is defined as 3 dB greater than AES Power. (2) Tested for two hours using a continuous, band-limited pink noise signal as per AES 2-1984 Rev. 2003. Loudspeaker tested in free air. (3) From T/S parameters, measured with Klippel DA LPM module. (4) The Xmax is calculated as: (Hvc - Hg)/2+ Hg/4. Hvc is the voice coil height and Hg the gap height. (5) The Xmeth is calculated as: (Hvc - Hg)/2+(Hg-2). Hvc is the voice coil height and Hg the gap height. (6) Thiele-Small parameters are measured after preconditioning: a) at 20°C- 22°C, 50% humidity for 2 hours; b) by Klippel LSI measurement.

All specifications subject to change without notice_B.a



Lavoce Italiana

Lavoce

12" WOOFER

FERRITE MAGNET ALUMINIUM BASKET DRIVER



- 3 INCH CCAW VOICE COIL - 99 dB/SPL SENSITIVITY

- OPTIMIZED COOLING SYSTEM

GENERAL SPECIFICATIONS

Nominal diameter	mm (in.)	300 (12)	
Nominal impedance	0	8	
•			
Minimum impedance	Ω	6,0	
Program power (1)	W	1000	
AES Power rating (2)	W	500	
Sensitivity (3)	dB	99	
Frequency range	Hz	50 ÷ 3000	
Voice coil diameter	mm (in.)	75 (3)	
Chassis material	Aluminium		
Magnet material	Ferrite		
Magnet dimensions	mm 190 x 95 x 25		
OD x ID x h	(in.)	(7.48 x 3.74 x 0.98)	
Coil material	CCAW		
Former material	Glass Fiber		
Cone material	Water Proof Treated Paper		
Surround material	Polycotton		
Xmax (4)	mm (in.) 7,2 (0.28)		
Xmech (5)	mm (in.)	12,7 (0.5)	
Gap height	mm (in.)	10 (0.39)	
Voice coil winding height	mm (in.)	19,3 (0.76)	
Driver displacement volume	(ft³)	2,8 (0.09)	

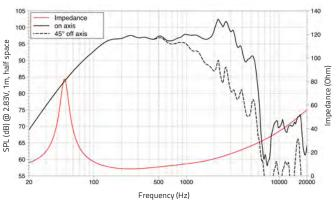
SMALL SIGNAL PARAMETERS

DC resistance	Re	Ohm	4.8
Resonance frequency	Fs	Hz	50
Moving mass	Mms	g (oz)	59 (2.08)
		0	
Compliance	Cms	mm/N	0,17
Force factor	BxL	N/A	18,2
Mechanical Q-factor	Qms		3,5
Electrical Q-factor	Qes		0,26
Total Q-factor	Qts		0,25
Equivalent air volume	Vas	l (ft³)	69 (2.44)
Voice coil Inductance	Le	mH	0,84
Diaphragm area	Sd	cm ² (in. ²)	531 (82.31)
Reference efficiency	Eta O	%	3

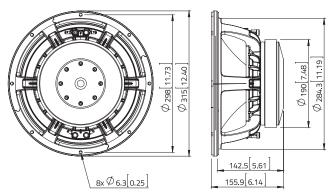
SHIPPING INFORMATION

Net weight	kg (lb.)	8,7 (19.2)
Multipack size (1)	mm	356 x 356 x 192
WxDxH	(in.)	(14 x 14 x 7.6)
Multipack weight	kg (lb.)	10,4 (22.8)

FREQUENCY RESPONSE



DIMENSIONS mm (in.)



(1) Program power is defined as 3 dB greater than AES Power. (2) Tested for two hours using a continuous, band-limited pink noise signal as per AES 2-1984 Rev. 2003. Loudspeaker tested in free air. (3) From T/S parameters, measured with Klippel DA LPM module. (4) The Xmax is calculated as: (Hvc - Hg)/2 + Hg/4. Hvc is the voice coil height and Hg the gap height. (5) The Xmech is calculated as: (Hvc - Hg)/2 + (Hg-2). Hvc is the voice coil height and Hg the gap height. (6) Thiele-Small parameters are measured after preconditioning: a) at 20°C- 22°C, 50% humidity for 2 hours; b) by Klippel LSI measurement.

All specifications subject to change without notice_B.a



Lavoce Italiana

sales@lavocespeakers.com sales.cn@lavocespeakers.com

12" WOOFER

FERRITE MAGNET ALUMINIUM BASKET DRIVER





- 3 INCH CCAW VOICE COIL
- 98 dB/SPL SENSITIVITY
- 1000 WATT PROGRAM POWER HANDLING
- FEM OPTIMIZED MOTOR AND SUSPENSIONS
- OPTIMIZED COOLING SYSTEM
- RESONANCE FREE AND HEAVY DUTY BASKET DESIGN
- ALUMINIUM DEMODULATING RING

GENERAL SPECIFICATIONS

Nominal diameter	mm (in.)	300 (12)	
Nominal impedance	Ω	8	
Minimum impedance	Ω	5,6	
Program power (1)	W	1000	
AES Power rating (2)	W	500	
Sensitivity (3)	dB	98	
Frequency range	Hz	65 ÷ 3000	
Voice coil diameter	mm (in.)	75 (3)	
Chassis material	Aluminium		
Magnet material	Ferrite		
Magnet dimensions	mm 190 x 95 x 25		
OD x ID x h	(in.)	(7.48 x 3.74 x 0.98)	
Coil material	CCAW		
Former material	Glass fiber		
Cone material	Water Proof Treated Non Pressed Paper		
Surround material	Polycotton		
Xmax (4)	mm (in.) 7,5 (0.3)		
Xmech (5)	mm (in.)	13 (0.51)	
Gap height	mm (in.)	10 (0.39)	
Voice coil winding height	mm (in.)	20 (0.79)	
Driver displacement volume	l (ft³)	2,8 (0.1)	

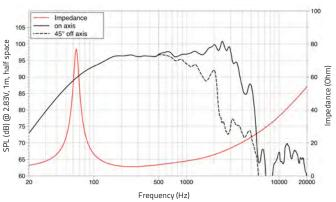
SMALL SIGNAL PARAMETERS

	1	1	1
DC resistance	Re	Ohm	4,8
Resonance frequency	Fs	Hz	65
Moving mass	Mms	g (oz)	63 (2.22)
Compliance	Cms	mm/N	0,10
Force factor	BxL	N/A	17,0
Mechanical Q-factor	Qms		6,3
Electrical Q-factor	Qes		0,42
Total Q-factor	Qts		0,39
Equivalent air volume	Vas	(ft³)	42 (1.48)
Voice coil Inductance	Le	mH	0,74
Diaphragm area	Sd	cm ² (in. ²)	531 (82.31)
Reference efficiency	Eta O	%	2,30

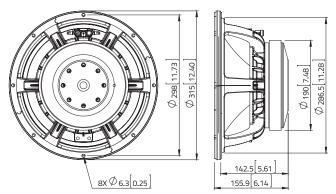
SHIPPING INFORMATION

Net weight	kg (lb.)	8,6 (18.9)
Multipack size (1)	mm	356 x 356 x 192
WxDxH	(in.)	(14 x 14 x 7.6)
Multipack weight	kg (lb.)	10,2 (22.5)

FREQUENCY RESPONSE



DIMENSIONS mm (in.)



(1) Program power is defined as 3 dB greater than AES Power. (2) Tested for two hours using a continuous, band-limited pink noise signal as per AES 2-1984 Rev. 2003. Loudspeaker tested in free air. (3) From T/S parameters, measured with Klippel DA LPM module. (4) The Xmax is calculated as: (Hvc - Hg)/2+ Hg/4. Hvc is the voice coil height and Hg the gap height. (5) The Xmeth is calculated as: (Hvc - Hg)/2+(Hg-2). Hvc is the voice coil height and Hg the gap height. (6) Thiele-Small parameters are measured after preconditioning: a) at 20°C- 22°C, 50% humidity for 2 hours; b) by Klippel LSI measurement.

All specifications subject to change without notice_B.a



Lavoce

12" WOOFER

FERRITE MAGNET ALUMINIUM BASKET DRIVER



- 3 INCH CCAW VOICE COIL
- 99 dB/SPL SENSITIVITY
- 1000 WATT PROGRAM POWER HANDLING
- FEM OPTIMIZED MOTOR AND SUSPENSIONS
- OPTIMIZED COOLING SYSTEM
- RESONANCE FREE AND HEAVY DUTY BASKET DESIGN
- ALUMINIUM DEMODULATING RING

GENERAL SPECIFICATIONS

Nominal diameter	mm (in.)	300 (12)	
Nominal impedance	Ω 8		
Minimum impedance	Ω 6,0		
Program power (1)	W	1000	
AES Power rating (2)	W	500	
Sensitivity (3)	dB	99	
Frequency range	Hz	45 ÷ 3000	
Voice coil diameter	mm (in.)	75 (3)	
Chassis material	Aluminium		
Magnet material	Ferrite		
Magnet dimensions	mm 200 x 95 x 25		
OD x ID x h	(in.)	(7.87 x 3.74 x 0.98)	
Coil material	CCAW		
Former material	Glass Fiber		
Cone material	Water Proc	of Treated Non Pressed Paper	
Surround material	Polycottor	1	
Xmax (4)	mm (in.) 4,6 (0.18)		
Xmech (5)	mm (in.)	10,1 (0.4)	
Gap height	mm (in.)	10 (0.39)	
Voice coil winding height	mm (in.)	14,2 (0.56)	
Driver displacement volume	(ft³)	2,8 (0.1)	

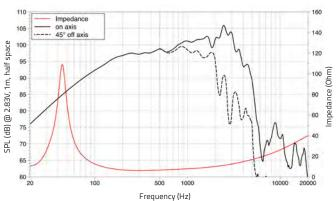
SMALL SIGNAL PARAMETERS

DC resistance	Re	Ohm	5,2
Resonance frequency	Fs	Hz	45
Moving mass	Mms	g (oz)	57 (2.01)
Compliance	Cms	mm/N	0,20
Force factor	BxL	N/A	18,3
Mechanical Q-factor	Qms		5,2
Electrical Q-factor	Qes		0,26
Total Q-factor	Qts		0,25
Equivalent air volume	Vas	(ft³)	80,0
Voice coil Inductance	Le	mH	0,47
Diaphragm area	Sd	cm ² (in. ²)	531 (82.3)
Reference efficiency	Eta O	%	3,05

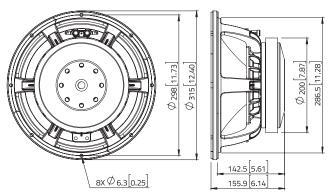
SHIPPING INFORMATION

Net weight	kg (lb.)	8,9 (19.6)
Multipack size (1)	mm	356 x 356 x 192
WxDxH	(in.)	(14 x 14 x 7.6)
Multipack weight	kg (lb.)	10,6 (23.4)

FREQUENCY RESPONSE



DIMENSIONS mm (in.)



(1) Program power is defined as 3 dB greater than AES Power. (2) Tested for two hours using a continuous, band-limited pink noise signal as per AES 2-1984 Rev. 2003. Loudspeaker tested in free air. (3) From T/S parameters, measured with Klippel DA LPM module. (4) The Xmax is calculated as: (Hvc - Hg)/2+ Hg/4. Hvc is the voice coil height and Hg the gap height. (5) The Xmeth is calculated as: (Hvc - Hg)/2+(Hg-2). Hvc is the voice coil height and Hg the gap height. (6) Thiele-Small parameters are measured after preconditioning: a) at 20°C- 22°C, 50% humidity for 2 hours; b) by Klippel LSI measurement.

All specifications subject to change without notice_B.a



Lavoce Italiana

Lavoce

12" WOOFER

FERRITE MAGNET ALUMINIUM BASKET DRIVER



- 3 INCH CCAW VOICE COIL
- 99 dB/SPL SENSITIVITY
- 1000 WATT PROGRAM POWER HANDLING
- FEM OPTIMIZED MOTOR AND SUSPENSIONS
- OPTIMIZED COOLING SYSTEM
- RESONANCE FREE AND HEAVY DUTY BASKET DESIGN
- TRIPLE ROLL SURROUND

GENERAL SPECIFICATIONS

Nominal diameter	mm (in.)	300 (12)	
Nominal impedance	Ω 8		
Minimum impedance	Ω	5,8	
Program power (1)	W	1000	
AES Power rating (2)	W	500	
Sensitivity (3)	dB	99	
Frequency range	Hz	50 ÷ 3000	
Voice coil diameter	mm (in.)	75 (3)	
Chassis material	Aluminium		
Magnet material	Ferrite		
Magnet dimensions	mm 190 x 95 x 25		
OD x ID x h	(in.)	(7.48 x 3.74 x 0.98)	
Coil material	CCAW		
Former material	Glass Fiber		
Cone material	Water Proc	of Treated Non Pressed Paper	
Surround material	Polycotton		
Xmax (4)	mm (in.) 9,8 (0.39)		
Xmech (5)	mm (in.)	15,3 (0.6)	
Gap height	mm (in.)	10 (0.39)	
Voice coil winding height	mm (in.)	24,5 (0.96)	
Driver displacement volume	(ft³)	2,8 (0.09)	

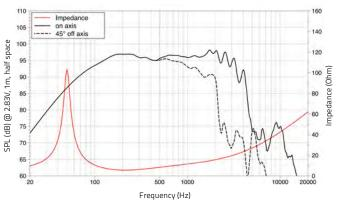
SMALL SIGNAL PARAMETERS

DC resistance	Re	Ohm	4,6
Resonance frequency	Fs	Hz	50
Moving mass	Mms	g (oz)	66 (2.33)
Compliance	Cms	mm/N	0,15
Force factor	BxL	N/A	17,8
Mechanical Q-factor	Qms		6,6
Electrical Q-factor	Qes		0,30
Total Q-factor	Qts		0,29
Equivalent air volume	Vas	l (ft³)	70,0
Voice coil Inductance	Le	mH	0,9
Diaphragm area	Sd	cm ² (in. ²)	556 (86.18)
Reference efficiency	Eta O	%	2,68

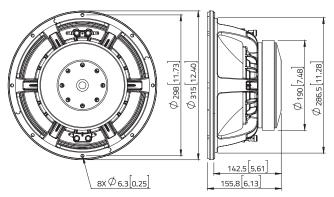
SHIPPING INFORMATION

Net weight	kg (lb.)	8,9 (19.6)
Multipack size (1)	mm	356 x 356 x 192
WxDxH	(in.)	(14 x 14 x 7.6)
Multipack weight	kg (lb.)	10,6 (23.4)

FREQUENCY RESPONSE



DIMENSIONS mm (in.)



(1) Program power is defined as 3 dB greater than AES Power. (2) Tested for two hours using a continuous, band-limited pink noise signal as per AES 2-1984 Rev. 2003. Loudspeaker tested in free air. (3) From T/S parameters, measured with Klippel DA LPM module. (4) The Xmax is calculated as: (Hvc - Hg)/2+ Hg/4. Hvc is the voice coil height and Hg the gap height. (5) The Xmeth is calculated as: (Hvc - Hg)/2+(Hg-2). Hvc is the voice coil height and Hg the gap height. (6) Thiele-Small parameters are measured after preconditioning: a) at 20°C- 22°C, 50% humidity for 2 hours; b) by Klippel LSI measurement.

All specifications subject to change without notice_B.a



Lavoce Italiana

WAF124.01

12" WOOFER

FERRITE MAGNET ALUMINIUM BASKET DRIVER





- 4 INCH COPPER VOICE COIL
- 95 dB/SPL SENSITIVITY
- 2000 WATT PROGRAM POWER HANDLING
- FEM OPTIMIZED MOTOR AND SUSPENSIONS
- OPTIMIZED COOLING SYSTEM
- ALUMINIUM DEMODULATING RING
- DOUBLE SILICON SPIDER
- RESONANCE FREE AND HEAVY DUTY BASKET DESIGN
- TRIPLE ROLL SURROUND

GENERAL SPECIFICATIONS

Nominal diameter	mm (in.)	300 (12)	
Nominal impedance	Ω	8	
Minimum impedance	Ω	6,7	
Program power (1)	W	2000	
AES Power rating (2)	W	1000	
Sensitivity (3)	dB	95	
Frequency range	Hz	40 ÷ 1000	
Voice coil diameter	mm (in.)	100 (4)	
Chassis material	Aluminium		
Magnet material	Ferrite		
Magnet dimensions	mm	220 x 120 x 25	
OD x ID x h	(in.)	(8.66 x 4.72 x 0.98)	
Coil material	Copper		
Former material	Glass fiber		
Cone material	Water Proof Treated Paper		
Surround material	Polycotton		
Xmax (4)	mm (in.) 9 (0.35)		
Xmech (5)	mm (in.)	16 (0.63)	
Gap height	mm (in.)	12 (0.47)	
Voice coil winding height	mm (in.)	24 (0.94)	
Driver displacement volume	(ft³)	3,2 (0.11)	

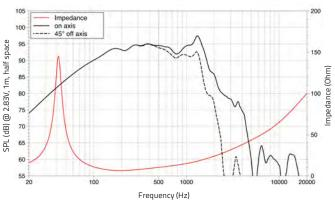
SMALL SIGNAL PARAMETERS

DC resistance	Re	Ohm	5,1
Resonance frequency	Fs	Hz	42
Moving mass	Mms	g (oz)	120 (4.23)
Compliance	Cms	mm/N	0,11
Force factor	BxL	N/A	26,4
Mechanical Q-factor	Qms		6,3
Electrical Q-factor	Qes		0,23
Total Q-factor	Qts		0,22
Equivalent air volume	Vas	(ft³)	49 (1.73)
Voice coil Inductance	Le	mH	1,7
Diaphragm area	Sd	cm² (in.²)	540 (83.7)
Reference efficiency	Eta O	%	1,4

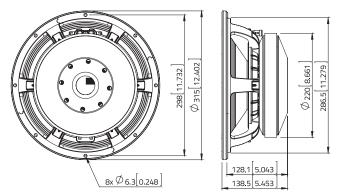
SHIPPING INFORMATION

Net weight	kg (lb.)	12,1 (26.6)
Multipack size (1)	mm	356 x 356 x 192
WxDxH	(in.)	(14 x 14 x 7.6)
Multipack weight	kg (lb.)	13,4 (29.5)

FREQUENCY RESPONSE



DIMENSIONS mm (in.)



(1) Program power is defined as 3 dB greater than AES Power. (2) Tested for two hours using a continuous, band-limited pink noise signal as per AES 2-1984 Rev. 2003. Loudspeaker tested in free air. (3) From T/S parameters, measured with Klippel DA LPM module. (4) The Xmax is calculated as: (Hvc - Hg)/2+ Hg/4. Hvc is the voice coil height and Hg the gap height. (5) The Xmeth is calculated as: (Hvc - Hg)/2+(Hg-2). Hvc is the voice coil height and Hg the gap height. (6) Thiele-Small parameters are measured after preconditioning: a) at 20°C- 22°C, 50% humidity for 2 hours; b) by Klippel LSI measurement.

All specifications subject to change without notice_B.a



Lavoce Italiana

WSF152.02

15" WOOFER

FERRITE MAGNET STEEL BASKET DRIVER



- 2 INCH COPPER VOICE COIL
- 98 dB/SPL SENSITIVITY
- 400 WATT PROGRAM POWER HANDLING
- FEM OPTIMIZED MOTOR AND SUSPENSIONS
- RESONANCE FREE AND HEAVY DUTY BASKET DESIGN
- TRIPLE ROLL SURROUND

GENERAL SPECIFICATIONS

Nominal diameter	mm (in.)	380 (15)	
Nominal impedance	Ω	8	
Minimum impedance	Ω	5,9	
Program power (1)	W	400	
AES Power rating (2)	W	200	
Sensitivity (3)	dB	98	
Frequency range	Hz	40 ÷ 3000	
Voice coil diameter	mm (in.)	51 (2)	
Chassis material	Steel		
Magnet material	Ferrite		
Magnet dimensions	mm	140 x 60 x 17	
OD x ID x h	(in.)	(5.5 x 2.36 x 0.7)	
Coil material	Copper		
Former material	Glass Fiber		
Cone material	Water Pro	of Treated Paper	
Surround material	Polycotton		
Xmax (4)	mm (in.) 4,3 (0.17)		
Xmech (5)	mm (in.)	8,3 (0.33)	
Gap height	mm (in.)	8 (0.31)	
Voice coil winding height	mm (in.)	12,6 (0.5)	
Driver displacement volume	(ft³)	3,6 (0.12)	

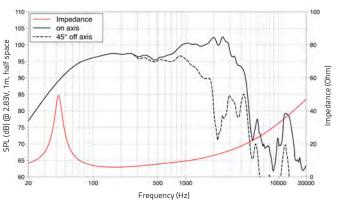
SMALL SIGNAL PARAMETERS

DC resistance	Re	Ohm	5,3
Resonance frequency	Fs	Hz	43
Moving mass	Mms	g (oz)	69,2 (2.44)
Compliance	Cms	mm/N	0,20
Force factor	BxL	N/A	12,8
Mechanical Q-factor	Qms		4,9
Electrical Q-factor	Qes		0,59
Total Q-factor	Qts		0,53
Equivalent air volume	Vas	l (ft³)	210 (7.42)
Voice coil Inductance	Le	mH	0,63
Diaphragm area	Sd	cm ² (in. ²)	855 (132.53)
Reference efficiency	Eta O	%	2,60

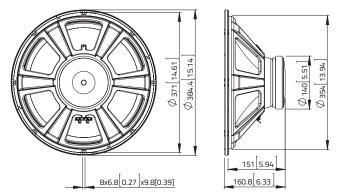
SHIPPING INFORMATION

Net weight	kg (lb.)	4,1 (9)
Multipack size (1)	mm	438 x 438 x 204
WxDxH	(in.)	(17.2 x 17.2 x 8)
Multipack weight	kg (lb.)	6,3 (13.8)

FREQUENCY RESPONSE



DIMENSIONS mm (in.)



Program power is defined as 3 dB greater than AES Power. (2) Tested for two hours using a continuous, band-limited pink noise signal as per AES 2-1984 Rev. 2003. Loudspeaker tested in free air. (3) From T/S parameters, measured with Klippel DA LPM module. (4) The Xmax is calculated as: (Hvc - Hg)/2+ Hg/4. Hvc is the voice coil height and Hg the gap height. (5) The Xmech is calculated as: (Hvc - Hg)/2+ (Hg-2). Hvc is the voice coil height and Hg the gap height. (6) Thiele-Small parameters are measured after preconditioning: a) at 20°C- 22°C, 50% humidity for 2 hours; b) by Klippel LSI measurement.

All specifications subject to change without notice_B.a



WSF152.50

Lavoce

15" WOOFER

FERRITE MAGNET STEEL BASKET DRIVER

- 2.5 INCH COPPER VOICE COIL - 500 WATT PROGRAM POWER HANDLING
- FEM OPTIMIZED MOTOR AND SUSPENSIONS
- RESONANCE FREE AND HEAVY DUTY BASKET DESIGN
- TRIPLE ROLL SURROUND

- 97,5 dB/SPL SENSITIVITY

GENERAL SPECIFICATIONS

Nominal diameter	mm (in.)	380 (15)	
Nominal impedance	Ω	8	
Minimum impedance	Ω	6,2	
Program power (1)	W	500	
AES Power rating (2)	W	250	
Sensitivity (3)	dB	97,5	
Frequency range	Hz	45 ÷ 3000	
Voice coil diameter	mm (in.)	65 (2,5)	
Chassis material	Steel		
Magnet material	Ferrite		
Magnet dimensions	mm	160 x 70 x 20	
OD x ID x h	(in.)	(6.3 x 2.76 x 0.79)	
Coil material	Copper		
Former material	Glass fiber		
Cone material	Water Pro	of Treated Paper	
Surround material	Polycotton		
Xmax (4)	mm (in.)	4,7 (0.18)	
Xmech (5)	mm (in.)	8,8 (0.35)	
Gap height	mm (in.)	8,2 (0.32)	
Voice coil winding height	mm (in.)	13,4 (0.53)	
Driver displacement volume	l (ft³)	3,8 (0.13)	

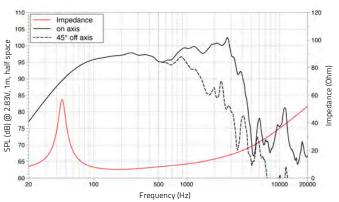
SMALL SIGNAL PARAMETERS

DC resistance	Re	Ohm	5,6
Resonance frequency	Fs	Hz	46
Moving mass	Mms	g (oz)	90,3 (3.19)
Compliance	Cms	mm/N	0,13
Force factor	BxL	N/A	16,2
Mechanical Q-factor	Qms		5,1
Electrical Q-factor	Qes		0,56
Total Q-factor	Qts		0,50
Equivalent air volume	Vas	l (ft³)	137 (4.84)
Voice coil Inductance	Le	mH	0,77
Diaphragm area	Sd	cm ² (in. ²)	855 (132.53)
Reference efficiency	Eta O	%	2,20

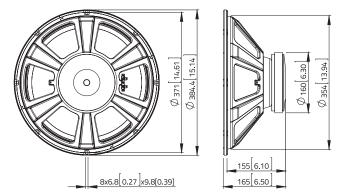
SHIPPING INFORMATION

Net weight	kg (lb.)	5,4 (11.8)
Multipack size (1)	mm	438 x 438 x 204
WxDxH	(in.)	(17.2 x 17.2 x 8)
Multipack weight	kg (lb.)	7,5 (16.6)

FREQUENCY RESPONSE



DIMENSIONS mm (in.)



(1) Program power is defined as 3 dB greater than AES Power. (2) Tested for two hours using a continuous, band-limited pink noise signal as per AES 2-1984 Rev. 2003. Loudspeaker tested in free air. (3) From T/S parameters, measured with Klippel DA LPM module. (4) The Xmax is calculated as: (Hvc - Hg)/2 + Hg/4. Hvc is the voice coil height and Hg the gap height. (5) The Xmech is calculated as: (Hvc - Hg)/2 + (Hg-2). Hvc is the voice coil height and Hg the gap height. (6) Thiele-Small parameters are measured after preconditioning: a) at 20°C- 22°C, 50% humidity for 2 hours; b) by Klippel LSI measurement.

All specifications subject to change without notice_B.a



Lavoce Italiana

SSF153.00

15" SUBWOOFER

FERRITE MAGNET STEEL BASKET DRIVER



- 3 INCH COPPER VOICE COIL
- 98 dB/SPL SENSITIVITY
- 800 WATT PROGRAM POWER HANDLING
- FEM OPTIMIZED MOTOR AND SUSPENSIONS
- RESONANCE FREE AND HEAVY DUTY BASKET DESIGN
- TRIPLE ROLL SURROUND

GENERAL SPECIFICATIONS

Nominal diameter	mm (in.)	380 (15)	
Nominal impedance	Ω	8	
Minimum impedance	Ω	6,0	
Program power (1)	W	800	
AES Power rating (2)	W	400	
Sensitivity (3)	dB	98	
Frequency range	Hz	45 ÷ 2000	
Voice coil diameter	mm (in.)	75 (3)	
Chassis material	Steel		
Magnet material	Ferrite		
Magnet dimensions	mm	190 x 85 x 20	
OD x ID x h	(in.)	(7.48 x 3.35 x 0.79)	
Coil material	Copper		
Former material	Glass Fiber		
Cone material	Water Proof Treated Paper		
Surround material	Polycotton		
Xmax (4)	mm (in.)	6,7 (0.26)	
Xmech (5)	mm (in.)	12,6 (0.49)	
Gap height	mm (in.)	10,5 (0.41)	
Voice coil winding height	mm (in.)	18,6 (0.73)	
Driver displacement volume	(ft³)	4,1 (0.14)	

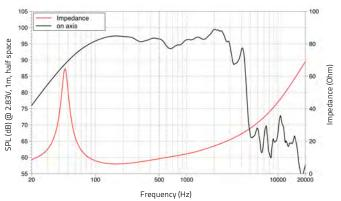
SMALL SIGNAL PARAMETERS

	1	1	1
DC resistance	Re	Ohm	5,0
Resonance frequency	Fs	Hz	47
Moving mass	Mms	g (oz)	103,7 (3.66)
Compliance	Cms	mm/N	0,11
Force factor	BxL	N/A	18,6
Mechanical Q-factor	Qms		5,2
Electrical Q-factor	Qes		0,44
Total Q-factor	Qts		0,40
Equivalent air volume	Vas	l (ft³)	117 (4.13)
Voice coil Inductance	Le	mH	1,00
Diaphragm area	Sd	cm ² (in. ²)	855 (132.53)
Reference efficiency	Eta O	%	2,50

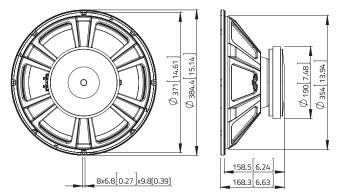
SHIPPING INFORMATION

Net weight	kg (lb.)	8,5 (18.8)
Multipack size (1)	mm	438 x 438 x 212
WxDxH	(in.)	(17.2 x 17.2 x 8.3)
Multipack weight	kg (lb.)	10,7 (23.5)

FREQUENCY RESPONSE



DIMENSIONS mm (in.)



Program power is defined as 3 dB greater than AES Power. (2) Tested for two hours using a continuous, band-limited pink noise signal as per AES 2-1984 Rev. 2003. Loudspeaker tested in free air. (3) From T/S parameters, measured with Klippel DA LPM module. (4) The Xmax is calculated as: (Hvc - Hg)/2+ Hg/4. Hvc is the voice coil height and Hg the gap height. (5) The Xmech is calculated as: (Hvc - Hg)/2+ (Hg-2). Hvc is the voice coil height and Hg the gap height. (6) Thiele-Small parameters are measured after preconditioning: a) at 20°C- 22°C, 50% humidity for 2 hours; b) by Klippel LSI measurement.

All specifications subject to change without notice_B.a



WXF15.350

Lavoce

15" WOOFER

FERRITE MAGNET ALUMINIUM BASKET DRIVER

- 3 INCH CCAW VOICE COIL
- 99 dB/SPL SENSITIVITY
- 700 WATT PROGRAM POWER HANDLING
- FEM OPTIMIZED MOTOR AND SUSPENSIONS
- OPTIMIZED COOLING SYSTEM
- RESONANCE FREE AND HEAVY DUTY BASKET DESIGN
- TRIPLE ROLL SURROUND

GENERAL SPECIFICATIONS

Nominal diameter	mm (in.)	380 (15)	
Nominal impedance	Ω 8		
Minimum impedance	Ω	7	
Program power (1)	W	700	
AES Power rating (2)	W	350	
Sensitivity (3)	dB	99	
Frequency range	Hz	50 ÷ 3000	
Voice coil diameter	mm (in.)	75 (3)	
Chassis material	Aluminium		
Magnet material	Ferrite		
Magnet dimensions	mm 190 x 82 x 20		
OD x ID x h	(in.)	(7.48 x 3.23 x 0.79)	
Coil material	CCAW		
Former material	Glass Fiber		
Cone material	Water Proof Treated Paper		
Surround material	Polycotton		
Xmax (4)	mm (in.)	6,1 (0.24)	
Xmech (5)	mm (in.)	11,5 (0.45)	
Gap height	mm (in.)	9,8 (0.39)	
Voice coil winding height	mm (in.)	17,1 (0.67)	
Driver displacement volume	(ft³)	4,3 (0.15)	

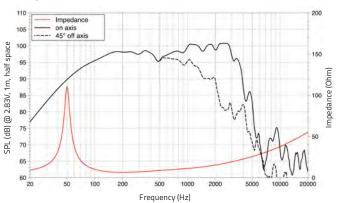
SMALL SIGNAL PARAMETERS

DC resistance	Re	Ohm	5,5
Resonance frequency	Fs	Hz	50
Moving mass	Mms	g (oz)	85 (3)
Compliance	Cms	mm/N	0,11
Force factor	BxL	N/A	19,3
Mechanical Q-factor	Qms		7,6
Electrical Q-factor	Qes		0,4
Total Q-factor	Qts		0,4
Equivalent air volume	Vas	l (ft³)	118
Voice coil Inductance	Le	mH	0,9
Diaphragm area	Sd	cm ² (in. ²)	855 (132.5)
Reference efficiency	Eta O	%	3,76

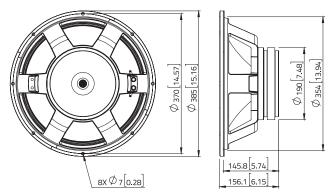
SHIPPING INFORMATION

Net weight	kg (lb.)	8 (17.6)
Multipack size (1)	mm	438 x 438 x 191
WxDxH	(in.)	(17.2 x 17.2 x 7.5)
Multipack weight	kg (lb.)	10 (22)

FREQUENCY RESPONCE



DIMENSIONS mm (in.)



(1) Program power is defined as 3 dB greater than AES Power. (2) Tested for two hours using a continuous, band-limited pink noise signal as per AES 2-1984 Rev. 2003. Loudspeaker tested in free air. (3) From T/S parameters, measured with Klippel DA LPM module. (4) The Xmax is calculated as: (Hvc - Hg)/2+ Hg/4. Hvc is the voice coil height and Hg the gap height. (5) The Xmeth is calculated as: (Hvc - Hg)/2+(Hg-2). Hvc is the voice coil height and Hg the gap height. (6) Thiele-Small parameters are measured after preconditioning: a) at 20°C- 22°C, 50% humidity for 2 hours; b) by Klippel LSI measurement.

All specifications subject to change without notice_B.a



Lavoce Italiana

WAF153.00

Lavoce

15" WOOFER

FERRITE MAGNET ALUMINIUM BASKET DRIVER

- 3 INCH CCAW VOICE COIL
- 99 dB/SPL SENSITIVITY
- 1000 WATT PROGRAM POWER HANDLING
- FEM OPTIMIZED MOTOR AND SUSPENSIONS
- OPTIMIZED COOLING SYSTEM
- RESONANCE FREE AND HEAVY DUTY BASKET DESIGN

GENERAL SPECIFICATIONS

Nominal diameter	mm (in.)	380 (15)	
Nominal impedance	Ω	8	
Minimum impedance	Ω	5,5	
Program power (1)	W	1000	
AES Power rating (2)	W	500	
Sensitivity (3)	dB	99	
Frequency range	Hz	40 ÷ 3000	
Voice coil diameter	mm (in.)	75 (3)	
Chassis material	Aluminium		
Magnet material	Ferrite		
Magnet dimensions	mm	190 x 95 x 25	
OD x ID x h	(in.)	(7.48 x 3.74 x 0.98)	
Coil material	CCAW		
Former material	Glass fiber		
Cone material	Water Pro	of Treated Paper	
Surround material	Polycotton		
Xmax (4)	mm (in.)	7 (0.28)	
Xmech (5)	mm (in.)	12,5 (0.49)	
Gap height	mm (in.)	10 (0.39)	
Voice coil winding height	mm (in.)	19 (0.75)	
Driver displacement volume	(ft³)	4,8 (0.17)	

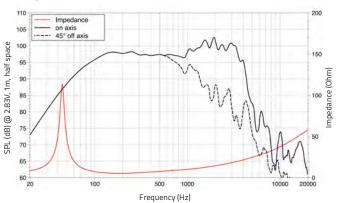
SMALL SIGNAL PARAMETERS

DC resistance	Re	Ohm	4.7
Resonance frequency	Fs	Hz	43
Moving mass	Mms	g (oz)	99 (3.49)
Compliance	Cms	mm/N	0,14
Force factor	BxL	N/A	17,8
Mechanical Q-factor	Qms		9,0
Electrical Q-factor	Qes		0,39
Total Q-factor	Qts		0,37
Equivalent air volume	Vas	l (ft³)	146 (5.16)
Voice coil Inductance	Le	mH	0,90
Diaphragm area	Sd	cm ² (in. ²)	855 (132.53)
Reference efficiency	Eta O	%	2,80

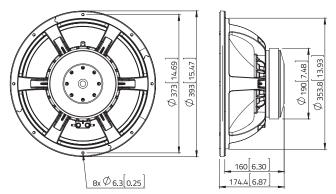
SHIPPING INFORMATION

Net weight	kg (lb.)	9,4 (20.7)
Multipack size (1)	mm	452 x 452 x 204
WxDxH	(in.)	(17.8 x 17.8x 8)
Multipack weight	kg (lb.)	11,6 (25.5)

FREQUENCY RESPONSE



DIMENSIONS mm (in.)



(1) Program power is defined as 3 dB greater than AES Power. (2) Tested for two hours using a continuous, band-limited pink noise signal as per AES 2-1984 Rev. 2003. Loudspeaker tested in free air. (3) From T/S parameters, measured with Klippel DA LPM module. (4) The Xmax is calculated as: (Hvc - Hg)/2+ Hg/4. Hvc is the voice coil height and Hg the gap height. (5) The Xmeth is calculated as: (Hvc - Hg)/2+(Hg-2). Hvc is the voice coil height and Hg the gap height. (6) Thiele-Small parameters are measured after preconditioning: a) at 20°C- 22°C, 50% humidity for 2 hours; b) by Klippel LSI measurement.

All specifications subject to change without notice_B.a



Lavoce Italiana

WXF15.800

Lavoce

15" WOOFER

FERRITE MAGNET ALUMINIUM BASKET DRIVER



- 4 INCH EDGEWOUND CCA VOICE COIL
- 98 dB/SPL SENSITIVITY
- 1600 WATT PROGRAM POWER HANDLING
- FEM OPTIMIZED MOTOR AND SUSPENSIONS
- OPTIMIZED COOLING SYSTEM
- ALUMINIUM DEMODULATING RING
- RESONANCE FREE AND HEAVY DUTY BASKET DESIGN
- TRIPLE ROLL SURROUND

GENERAL SPECIFICATIONS

Nominal diameter	mm (in.)	380 (15)	
Nominal impedance	Ω	8	
Minimum impedance	Ω	6	
Program power (1)	W	1600	
AES Power rating (2)	W	800	
Sensitivity (3)	dB	98	
Frequency range	Hz	40 ÷ 2000	
Voice coil diameter	mm (in.)	100 (4)	
Chassis material	Aluminium		
Magnet material	Ferrite		
Magnet dimensions	mm	220 x 110 x 20	
OD x ID x h	(in.)	(8.66 x 4.33 x 0.79)	
Coil material	Edgewound CCA		
Former material	Glass Fiber		
Cone material	Non Pressed Paper		
Surround material	Polycottor	1	
Xmax (4)	mm (in.)	7,7 (0.3)	
Xmech (5)	mm (in.)	11,7 (0.46)	
Gap height	mm (in.)	8 (0.31)	
Voice coil winding height	mm (in.)	19,4 (0.76)	
Driver displacement volume	(ft³)	4,4 (0.15)	

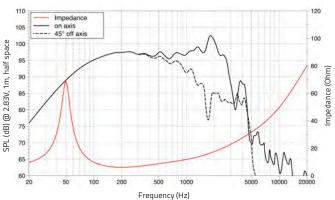
SMALL SIGNAL PARAMETERS

DC resistance	Re	Ohm	5,2
Resonance frequency	Fs	Hz	50
Moving mass	Mms	g (oz)	130 (4.59)
Compliance	Cms	mm/N	0,07
Force factor	BxL	N/A	22,8
Mechanical Q-factor	Qms		5,2
Electrical Q-factor	Qes		0,4
Total Q-factor	Qts		0,4
Equivalent air volume	Vas	(ft³)	78
Voice coil Inductance	Le	mH	1
Diaphragm area	Sd	cm² (in.²)	855 (132.5)
Reference efficiency	Eta O	%	2,37

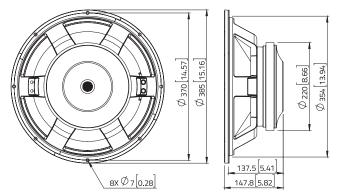
SHIPPING INFORMATION

Net weight	kg (lb.)	10,4 (22.9)
Multipack size (1)	mm	438 x 438 x 191
WxDxH	(in.)	(17.2 x 17.2 x 7.5)
Multipack weight	kg (lb.)	12,4 (27.3)

FREQUENCY RESPONCE



DIMENSIONS mm (in.)



Program power is defined as 3 dB greater than AES Power. (2) Tested for two hours using a continuous, band-limited pink noise signal as per AES 2-1984 Rev. 2003. Loudspeaker tested in free air. (3) From T/S parameters, measured with Klippel DA LPM module. (4) The Xmax is calculated as: (Hvc - Hg)/2+ Hg/4. Hvc is the voice coil height and Hg the gap height. (5) The Xmech is calculated as: (Hvc - Hg)/2+ (Hg-2). Hvc is the voice coil height and Hg the gap height. (6) Thiele-Small parameters are measured after preconditioning: a) at 20°C- 22°C, 50% humidity for 2 hours; b) by Klippel LSI measurement.

All specifications subject to change without notice_B.a



Lavoce Italiana

sales@lavocespeakers.com sales.cn@lavocespeakers.com

WAF154.02

Lavoce

15" SUBWOOFER FERRITE MAGNET

ALUMINIUM BASKET DRIVER



- 4 INCH COPPER VOICE COIL
- 96 dB/SPL SENSITIVITY
- 2000 WATT PROGRAM POWER HANDLING
- FEM OPTIMIZED MOTOR AND SUSPENSIONS
- DOUBLE SILICON SPIDER
- RESONANCE FREE AND HEAVY DUTY BASKET DESIGN
- TRIPLE ROLL SURROUND

GENERAL SPECIFICATIONS

	(;)	202 (15)	
Nominal diameter	mm (in.)	380 (15)	
Nominal impedance	Ω	8	
Minimum impedance	Ω	7,3	
Program power (1)	W	2000	
AES Power rating (2)	W	1000	
Sensitivity (3)	dB	96	
Frequency range	Hz	40 ÷ 1000	
Voice coil diameter	mm (in.)	100 (4)	
Chassis material	Aluminium		
Magnet material	Ferrite		
Magnet dimensions	mm	200 x 110 x 22	
OD x ID x h	(in.)	(7.87 x 4.33 x 0.87)	
Coil material	Copper		
Former material	Glass Fiber		
Cone material	Water Pro	of Treated Paper	
Surround material	Polycottor	1	
Xmax (4)	mm (in.)	7,9 (0.31)	
Xmech (5)	mm (in.)	13,8 (0.54)	
Gap height	mm (in.)	10,5 (0.41)	
Voice coil winding height	mm (in.)	21 (0.83)	
Driver displacement volume	l (ft³)	4,6 (0.16)	

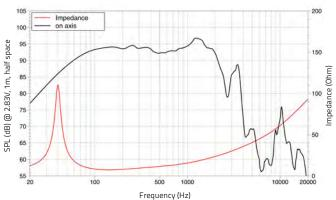
SMALL SIGNAL PARAMETERS

DC resistance	Re	Ohm	6
Resonance frequency	Fs	Hz	40
Moving mass	Mms	g (oz)	148,8 (5.25)
Compliance	Cms	mm/N	0,10
Force factor	BxL	N/A	23,1
Mechanical Q-factor	Qms		7,2
Electrical Q-factor	Qes		0,42
Total Q-factor	Qts		0,39
Equivalent air volume	Vas	l (ft³)	131 (4.63)
Voice coil Inductance	Le	mH	1,70
Diaphragm area	Sd	cm² (in.²)	830 (128.65)
Reference efficiency	Eta O	%	1,5

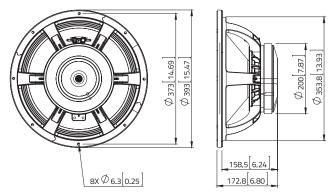
SHIPPING INFORMATION

Net weight	kg (lb.)	10,2 (22.5)
Multipack size (1)	mm	438 x 438 x 218
WxDxH	(in.)	(17.2 x 17.2 x 8.6)
Multipack weight	kg (lb.)	12,5 (27.6)

FREQUENCY RESPONSE



DIMENSIONS mm (in.)



(1) Program power is defined as 3 dB greater than AES Power. (2) Tested for two hours using a continuous, band-limited pink noise signal as per AES 2-1984 Rev. 2003. Loudspeaker tested in free air. (3) From T/S parameters, measured with Klippel DA LPM module. (4) The Xmax is calculated as: (Hvc - Hg)/2 + Hg/4. Hvc is the voice coil height and Hg the gap height. (5) The Xmech is calculated as: (Hvc - Hg)/2 + (Hg-2). Hvc is the voice coil height and Hg the gap height. (6) Thiele-Small parameters are measured after preconditioning: a) at 20°C- 22°C, 50% humidity for 2 hours; b) by Klippel LSI measurement.

All specifications subject to change without notice_B.a



Lavoce Italiana

WAF154.01

Lavoce

15" SUBWOOFER

FERRITE MAGNET ALUMINIUM BASKET DRIVER



- 4 INCH COPPER VOICE COIL - 97 dB/SPL SENSITIVITY
- 2000 W PROGRAM POWER HANDLING
- FEM OPTIMIZED MOTOR AND SUSPENSIONS
- OPTIMIZED COOLING SYSTEM
- ALUMINIUM DEMODULATING RING
- DOUBLE SILICON SPIDER
- RESONANCE FREE AND HEAVY DUTY BASKET DESIGN
- TRIPLE ROLL SURROUND

GENERAL SPECIFICATIONS

No sector of all and a sector of		200 (45)	
Nominal diameter	mm (in.)	380 (15)	
Nominal impedance	Ω	8	
Minimum impedance	Ω	6,8	
Program power (1)	W	2000	
AES Power rating (2)	W	1000	
Sensitivity (3)	dB	97	
Frequency range	Hz	40 ÷ 1000	
Voice coil diameter	mm (in.)	100 (4)	
Chassis material	Aluminium		
Magnet material	Ferrite		
Magnet dimensions	mm	220 x 120 x 25	
OD x ID x h	(in.)	(8.66 x 4.72 x 0.98)	
Coil material	Copper		
Former material	Glass fiber		
Cone material	Water Proof Treated Paper		
Surround material	Polycotton		
Xmax (4)	mm (in.)	10,3 (0.4)	
Xmech (5)	mm (in.)	17,3 (0.68)	
Gap height	mm (in.)	12 (0.47)	
Voice coil winding height	mm (in.)	26,5 (1.04)	
Driver displacement volume	(ft³)	5,4 (0.19)	

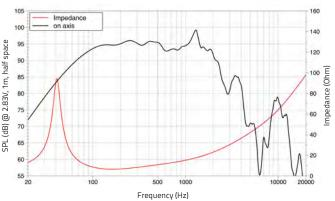
SMALL SIGNAL PARAMETERS

DC resistance	Re	Ohm	5,3
Resonance frequency	Fs	Hz	42
Moving mass	Mms	g (oz)	162,8 (5.74)
Compliance	Cms	mm/N	0,09
Force factor	BxL	N/A	26,3
Mechanical Q-factor	Qms		5,5
Electrical Q-factor	Qes		0,32
Total Q-factor	Qts		0,30
Equivalent air volume	Vas	l (ft³)	86 (3.04)
Voice coil Inductance	Le	mH	1,70
Diaphragm area	Sd	cm ² (in. ²)	830 (128.65)
Reference efficiency	Eta O	%	1,80

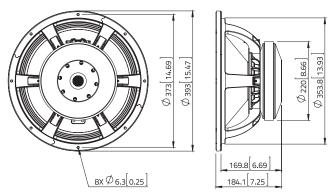
SHIPPING INFORMATION

Net weight	kg (lb.)	13,3 (29.2)
Multipack size (1)	mm	438 x 438 x 230
WxDxH	(in.)	(17.2 x 17.2x 9.1)
Multipack weight	kg (lb.)	15,3 (33.6)

FREQUENCY RESPONSE



DIMENSIONS mm (in.)



(1) Program power is defined as 3 dB greater than AES Power. (2) Tested for two hours using a continuous, band-limited pink noise signal as per AES 2-1984 Rev. 2003. Loudspeaker tested in free air. (3) From T/S parameters, measured with Klippel DA LPM module. (4) The Xmax is calculated as: (Hvc - Hg)/2+ Hg/4. Hvc is the voice coil height and Hg the gap height. (5) The Xmeth is calculated as: (Hvc - Hg)/2+(Hg-2). Hvc is the voice coil height and Hg the gap height. (6) Thiele-Small parameters are measured after preconditioning: a) at 20°C- 22°C, 50% humidity for 2 hours; b) by Klippel LSI measurement.

All specifications subject to change without notice_B.a



Lavoce Italiana

WAF154.00

Lavoce

15" SUBWOOFER

FERRITE MAGNET ALUMINIUM BASKET DRIVER



- 4 INCH COPPER VOICE COIL
- 96 dB/SPL SENSITIVITY
- 3000 W PROGRAM POWER HANDLING
- FEM OPTIMIZED FERRITE MOTOR AND SUSPENSIONS
- 43 mm (1.7 INCH) PEAK TO PEAK EXCURSION
- OPTIMIZED COOLING SYSTEM
- ALUMINIUM DEMODULATING RING
- DOUBLE SILICON SPIDER
- RESONANCE FREE AND HEAVY DUTY BASKET DESIGN
- TRIPLE ROLL SURROUND

GENERAL SPECIFICATIONS

Nominal diameter	mm (in.)	380 (15)	
	. ,	. ,	
Nominal impedance	Ω	8	
Minimum impedance	Ω	8	
Program power (1)	W	3000	
AES Power rating (2)	W	1500	
Sensitivity (3)	dB	96	
Frequency range	Hz	40 ÷ 1000	
Voice coil diameter	mm (in.)	100 (4)	
Chassis material	Aluminium		
Magnet material	Ferrite		
Magnet dimensions	mm	220 x 115 x 30	
OD x ID x h	(in.)	(8.66 x 4.53 x 1.18)	
Coil material	Copper		
Former material	Glass Fiber		
Cone material	Water Proof Treated Paper		
Surround material	Polycotton		
Xmax (4)	mm (in.) 12,1 (0.48)		
Xmech (5)	mm (in.)	21,4 (0.84)	
Gap height	mm (in.)	15 (0.59)	
Voice coil winding height	mm (in.)	31,7 (1.25)	
Driver displacement volume	(ft³)	5,4 (0.19)	

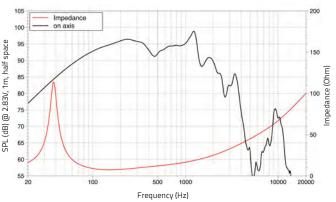
SMALL SIGNAL PARAMETERS

DC resistance	Re	Ohm	5,8
Resonance frequency	Fs	Hz	38
Moving mass	Mms	g (oz)	167 (5.89)
Compliance	Cms	mm/N	0,10
Force factor	BxL	N/A	27,3
Mechanical Q-factor	Qms		5,7
Electrical Q-factor	Qes		0,31
Total Q-factor	Qts		0,29
Equivalent air volume	Vas	l (ft³)	103 (3.64)
Voice coil Inductance	Le	mH	1,8
Diaphragm area	Sd	cm² (in.²)	830 (128.65)
Reference efficiency	Eta O	%	1,70

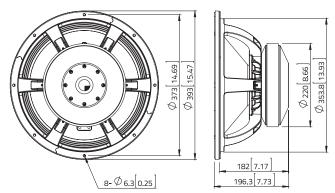
SHIPPING INFORMATION

Net weight	kg (lb.)	15,5 (34.1)
Multipack size (1)	mm	438 x 438 x 230
WxDxH	(in.)	(17.2 x 17.2x 9.1)
Multipack weight	kg (lb.)	17,8 (39.1)

FREQUENCY RESPONSE



DIMENSIONS mm (in.)



(1) Program power is defined as 3 dB greater than AES Power. (2) Tested for two hours using a continuous, band-limited pink noise signal as per AES 2-1984 Rev. 2003. Loudspeaker tested in free air. (3) From T/S parameters, measured with Klippel DA LPM module. (4) The Xmax is calculated as: (Hvc - Hg)/2+ Hg/4. Hvc is the voice coil height and Hg the gap height. (5) The Xmeth is calculated as: (Hvc - Hg)/2+(Hg-2). Hvc is the voice coil height and Hg the gap height. (6) Thiele-Small parameters are measured after preconditioning: a) at 20°C- 22°C, 50% humidity for 2 hours; b) by Klippel LSI measurement.

All specifications subject to change without notice_B.a



SSF184.00

18" SUBWOOFER

FERRITE MAGNET STEEL BASKET DRIVER

Lavoce



- 4 INCH COPPER VOICE COIL
- 97 dB/SPL SENSITIVITY
- 2000 WATT PROGRAM POWER HANDLING
- FEM OPTIMIZED MOTOR AND SUSPENSIONS
- OPTIMIZED COOLING SYSTEM
- RESONANCE FREE AND HEAVY DUTY BASKET DESIGN
- DOUBLE SPIDER

GENERAL SPECIFICATIONS

Nominal diameter	mm (in.)	460 (18)	
Nominal impedance	Ω 8		
Minimum impedance	Ω	6,7	
Program power (1)	W	2000	
AES Power rating (2)	W	1000	
Sensitivity (3)	dB	97	
Frequency range	Hz	35 ÷ 800	
Voice coil diameter	mm (in.)	100 (4)	
Chassis material	Steel		
Magnet material	Ferrite		
Magnet dimensions	mm	220 x 110 x 25	
OD x ID x h	(in.)	(8.66 x 4.33 x 0.98)	
Coil material	Copper		
Former material	Glass fiber		
Cone material	Water Proof Treated Paper		
Surround material	Polycotton		
Xmax (4)	mm (in.) 8,5 (0.3)		
Xmech (5)	mm (in.)	15,5 (0.6)	
Gap height	mm (in.)	12 (0.5)	
Voice coil winding height	mm (in.)	23 (0.9)	
Driver displacement volume	(ft³)	7,7 (0.27)	

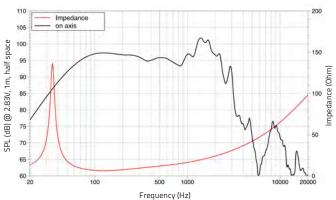
SMALL SIGNAL PARAMETERS

DC resistance	Re	Ohm	5,5
Resonance frequency	Fs	Hz	35
Moving mass	Mms	g (oz)	221,8 (7.82)
Compliance	Cms	mm/N	0,09
Force factor	BxL	N/A	25,3
Mechanical Q-factor	Qms		9,90
Electrical Q-factor	Qes		0,42
Total Q-factor	Qts		0,40
Equivalent air volume	Vas	l (ft³)	198 (7)
Voice coil Inductance	Le	mH	1,80
Diaphragm area	Sd	cm ² (in. ²)	1225 (189.9)
Reference efficiency	Eta O	%	1,9

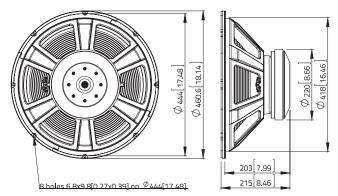
SHIPPING INFORMATION

Net weight	kg (lb.)	13,9 (30.5)
Multipack size (1)	mm	528 x 528 x 258
WxDxH	(in.)	(20.8 x 20.8 x 10.2)
Multipack weight	kg (lb.)	17,3 (38)

FREQUENCY RESPONSE



DIMENSIONS mm (in.)



(1) Program power is defined as 3 dB greater than AES Power. (2) Tested for two hours using a continuous, band-limited pink noise signal as per AES 2-1984 Rev. 2003. Loudspeaker tested in free air. (3) From T/S parameters, measured with Klippel DA LPM module. (4) The Xmax is calculated as: (Hvc - Hg)/2+ Hg/4. Hvc is the voice coil height and Hg the gap height. (5) The Xmech is calculated as: (Hvc - Hg)/2 (Hg-2). Hvc is the voice coil height and Hg the gap height. (6) Thiele-Small parameters are measured after preconditioning: a) at 20°C- 22°C, 50% humidity for 2 hours; b) by Klippel LSI measurement.

All specifications subject to change without notice_B.a



Lavoce Italiana

sales@lavocespeakers.com sales.cn@lavocespeakers.com

Lavoce

18" SUBWOOFER

FERRITE MAGNET ALUMINIUM BASKET DRIVER

- 4 INCH COPPER VOICE COIL
- 98 dB/SPL SENSITIVITY
- 1400 WATT PROGRAM POWER HANDLING
- FEM OPTIMIZED MOTOR AND SUSPENSIONS
- OPTIMIZED COOLING SYSTEM
- DOUBLE SILICON SPIDER
- RESONANCE FREE AND HEAVY DUTY BASKET DESIGN

GENERAL SPECIFICATIONS

Nominal diameter	mm (in.)	460 (18)	
Nominal impedance	Ω 8		
Minimum impedance	Ω	5,7	
Program power (1)	W	1400	
AES Power rating (2)	W	700	
Sensitivity (3)	dB	98	
Frequency range	Hz	30 ÷ 1500	
Voice coil diameter	mm (in.)	100 (4)	
Chassis material	Aluminium		
Magnet material	Ferrite		
Magnet dimensions	mm 220 x 110 x 25		
OD x ID x h	(in.)	(8.66 x 4.72 x 0.98)	
Coil material	Copper		
Former material	Glass Fiber		
Cone material	Water Proof Treated Paper		
Surround material	Polycotton		
Xmax (4)	mm (in.)	6,8 (0.33)	
Xmech (5)	mm (in.)	13 (0.49)	
Gap height	mm (in.)	11 (0.31)	
Voice coil winding height	mm (in.)	19 (0.83)	
Driver displacement volume	(ft³)	8,5 (0.30)	

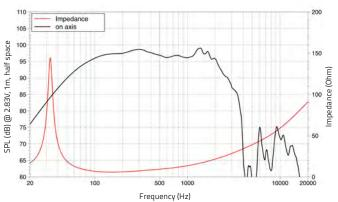
SMALL SIGNAL PARAMETERS

	1	1	1
DC resistance	Re	Ohm	4,9
Resonance frequency	Fs	Hz	33
Moving mass	Mms	g (oz)	199 (7.02)
Compliance	Cms	mm/N	0,11
Force factor	BxL	N/A	25.6
Mechanical Q-factor	Qms		8,7
Electrical Q-factor	Qes		0,31
Total Q-factor	Qts		0,30
Equivalent air volume	Vas	(ft³)	221 (7.8)
Voice coil Inductance	Le	mH	1,6
Diaphragm area	Sd	cm ² (in. ²)	1160 (179.8)
Reference efficiency	Eta O	%	2,4

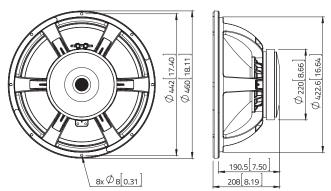
SHIPPING INFORMATION

Net weight	kg (lb.)	11,9 (26.1)
Multipack size (1)	mm	558 x 558 x 245
WxDxH	(in.)	(22 x 22 x 9.6)
Multipack weight	kg (lb.)	15,8 (34.7)

FREQUENCY RESPONSE



DIMENSIONS mm (in.)



Program power is defined as 3 dB greater than AES Power. (2) Tested for two hours using a continuous, band-limited pink noise signal as per AES 2-1984 Rev. 2003. Loudspeaker tested in free air. (3) From T/S parameters, measured with Klippel DA LPM module. (4) The Xmax is calculated as: (Hvc - Hg)/2+ Hg/4. Hvc is the voice coil height and Hg the gap height. (5) The Xmech is calculated as: (Hvc - Hg)/2+ (Hg-2). Hvc is the voice coil height and Hg the gap height. (6) Thiele-Small parameters are measured after preconditioning: a) at 20°C- 22°C, 50% humidity for 2 hours; b) by Klippel LSI measurement.

All specifications subject to change without notice_B.a



Lavoce Italiana

Lavoce

18" SUBWOOFER

FERRITE MAGNET ALUMINIUM BASKET DRIVER

PRELIMINARY

- 4 INCH COPPER VOICE COIL
- 97 dB/SPL SENSITIVITY
- 2000 WATT PROGRAM POWER HANDLING
- FEM OPTIMIZED MOTOR AND SUSPENSIONS
- OPTIMIZED COOLING SYSTEM
- RESONANCE FREE AND HEAVY DUTY BASKET DESIGN
- DOUBLE SPIDER

GENERAL SPECIFICATIONS

Nominal diameter	mm (in.)	460 (18)	
Nominal impedance	Ω 8		
Minimum impedance	Ω	6,5	
Program power (1)	W	2000	
AES Power rating (2)	W	1000	
Sensitivity (3)	dB	97	
Frequency range	Hz	30 ÷ 2500	
Voice coil diameter	mm (in.)	100 (4)	
Chassis material	Aluminium		
Magnet material	Ferrite		
Magnet dimensions	mm 220 x 120 x 25		
OD x ID x h	(in.)	(8.66 x 4.72 x 0.98)	
Coil material	Copper		
Former material	Glass fiber		
Cone material	Water Proof Treated Non Pressed Paper		
Surround material	Polycotton		
Xmax (4)	mm (in.) 7,7 (0.3)		
Xmech (5)	mm (in.)	13,2 (0.52)	
Gap height	mm (in.)	10 (0.39)	
Voice coil winding height	mm (in.)	20,3 (0.8)	
Driver displacement volume	(ft³)	8,5 (0.30)	

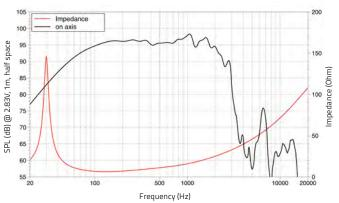
SMALL SIGNAL PARAMETERS

DC resistance	Re	Ohm	5,5
Resonance frequency	Fs	Hz	30
Moving mass	Mms	g (oz)	220 (7.76)
Compliance	Cms	mm/N	0,12
Force factor	BxL	N/A	25,6
Mechanical Q-factor	Qms		9,1
Electrical Q-factor	Qes		0,36
Total Q-factor	Qts		0,34
Equivalent air volume	Vas	(ft³)	221
Voice coil Inductance	Le	mH	1,8
Diaphragm area	Sd	cm² (in.²)	1134 (175.77)
Reference efficiency	Eta O	%	1,74

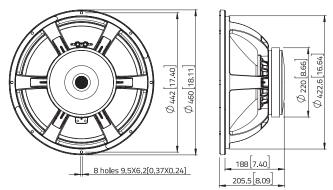
SHIPPING INFORMATION

Net weight	kg (lb.)	12,6 (27.8)
Multipack size (1)	mm	558 x 558 x 248
WxDxH	(in.)	(21.9 x 21.9 x 9.8)
Multipack weight	kg (lb.)	16,5 (36.4)

FREQUENCY RESPONSE



DIMENSIONS mm (in.)



(1) Program power is defined as 3 dB greater than AES Power. (2) Tested for two hours using a continuous, band-limited pink noise signal as per AES 2-1984 Rev. 2003. Loudspeaker tested in free air. (3) From T/S parameters, measured with Klippel DA LPM module. (4) The Xmax is calculated as: (Hvc - Hg)/2+ Hg/4. Hvc is the voice coil height and Hg the gap height. (5) The Xmeth is calculated as: (Hvc - Hg)/2+(Hg-2). Hvc is the voice coil height and Hg the gap height. (6) Thiele-Small parameters are measured after preconditioning: a) at 20°C- 22°C, 50% humidity for 2 hours; b) by Klippel LSI measurement.

All specifications subject to change without notice_B.a



Lavoce Italiana

sales@lavocespeakers.com sales.cn@lavocespeakers.com

Lavoce

18" SUBWOOFER

FERRITE MAGNET ALUMINIUM BASKET DRIVER

- 4 INCH COPPER VOICE COIL
- 97 dB/SPL SENSITIVITY
- 2400 WATT PROGRAM POWER HANDLING
- FEM OPTIMIZED MOTOR AND SUSPENSIONS
- OPTIMIZED COOLING SYSTEM
- ALUMINIUM DEMODULATING RING
- DOUBLE SILICON SPIDER
- RESONANCE FREE AND HEAVY DUTY BASKET DESIGN
- TRIPLE ROLL SURROUND

GENERAL SPECIFICATIONS

mm (in.)	460 (18)	
Ω 8		
Ω	5,8	
W	2400	
W	1200	
dB	97	
Hz	40 ÷ 1000	
mm (in.)	100 (4)	
Aluminium		
Ferrite		
mm 220 x 120 x 25		
(in.)	(8.66 x 4.72 x 0.98)	
Copper		
Glass fiber		
Water Proof Treated Paper		
Polycotton		
mm (in.)	8,4 (0.33)	
mm (in.)	15,4 (0.6)	
mm (in.)	12 (0.47)	
mm (in.)	22,7 (0.89)	
(ft³)	8,5 (0.30)	
	Ω W W dB Hz mm (in.) Aluminium Ferrite mm (in.) Copper Glass fiber Water Pro Polycottor mm (in.) mm (in.)	

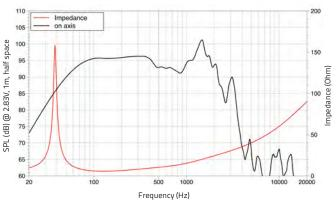
SMALL SIGNAL PARAMETERS

DC resistance	Re	Ohm	4,8
Resonance frequency	Fs	Hz	38
Moving mass	Mms	g (oz)	250 (8.82)
Compliance	Cms	mm/N	0,07
Force factor	BxL	N/A	24,9
Mechanical Q-factor	Qms		10,2
Electrical Q-factor	Qes		0,46
Total Q-factor	Qts		0,44
Equivalent air volume	Vas	l (ft³)	150 (5.3)
Voice coil Inductance	Le	mH	1,9
Diaphragm area	Sd	cm ² (in. ²)	1225 (189.9)
Reference efficiency	Eta O	%	1,7

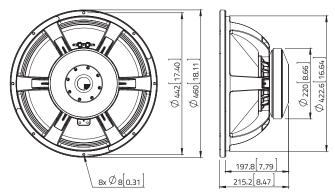
SHIPPING INFORMATION

Net weight	kg (lb.)	13,5 (29.8)
Multipack size (1)	mm	558 x 558 x 256
WxDxH	(in.)	(22 x 22 x 10.1)
Multipack weight	kg (lb.)	17,4 (38.2)

FREQUENCY RESPONSE



DIMENSIONS mm (in.)



(1) Program power is defined as 3 dB greater than AES Power. (2) Tested for two hours using a continuous, band-limited pink noise signal as per AES 2-1984 Rev. 2003. Loudspeaker tested in free air. (3) From T/S parameters, measured with Klippel DA LPM module. (4) The Xmax is calculated as: (Hvc - Hg)/2+ Hg/4. Hvc is the voice coil height and Hg the gap height. (5) The Xmeth is calculated as: (Hvc - Hg)/2+(Hg-2). Hvc is the voice coil height and Hg the gap height. (6) Thiele-Small parameters are measured after preconditioning: a) at 20°C- 22°C, 50% humidity for 2 hours; b) by Klippel LSI measurement.

All specifications subject to change without notice_B.a



Lavoce Italiana

Lavoce

18" SUBWOOFER

FERRITE MAGNET ALUMINIUM BASKET DRIVER

- 4 INCH COPPER VOICE COIL
- 96 dB/SPL SENSITIVITY
- 3000 WATT PROGRAM POWER HANDLING
- FEM OPTIMIZED MOTOR AND SUSPENSIONS
- 45 mm (1.8 INCH) PEAK TO PEAK EXCURSION
- OPTIMIZED COOLING SYSTEM
- DOUBLE SILICON SPIDER
- RESONANCE FREE AND HEAVY DUTY BASKET DESIGN
- ALUMINIUM DEMODULATING RING
- TRIPLE ROLL SURROUND

GENERAL SPECIFICATIONS

		(== (==)	
Nominal diameter	mm (in.)	460 (18)	
Nominal impedance	Ω	8	
Minimum impedance	Ω	7,2	
Program power (1)	W	3000	
AES Power rating (2)	W	1500	
Sensitivity (3)	dB	96	
Frequency range	Hz	30 ÷ 1000	
Voice coil diameter	mm (in.)	100 (4)	
Chassis material	Aluminium	1	
Magnet material	Ferrite		
Magnet dimensions	mm	220 x 115 x 30	
OD x ID x h	(in.)	(8.66 x 4.53 x 1.18)	
Coil material	Copper		
Former material	Glass Fiber		
Cone material	Water Pro	of Treated Paper	
Surround material	Polycotton		
Xmax (4)	mm (in.)	13 (0.51)	
Xmech (5)	mm (in.)	22,3 (0.88)	
Gap height	mm (in.)	15 (0.6)	
Voice coil winding height	mm (in.)	33,5 (1.32)	
Driver displacement volume	l (ft³)	8,5 (0.30)	

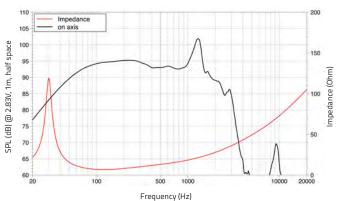
SMALL SIGNAL PARAMETERS

DC resistance	Re	Ohm	5,8
Resonance frequency	Fs	Hz	30
Moving mass	Mms	g (oz)	250 (8.82)
Compliance	Cms	mm/N	0,11
Force factor	BxL	N/A	28
Mechanical Q-factor	Qms		6,7
Electrical Q-factor	Qes		0,34
Total Q-factor	Qts		0,32
Equivalent air volume	Vas	(ft³)	245 (8.65)
Voice coil Inductance	Le	mH	2,1
Diaphragm area	Sd	cm ² (in. ²)	1225 (189.9)
Reference efficiency	Eta O	%	1,7

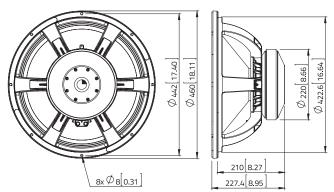
SHIPPING INFORMATION

Net weight	kg (lb.)	16,4 (36)
Multipack size (1)	mm	558 x 558 x 268
WxDxH	(in.)	(22 x 22 x 10.6)
Multipack weight	kg (lb.)	20,6 (45.3)

FREQUENCY RESPONSE



DIMENSIONS mm (in.)



(1) Program power is defined as 3 dB greater than AES Power. (2) Tested for two hours using a continuous, band-limited pink noise signal as per AES 2-1984 Rev. 2003. Loudspeaker tested in free air. (3) From T/S parameters, measured with Klippel DA LPM module. (4) The Xmax is calculated as: (Hvc - Hg)/2+ Hg/4. Hvc is the voice coil height and Hg the gap height. (5) The Xmeth is calculated as: (Hvc - Hg)/2+(Hg-2). Hvc is the voice coil height and Hg the gap height. (6) Thiele-Small parameters are measured after preconditioning: a) at 20°C- 22°C, 50% humidity for 2 hours; b) by Klippel LSI measurement.

All specifications subject to change without notice_B.a



Lavoce Italiana

sales@lavocespeakers.com sales.cn@lavocespeakers.com

Lavoce

18" SUBWOOFER

FERRITE MAGNET ALUMINIUM BASKET DRIVER

- 4 INCH COPPER VOICE COIL
- 95 dB/SPL SENSITIVITY
- 3000 WATT PROGRAM POWER HANDLING
- FEM OPTIMIZED MOTOR AND SUSPENSIONS
- 43 mm (1.7 INCH) PEAK TO PEAK EXCURSION
- OPTIMIZED COOLING SYSTEM
- DOUBLE SILICON SPIDER
- RESONANCE FREE AND HEAVY DUTY BASKET DESIGN
- ALUMINIUM DEMODULATING RING
- TRIPLE ROLL SURROUND

GENERAL SPECIFICATIONS

Nominal diameter	mm (in.)	460 (18)	
Nominal impedance	Ω	8	
Minimum impedance	Ω	6,5	
Program power (1)	W	3000	
AES Power rating (2)	W	1500	
Sensitivity (3)	dB	95	
Frequency range	Hz	35 ÷ 1000	
Voice coil diameter	mm (in.)	100 (4)	
Chassis material	Aluminium		
Magnet material	Ferrite		
Magnet dimensions	mm	220 x 115 x 30	
OD x ID x h	(in.)	(8.66 x 4.53 x 1.18)	
Coil material	Copper		
Former material	Glass fiber		
Cone material	Water Proof Treated Paper		
Surround material	Polycotton		
Xmax (4)	mm (in.)	12,1 (0.48)	
Xmech (5)	mm (in.)	21,4 (0.84)	
Gap height	mm (in.)	15 (0.6)	
Voice coil winding height	mm (in.)	31,7 (1.25)	
Driver displacement volume	l (ft³)	8,5 (0.30)	

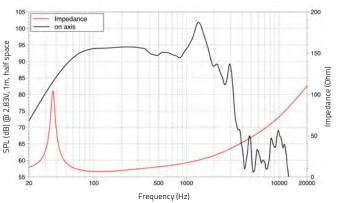
SMALL SIGNAL PARAMETERS

DC resistance	Re	Ohm	5,5
Resonance frequency	Fs	Hz	37
Moving mass	Mms	g (oz)	270 (9.52)
Compliance	Cms	mm/N	0,06
Force factor	BxL	N/A	26,3
Mechanical Q-factor	Qms		9
Electrical Q-factor	Qes		0,50
Total Q-factor	Qts		0,47
Equivalent air volume	Vas	l (ft³)	143 (5.05)
Voice coil Inductance	Le	mH	2
Diaphragm area	Sd	cm ² (in. ²)	1225 (189.9)
Reference efficiency	Eta O	%	1,4

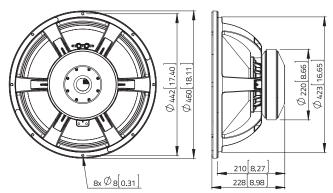
SHIPPING INFORMATION

Net weight	kg (lb.)	16 (35.2)
Multipack size (1)	mm	558 x 558 x 268
WxDxH	(in.)	(22 x 22 x 10.6)
Multipack weight	kg (lb.)	20,2 (44.5)

FREQUENCY RESPONSE



DIMENSIONS mm (in.)



(1) Program power is defined as 3 dB greater than AES Power. (2) Tested for two hours using a continuous, band-limited pink noise signal as per AES 2-1984 Rev. 2003. Loudspeaker tested in free air. (3) From T/S parameters, measured with Klippel DA LPM module. (4) The Xmax is calculated as: (Hvc - Hg)/2+ Hg/4. Hvc is the voice coil height and Hg the gap height. (5) The Xmeth is calculated as: (Hvc - Hg)/2+(Hg-2). Hvc is the voice coil height and Hg the gap height. (6) Thiele-Small parameters are measured after preconditioning: a) at 20°C- 22°C, 50% humidity for 2 hours; b) by Klippel LSI measurement.

All specifications subject to change without notice_B.a



Lavoce Italiana

SAF214.50

Lavoce

21" SUBWOOFER

FERRITE MAGNET ALUMINIUM BASKET DRIVER

PRELIMINARY

- 4,5 INCH COPPER VOICE COIL
- 97 dB/SPL SENSITIVITY
- 4000 WATT PROGRAM POWER HANDLING
- FEM OPTIMIZED MOTOR AND SUSPENSIONS
- 43.5 mm (1.7 INCH) PEAK TO PEAK MAXIMUM EXCURSION
- OPTIMIZED COOLING SYSTEM
- DOUBLE SILICON SPIDER
- RESONANCE FREE AND HEAVY DUTY BASKET DESIGN
- ALUMINIUM DEMODULATING RING
- TRIPLE ROLL SURROUND

GENERAL SPECIFICATIONS

Neminal diameter	mana (in)	F20 (21)	
Nominal diameter	mm (in.)	530 (21)	
Nominal impedance	Ω	8	
Minimum impedance	Ω	6,9	
Program power (1)	W	4000	
AES Power rating (2)	W	2000	
Sensitivity (3)	dB	97	
Frequency range	Hz	30 ÷ 1000	
Voice coil diameter	mm (in.)	115 (4.5)	
Chassis material	Aluminium		
Magnet material	Ferrite		
Magnet dimensions	mm	240 x 120 x 30	
OD x ID x h	(in.)	(9.45 x 4.72 x 1.18)	
Coil material	Copper		
Former material	Glass fiber		
Cone material	Water Proc	of Treated Non Pressed Paper	
Surround material	Polycotton		
Xmax (4)	mm (in.)	12,5 (0.49)	
Xmech (5)	mm (in.)	21,8 (0.86)	
Gap height	mm (in.)	15 (0.59)	
Voice coil winding height	mm (in.)	32,5 (1.28)	
Driver displacement volume	(ft³)	11,7 (0.41)	

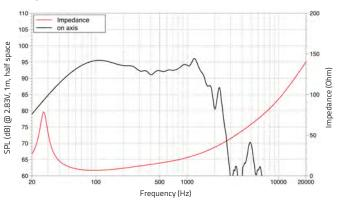
SMALL SIGNAL PARAMETERS

DC resistance	Re	Ohm	5,6
Resonance frequency	Fs	Hz	30
Moving mass	Mms	g (oz)	344 (12.13)
Compliance	Cms	mm/N	0,08
Force factor	BxL	N/A	29,4
Mechanical Q-factor	Qms		5,5
Electrical Q-factor	Qes		0,43
Total Q-factor	Qts		0,40
Equivalent air volume	Vas	l (ft³)	311
Voice coil Inductance	Le	mH	2,75
Diaphragm area	Sd	cm ² (in. ²)	1662 (257.61)
Reference efficiency	Eta O	%	1,98

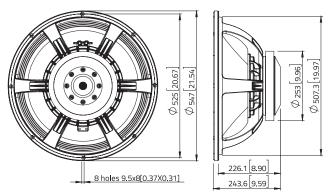
SHIPPING INFORMATION

Net weight	kg (lb.)	17,8 (39.2)
Multipack size (1)	mm	642 x 642 x 286
WxDxH	(in.)	(25.3 x 25.3 x 11.3)
Multipack weight	kg (lb.)	23,2 (51.1)

FREQUENCY RESPONSE



DIMENSIONS mm (in.)



(1) Program power is defined as 3 dB greater than AES Power. (2) Tested for two hours using a continuous, band-limited pink noise signal as per AES 2-1984 Rev. 2003. Loudspeaker tested in free air. (3) From T/S parameters, measured with Klippel DA LPM module. (4) The Xmax is calculated as: (Hvc - Hg)/2+ Hg/4. Hvc is the voice coil height and Hg the gap height. (5) The Xmeth is calculated as: (Hvc - Hg)/2+(Hg-2). Hvc is the voice coil height and Hg the gap height. (6) Thiele-Small parameters are measured after preconditioning: a) at 20°C- 22°C, 50% humidity for 2 hours; b) by Klippel LSI measurement.

All specifications subject to change without notice_B.a



Lavoce Italiana

sales@lavocespeakers.com sales.cn@lavocespeakers.com

NEODYMIUM HIGH FREQUENCY COMPRESSION DRIVERS

FOR YOUR MOST CHALLENGING PROJECTS

Lavoce

Lavoce compression drivers are all carefully designed and engineered with performance, consistency and reliability as the main objective. Our engineering team have taken every care to ensure that each device delivers an accurate and coherent wavefront to compliment your chosen horn, and the elegant styling that customers expect from Lavoce Italiana.

Our established range of neodymium magnet compression drivers offer competitive and lightweight 1" exit and 1.4" exit options, using either 1.4", 1.7", 2.5", 3" and 4" voice coils, and a selection of Polyester, PEEK, and Titanium diaphragms. The DN14.25T (1.4" exit, 80W AES, 108dB) and DN14.30T (1.4" exit, 110W AES, 108dB) also incorporate a new patent pending phase plug topology which eliminates the risk of unwanted air distortions coming from the surface of the phase plug and improves production consistency.

A premium design approach is applied to everything we do and is expressed in our Neodymium HF Compression Drivers, developed using Finite Element Analysis (FEA) and placed through our own demanding testing and QC measurement standards.

FEATURES FOUND IN DN07 (0.75" EXIT), DN10 (1" EXIT) AND DN14 (1.4" EXIT) NEODYMIUM HF COMPRESSION DRIVERS:

- Lightweight and Powerful neo motor structures
- Smooth Extended Frequency Response with low distortion and high sensitivity
- Low Crossover Point to allow more flexibility with system design.
- Edgewound CCA is a copper clad aluminium rectangular voice coil wire used to increase the motor strength and create a lighter moving mass to enhance sensitivity.
- **Reinforced Polyimide Former** gives rigidity and stability to the voice coil structure.

SELECTED MODELS USE:

- Polyester Diaphragm and Surround for the perfect balance of sensitivity, power handling and price
- PEEK (High Temperature Polymer) Diaphragm and Surround for a smooth performance and improved power handling
- Titanium Diaphragm and Surround for high power handling, reliability and industry standard performance



77

DN07.10LM

Lavoce

0,75" COMPRESSION DRIVER

NEODYMIUM MAGNET



PRELIMINARY

- 1 INCH CCAW VOICE COIL
- 109 dB/SPL SENSITIVITY
- 20 W PROGRAM POWER HANDLING
- FEM OPTIMIZED MOTOR, PHASEPLUG AND DIAPHRAGM
- 1500 18000 Hz FREQUENCY RANGE
- POLYESTER DIAPHRAGM

GENERAL SPECIFICATIONS

Throat diameter	mm (in.)	19 (0,75)	
Nominal impedance	Ω	8	
Minimum impedance	Ω	6,8	
Program power (1)	W	20	
AES Power rating (2)	W	10	
Sensitivity (3)	dB	109	
Frequency range	Hz	1500 ÷ 18000	
Voice coil diameter	mm (in.)	25,4 (1)	
Magnet material	Neodymium		
Magnet OD	mm (in.) 46 (1.8)		
Coil material	CCAW		
Former material	Kapton		
Diaphragm material	Polyester		
Surround material	Polyester		
Voice coil Inductance	mН	0,04	
Flux density	Т	1,65	
Recommended crossover (4)	Hz	2500	
Driver displacement volume	l (ft³)	0,03 (0.001)	

SHIPPING INFORMATION

Net weight	kg (lb.)	0,15 (0.33)
Multipack size (12) W x D x H	mm (in.)	364 x 364 x 161 (14.3 x 14.3 x 6.3)
Multipack weight	kg (lb.)	2 (4.4)

(1) Program power is defined as 3 dB greater than AES Power. (2) Horn loaded test for 2h with continuous, band-limited (2500-20000 Hz, 12dB/oct.) pink noise as per AES 2-1984 Rev. 2003. (3) Measured on axis at 2.83V, 1m, driver loaded with $60^{\circ}x 40^{\circ}$ horn, SPL averaged in the frequency range 1500 \div 18000 Hz. (4) High pass filter with slope 12dB/oct. or higher.

All specifications subject to change without notice_B.a

23[2,1]

0

DIMENSIONS mm (in.)

FREQUENCY RESPONSE

on axis

Impedance

500

1000

Ø46[1,8]

2 r+ 0 r= 3 0 r

Frequency (Hz)

120

115

110

105

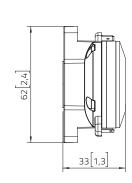
100

95 90

> 85 80

75 70 100

SPL (dB) @ 2.83V, 1m



5000

10000

100

80

60

40

20

20000

Impedance (Ohm)



Lavoce Italiana sales@lavocespeakers.com sales.cn@lavocespeakers.com

DN10.14M

Lavoce

50

40

30

1" COMPRESSION DRIVER

NEODYMIUM MAGNET



- 1.4 INCH EDGEWOUND CCA VOICE COIL

- 107 dB/SPL SENSITIVITY
- 50 W PROGRAM POWER HANDLING
- FEM OPTIMIZED MOTOR, PHASEPLUG AND DIAPHRAGM
- 1500 20000 Hz FREQUENCY RANGE
- POLYESTER DIAPHRAGM

GENERAL SPECIFICATIONS

Throat diameter	mm (in.)	25,4 (1)	
Nominal impedance	Ω	8	
Minimum impedance	Ω	7,4	
Program power (1)	W	50	
AES Power rating (2)	W	25	
Sensitivity (3)	dB	107	
Frequency range	Hz	1500 ÷ 20000	
Voice coil diameter	mm (in.)	36 (1.4)	
Magnet material	Neodymium		
Magnet OD	mm (in.)	70 (2.8)	
Coil material	Edgewound CCA		
Former material	Kapton		
Diaphragm material	Polyester		
Surround material	Polyester, vented		
Voice coil Inductance	mH	0,09	
Flux density	Т	1,9	
Recommended crossover (4)	Hz	1700	
Driver displacement volume	l (ft³)	0,1 (0.005)	

SHIPPING INFORMATION

Net weight	kg (lb.)	0,5 (1.1)
Multipack size (12) W x D x H	mm (in.)	412 x 348 x 89 (16.2 x 13.7 x 3.5)
Multipack weight	kg (lb.)	7,2 (15.8)

(1) Program power is defined as 3 dB greater than AES Power. (2) Horn loaded test for 2h with continuous, band-limited (1700-20000 Hz, 12dB/oct.) pink noise as per AES 2-1984 Rev. 2003. **(3)** Measured on axis at 2.83V, 1m, driver loaded with H01003 horn, SPL averaged in the frequency range 1500 + 20000 Hz. (4) High pass filter with slope 12dB/oct. or higher.

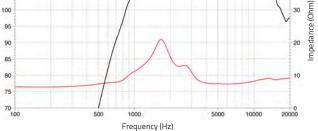
All specifications subject to change without notice_B.a



Lavoce Italiana

79





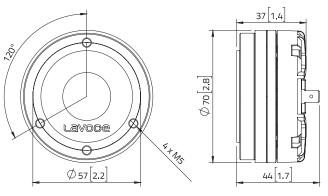
DIMENSIONS mm (in.)

FREQUENCY RESPONSE

Impedance

120

SPL (dB) @ 2.83V, 1m



DN10.14

Lavoce

1" COMPRESSION DRIVER

NEODYMIUM MAGNET



- 60 W PROGRAM POWER HANDLING

- 1.4 INCH EDGEWOUND CCA VOICE COIL

- FEM OPTIMIZED MOTOR, PHASEPLUG AND DIAPHRAGM
- 1500 20000 Hz FREQUENCY RANGE
- HIGH TEMPERATURE POLYMERIC DIAPHRAGM

GENERAL SPECIFICATIONS

- 107 dB/SPL SENSITIVITY

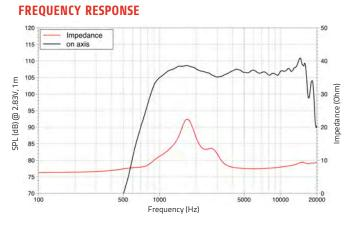
Throat diameter	mm (in.)	25,4 (1)
Nominal impedance	Ω	8
Minimum impedance	Ω	7,4
Program power (1)	W	60
AES Power rating (2)	W	30
Sensitivity (3)	dB	107
Frequency range	Hz	1500 ÷ 20000
Voice coil diameter	mm (in.)	36 (1.4)
Magnet material	Neodymium	
Magnet OD	mm (in.)	70 (2.8)
Coil material	Edgewound CCA	
Former material	Kapton	
Diaphragm material	High temperature polymer	
Surround material	High temperature polymer, vented	
Voice coil Inductance	mН	0,09
Flux density	Т	1,9
Recommended crossover (4)	Hz	1700
Driver displacement volume	l (ft³)	0,1 (0.005)

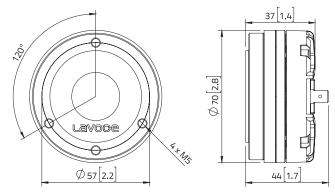
SHIPPING INFORMATION

Net weight	kg (lb.)	0,5 (1.1)
Multipack size (12) W x D x H	mm (in.)	412 x 348 x 89 (16.2 x 13.7 x 3.5)
Multipack weight	kg (lb.)	7,2 (15.8)

(1) Program power is defined as 3 dB greater than AES Power. (2) Horn loaded test for 2h with continuous, band-limited (1700-20000 Hz, 12dB/oct.) pink noise as per AES 2-1984 Rev. 2003. (3) Measured on axis at 2.83V, 1m, driver loaded with HD1003 horn, SPL averaged in the frequency range 1500 + 20000 Hz. (4) High pass filter with slope 12dB/oct. or higher.

All specifications subject to change without notice_B.a







DN10.17M

Lavoce

1" COMPRESSION DRIVER

NEODYMIUM MAGNET



- 1.7 INCH EDGEWOUND CCA VOICE COIL

- 110 dB/SPL SENSITIVITY
- 100 W PROGRAM POWER HANDLING
- FEM OPTIMIZED MOTOR, PHASEPLUG AND DIAPHRAGM
- 1200 18000 Hz FREQUENCY RANGE
- POLYESTER DIAPHRAGM

GENERAL SPECIFICATIONS

Throat diameter	mm (in)	25,4 (1)
	mm (in.)	
Nominal impedance	Ω	8
Minimum impedance	Ω	7,3
Program power (1)	W	100
AES Power rating (2)	W	50
Sensitivity (3)	dB	110,0
Frequency range	Hz	1200 ÷ 18000
Voice coil diameter	mm (in.)	44,4 (1.7)
Magnet material	Neodymium	
Magnet OD	mm (in.)	85 (3.3)
Coil material	Edgewound CCA	
Former material	Fiber Glass	
Diaphragm material	Polyester	
Surround material	Polyester, vented	
Voice coil Inductance	mН	0,09
Flux density	Т	1,9
Recommended crossover (4)	Hz	1600
Driver displacement volume	l (ft³)	0,2 (0.008)

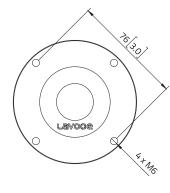
SHIPPING INFORMATION

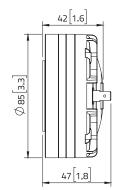
Net weight	kg (lb.)	0,9 (1.9)
Multipack size (9) W x D x H	mm (in.)	412 x 376 x 94 (16.2 x 14.8 x 3.7)
Multipack weight	kg (lb.)	9,1 (19.9)

(1) Program power is defined as 3 dB greater than AES Power. (2) Horn loaded test for 2h with continuous, band-limited (1600-20000 Hz, 12dB/oct.) pink noise as per AES 2-1984 Rev. 2003. (3) Measured on axis at 2.83V, 1m, driver loaded with HD1003 horn, SPL averaged in the frequency range 1200 \div 18000 Hz. (4) High pass filter with slope 12dB/oct. or higher.

All specifications subject to change without notice_B.a

FREQUENCY RESPONSE 120 50 Impedance 115 on axis 110 40 105 SPL (dB) @ 2.83V, 1m Impedance (Ohm) 100 30 95 90 20 85 80 10 75 70 100 20000 1000 5000 10000 500 Frequency (Hz)









DN10.17

Lavoce

1" COMPRESSION DRIVER

NEODYMIUM MAGNET



- 1.7 INCH EDGEWOUND CCA VOICE COIL

- 110 dB/SPL SENSITIVITY
- 110 W PROGRAM POWER HANDLING
- FEM OPTIMIZED MOTOR, PHASEPLUG AND DIAPHRAGM
- 1200 18000 Hz FREQUENCY RANGE
- HIGH TEMPERATURE POLYMERIC DIAPHRAGM

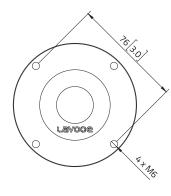
GENERAL SPECIFICATIONS

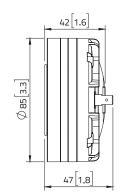
Throat diameter	mm (in.)	25,4 (1)
Nominal impedance	Ω	8
Minimum impedance	Ω	7,3
Program power (1)	W	110
AES Power rating (2)	W	55
Sensitivity (3)	dB	110,0
Frequency range	Hz	1200 ÷ 18000
Voice coil diameter	mm (in.)	44,4 (1.7)
Magnet material	Neodymium	
Magnet OD	mm (in.)	85 (3.3)
Coil material	Edgewound CCA	
Former material	Fiber glass	
Diaphragm material	High temperature polymer	
Surround material	High temperature polymer, vented	
Voice coil Inductance	mH	0,09
Flux density	Т	1,9
Recommended crossover (4)	Hz	1600
Driver displacement volume	l (ft³)	0,2 (0.008)

SHIPPING INFORMATION

Net weight	kg (lb.)	0,9 (1.9)
Multipack size (9) W x D x H	mm (in.)	412 x 376 x 94 (16.2 x 14.8 x 3.7)
Multipack weight	kg (lb.)	9,1 (19.9)

DIMENSIO





(1) Program power is defined as 3 dB greater than AES Power. (2) Horn loaded test for 2h with continuous, band-limited (1600-20000 Hz, 12dB/oct.) pink noise as per AES 2-1984 Rev. 2003. (3) Measured on axis at 2.83V, 1m, driver loaded with HD1003 horn, SPL averaged in the frequency range 1200 \div 18000 Hz. (4) High pass filter with slope 12dB/oct. or higher.

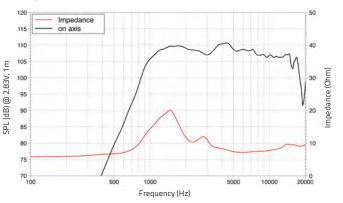
All specifications subject to change without notice_B.a

WWW.LAVOCESPEAKERS.COM



Lavoce Italiana sales@lavocespeakers.com sales.cn@lavocespeakers.com

FREQUENCY RESPONSE



DN10.17T

Lavoce

1" COMPRESSION DRIVER

NEODYMIUM MAGNET



- 1.7 INCH EDGEWOUND CCA VOICE COIL

- 107 dB/SPL SENSITIVITY
- 110 W PROGRAM POWER HANDLING
- FEM OPTIMIZED MOTOR, PHASEPLUG AND DIAPHRAGM
- 1200 18000 Hz FREQUENCY RANGE
- TITANIUM DIAPHRAGM

GENERAL SPECIFICATIONS

Throat diameter	mm (in.)	25,4 (1)
Nominal impedance	Ω	8
Minimum impedance	Ω	7,3
Program power (1)	W	110
AES Power rating (2)	W	55
Sensitivity (3)	dB	107
Frequency range	Hz	1200 ÷ 18000
Voice coil diameter	mm (in.)	44,4 (1.7)
Magnet material	Neodymium	
Magnet OD	mm (in.)	85 (3.3)
Coil material	Edgewound CCA	
Former material	Fiber Glass	
Diaphragm material	Titanium	
Surround material	Titanium	
Voice coil Inductance	mH	0,09
Flux density	Т	1,9
Recommended crossover (4)	Hz	1500
Driver displacement volume	l (ft³)	0,2 (0.008)

SHIPPING INFORMATION

Net weight	kg (lb.)	0,9 (1.9)
Multipack size (9) W x D x H	mm (in.)	412 x 376 x 94 (16.2 x 14.8 x 3.7)
Multipack weight	kg (lb.)	9,1 (19.9)

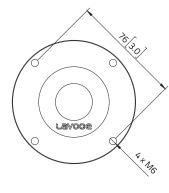
(1) Program power is defined as 3 dB greater than AES Power. (2) Horn loaded test for 2h with continuous, band-limited (1500-20000 Hz, 12dB/oct.) pink noise as per AES 2-1984 Rev. 2003. (3) Measured on axis at 2.83V, 1m, driver loaded with HD1003 horn, SPL averaged in the frequency range 1200 \div 18000 Hz. (4) High pass filter with slope 12dB/oct. or higher.

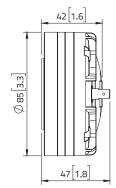
All specifications subject to change without notice_B.a

FREQUENCY RESPONSE

120 50 Impedance 115 on axis 110 40 105 SPL (dB) @ 2.83V, 1m Impedance (Ohm) 100 30 95 90 20 85 10 80 75 70 100 20000 500 1000 5000 10000 Frequency (Hz)

DIMENSIONS mm (in.)





83





DN14.25T

Lavoce

1.4" COMPRESSION DRIVER

NEODYMIUM MAGNET



- 2.5 INCH EDGEWOUND CCA VOICE COIL
- 108 dB/SPL SENSITIVITY
- 160 W PROGRAM POWER HANDLING
- FEM OPTIMIZED MOTOR, PHASEPLUG AND DIAPHRAGM
- 1000 18000 Hz FREQUENCY RANGE
- TITANIUM DIAPHRAGM

GENERAL SPECIFICATIONS

Throat diameter	mm (in.)	36 (1.4)
Nominal impedance	Ω	8
Minimum impedance	Ω	7,8
Program power (1)	W	160
AES Power rating (2)	W	80
Sensitivity (3)	dB	108
Frequency range	Hz	1000 ÷ 18000
Voice coil diameter	mm (in.)	65 (2.5)
Magnet material	Neodymium	
Magnet OD	mm (in.)	110 (4.3)
Coil material	Edgewound CCA	
Former material	Kapton	
Diaphragm material	Titanium	
Surround material	Titanium	
Voice coil Inductance	mH	0,11
Flux density	Т	1,9
Recommended crossover (4)	Hz	1200
Driver displacement volume	l (ft³)	0,4 (0.015)

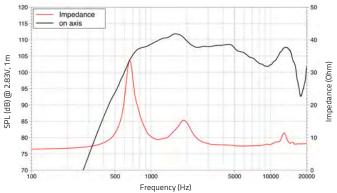
SHIPPING INFORMATION

Net weight	kg (lb.)	1,3 (2.8)
Multipack size (9) W x D x H	mm (in.)	457 x 421 x 98 (18 x 16.6 x 3.9)
Multipack weight	kg (lb.)	13,6 (29.8)

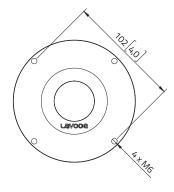
(1) Program power is defined as 3 dB greater than AES Power. (2) Horn loaded test for 2h with continuous, band-limited (1600-2000 Hz, 12dB/oct.) pink noise as per AES 2-1984 Rev. 2003. (3) Measured on axis at 2.83V, 1m, driver loaded with HD1403 horn, SPL averaged in the frequency range 1000 \div 18000 Hz. (4) High pass filter with slope 12dB/oct. or higher.

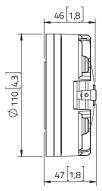
All specifications subject to change without notice_B.a

FREQUENCY RESPONSE



DIMENSIONS mm (in.)







Lavoce Italiana sales@lavocespeakers.com sales.cn@lavocespeakers.com

DN14.30T

Lavoce

1.4" COMPRESSION DRIVER

NEODYMIUM MAGNET



- 220 W PROGRAM POWER HANDLING

- 3 INCH EDGEWOUND CCA VOICE COIL

- FEM OPTIMIZED MOTOR, PHASEPLUG AND DIAPHRAGM
- 500 18000 Hz FREQUENCY RANGE
- TITANIUM DIAPHRAGM

- 108 dB/SPL SENSITIVITY

GENERAL SPECIFICATIONS

Throat diameter	mm (in.)	36 (1.4)
Nominal impedance	Ω	8
Minimum impedance	Ω	7,6
Program power (1)	W	220
AES Power rating (2)	W	110
Sensitivity (3)	dB	108
Frequency range	Hz	500 ÷ 18000
Voice coil diameter	mm (in.)	75 (3)
Magnet material	Neodymium	
Magnet OD	mm (in.)	115 (4.5)
Coil material	Edgewound CCA	
Former material	Kapton	
Diaphragm material	Titanium	
Surround material	Titanium	
Voice coil Inductance	mH	0,1
Flux density	Т	1,9
Recommended crossover (4)	Hz	1200
Driver displacement volume	l (ft³)	0,5 (0.018)

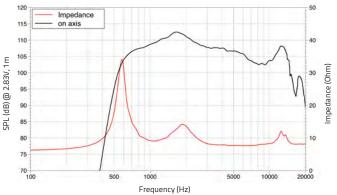
SHIPPING INFORMATION

Net weight	kg (lb.)	1,4 (3.1)
Multipack size (9) W x D x H	mm (in.)	457 x 421 x 98 (18 x 16.6 x 3.9)
Multipack weight	kg (lb.)	14,8 (32.6)

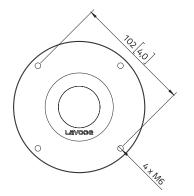
(1) Program power is defined as 3 dB greater than AES Power. (2) Horn loaded test for 2h with continuous, band-limited (1000-20000 Hz, 12dB/oct.) pink noise as per AES 2-1984 Rev. 2003. (3) Measured on axis at 2.83V, 1m, driver loaded with HD1403 horn, SPL averaged in the frequency range 500 \pm 18000 Hz. (4) High pass filter with slope 12dB/oct. or higher.

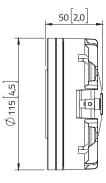
All specifications subject to change without notice_B.a

FREQUENCY RESPONSE



DIMENSIONS mm (in.)





85





DN14.40T

1.4" COMPRESSION DRIVER

NEODYMIUM MAGNET



Lavoce

PRELIMINARY

- 4 INCH EDGEWOUND CCA VOICE COIL
- 109 dB/SPL SENSITIVITY
- 260 W PROGRAM POWER HANDLING
- FEM OPTIMIZED MOTOR, PHASEPLUG AND DIAPHRAGM
- 500 20000 Hz FREQUENCY RANGE
- TITANIUM DIAPHRAGM AND KAPTON SUSPENSION

GENERAL SPECIFICATIONS

Thursd dismoster	mana (im.)	
Throat diameter	mm (in.)	36 (1.4)
Nominal impedance	Ω	8
Minimum impedance	Ω	7.8
Program power (1)	W	260
AES Power rating (2)	W	130
Sensitivity (3)	dB	109
Frequency range	Hz	500 ÷ 20000
Voice coil diameter	mm (in.)	100 (4)
Magnet material	Neodymium	
Magnet OD	mm (in.)	140 (5.5)
Coil material	Edgewound CCA	
Former material	Kapton	
Diaphragm material	Titanium	
Surround material	Kapton	
Voice coil Inductance	mH	0.17
Flux density	Т	1.9
Recommended crossover (4)	Hz	800
Driver displacement volume	l (ft³)	0,7 (0.025)

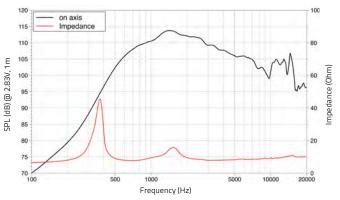
SHIPPING INFORMATION

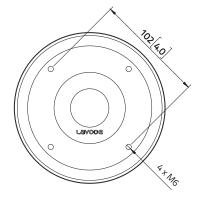
Net weight	kg (lb.)	2.0 (4.4)
Multipack size (9) W x D x H	mm (in.)	570 x 538 x 103 (22.4 x 21.2 x 4)
Multipack weight	kg (lb.)	21,1 (46.5)

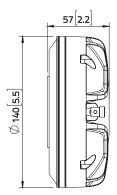
(1) Program power is defined as 3 dB greater than AES Power. (2) Horn loaded test for 2h with continuous, band-limited (800-20000 Hz, 12dB/oct.) pink noise as per AES 2-1984 Rev. 2003. (3) Measured on axis at 2.83V, 1m, driver loaded with HD1403 horn, SPL averaged in the frequency range 500 \div 18000 Hz. (4) High pass filter with slope 12dB/oct. or higher.

All specifications subject to change without notice_B.a

FREQUENCY RESPONSE









FERRITE HIGH FREQUENCY COMPRESSION DRIVERS

FOR YOUR MOST CHALLENGING PROJECTS

Lavoce

Lavoce compression drivers are all carefully designed and engineered with performance, consistency and reliability as the main objective. Our engineering team have taken every care to ensure that each device delivers an accurate and coherent wavefront to compliment your chosen horn, and the elegant styling that customers expect from Lavoce Italiana.

Our comprehensive range of ferrite magnet compression drivers offer competitive 1", 1.4" and 2" exit options, using either 1", 1.4", 1.7" or 3" voice coils, and a selection of Polyester, PEEK, Titanium, or Polyimide one-piece diaphragm and surrounds. The DF10.142LK (1" exit, 30W AES, 107,5dB) kicks off an exciting new range offering an exceptional balance of performance and price, and the DF14.30T (1.4" exit, 110W AES, 107,5 dB) and DF20.30T (2" exit, 110W AES, 107,5dB) incorporate a patent pending phase plug topology which eliminates the risk of unwanted air distortions coming from the surface of the phase plug and improves production consistency.

A premium design approach is applied to everything we do and is expressed in our Neodymium HF Compression Drivers, developed using Finite Element Analysis (FEA) and placed through our own demanding testing and QC measurement standards.

FEATURES FOUND IN DF10 (1" EXIT), DF14 (1.4" EXIT) AND DF20 (2" EXIT) FERRITE HF COMPRESSION DRIVERS:

- Smooth Extended Frequency Response with low distortion and high sensitivity
- Low Crossover Point to allow more flexibility with system design.
- Edgewound CCA is a copper clad aluminium rectangular voice coil wire used to increase the motor strength and create a lighter moving mass to enhance sensitivity.
- **Reinforced Polyimide Former** gives rigidity and stability to the voice coil structure.

SELECTED MODELS USE:

- Polyester Diaphragm/ Surround and CCAW Voice coil wire for the perfect balance of sensitivity, power handling and price
- PEEK (High Temperature Polymer) Diaphragm and Surround for a smooth performance and improved power handling
- Titanium Diaphragm and Surround for high power handling, reliability and reference performance



DF10.10LM

Lavoce

1" COMPRESSION DRIVER

FERRITE MAGNET



- 1 INCH CCAW VOICE COIL
- 107 dB/SPL SENSITIVITY
- 30 W PROGRAM POWER HANDLING
- FEM OPTIMIZED MOTOR, PHASEPLUG AND DIAPHRAGM
- 1500 18000 Hz FREQUENCY RANGE
- POLYESTER DIAPHRAGM

GENERAL SPECIFICATIONS

Throat diameter	mm (in.)	25,4 (1)
Nominal impedance	Ω	8
Minimum impedance	Ω	6,0
Program power (1)	W	30
AES Power rating (2)	W	15
Sensitivity (3)	dB	107
Frequency range	Hz	1500 ÷ 18000
Voice coil diameter	mm (in.)	25,4 (1)
Magnet material	Ferrite	
Magnet OD	mm (in.)	85 (3,3)
Coil material	CCAW	
Former material	Kapton	
Diaphragm material	Polyester	
Surround material	Polyester	
Voice coil Inductance	mН	0,03
Flux density	Т	1,5
Recommended crossover (4)	Hz	2500
Driver displacement volume	l (ft³)	0,2 (0.007)

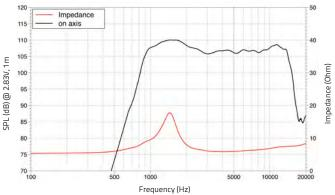
SHIPPING INFORMATION

Net weight	kg (lb.)	0,8 (1.7)
Multipack size (12) W x D x H	mm (in.)	498 x 412 x 98 (19.6 x 16.2 x 3.9)
Multipack weight	kg (lb.)	11,5 (25.2)

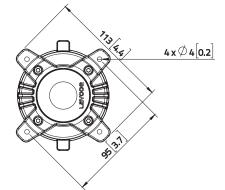
(1) Program power is defined as 3 dB greater than AES Power. (2) Tested for two hours using a continuous, band-limited (2500-20000 Hz, 12dB/oct.) pink noise signal as per AES 2-1984 Rev. 2003. (3) Driver mounted on 80° x 80° horn. (4) Measured on axis at 2.83V, 1m, SPL averaged in the frequency range 1500 + 18000 Hz. (3) High pass filter with slope 12dB/oct. or higher.

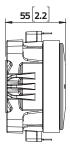
All specifications subject to change without notice_B.a

FREQUENCY RESPONSE



DIMENSIONS mm (in.)







DF10.101LM

Lavoce

1" COMPRESSION DRIVER

FERRITE MAGNET



- 1 INCH CCAW VOICE COIL

- 107 dB/SPL SENSITIVITY
- 30 W PROGRAM POWER HANDLING
- FEM OPTIMIZED MOTOR, PHASEPLUG AND DIAPHRAGM
- 1500 18000 Hz FREQUENCY RANGE
- POLYESTER DIAPHRAGM

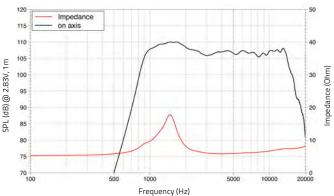
GENERAL SPECIFICATIONS

Throat diameter	mm (in.)	25,4 (1)
Nominal impedance	Ω	8
Minimum impedance	Ω	6,0
Program power (1)	W	30
AES Power rating (2)	W	15
Sensitivity (3)	dB	107
Frequency range	Hz	1500 ÷ 18000
Voice coil diameter	mm (in.)	25,4 (1)
Magnet material	Ferrite	
Magnet OD	mm (in.)	85 (3,3)
Coil material	CCAW	
Former material	Kapton	
Diaphragm material	Polyester	
Surround material	Polyester	
Voice coil Inductance	mH	0,03
Flux density	Т	1,5
Recommended crossover (4)	Hz	2500
Driver displacement volume	l (ft³)	0,2 (0.007)

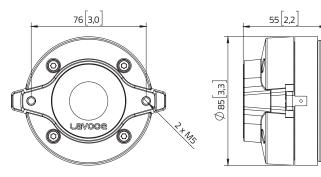
SHIPPING INFORMATION

Net weight	kg (lb.)	0,8 (1.7)
Multipack size (12) W x D x H	mm (in.)	498 x 412 x 98 (19.6 x 16.2 x 3.9)
Multipack weight	kg (lb.)	11,5 (25.2)

FREQUENCY RESPONSE



DIMENSIONS mm (in.)



(1) Program power is defined as 3 dB greater than AES Power. (2) Tested for two hours using a continuous, band-limited (2500-20000 Hz, 12dB/oct.) pink noise signal as per AES 2-1984 Rev. 2003. (3) Driver mounted on HD1003 horn. (4) Measured on axis at 2.83V, 1m, SPL averaged in the frequency range 1500 + 18000 Hz. (3) High pass filter with slope 12dB/oct. or higher.

All specifications subject to change without notice_B.a





DF10.10L

Lavoce

1" COMPRESSION DRIVER

FERRITE MAGNET



- 1 INCH CCAW VOICE COIL

- 107 dB/SPL SENSITIVITY
- 40 W PROGRAM POWER HANDLING
- FEM OPTIMIZED MOTOR, PHASEPLUG AND DIAPHRAGM
- 1500 18000 Hz FREQUENCY RANGE
- HIGH TEMPERATURE POLYMERIC DIAPHRAGM

GENERAL SPECIFICATIONS

-	<i>(</i> ,)	25 ((4)
Throat diameter	mm (in.)	25,4 (1)
Nominal impedance	Ω	8
Minimum impedance	Ω	6,0
Program power (1)	W	40
AES Power rating (2)	W	20
Sensitivity (3)	dB	107
Frequency range	Hz	1500 ÷ 18000
Voice coil diameter	mm (in.)	25,4 (1)
Magnet material	Ferrite	
Magnet OD	mm (in.)	85 (3,3)
Coil material	CCAW	
Former material	Kapton	
Diaphragm material	High temperature polymer	
Surround material	High temperature polymer	
Voice coil Inductance	mH	0,03
Flux density	Т	1,5
Recommended crossover (4)	Hz	2500
Driver displacement volume	l (ft³)	0,2 (0.007)

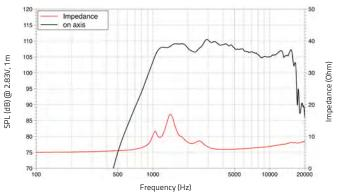
SHIPPING INFORMATION

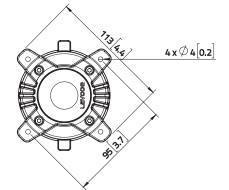
Net weight	kg (lb.)	0,8 (1.7)
Multipack size (12) W x D x H	mm (in.)	498 x 412 x 98 (19.6 x 16.2 x 3.9)
Multipack weight	kg (lb.)	11,5 (25.2)

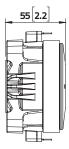
(1) Program power is defined as 3 dB greater than AES Power. (2) Tested for two hours using a continuous, band-limited (2500-20000 Hz, 12dB/oct.) pink noise signal as per AES 2-1984 Rev. 2003. (3) Driver mounted on 80° x 80° horn. (4) Measured on axis at 2.83/1m, SPL averaged in the frequency range 1500 + 18000 Hz. (3) High pass filter with slope 12dB/oct. or higher.

All specifications subject to change without notice_B.a

FREQUENCY RESPONSE









DF10.101L

Lavoce

1" COMPRESSION DRIVER

FERRITE MAGNET



- 1 INCH CCAW VOICE COIL
- 107 dB/SPL SENSITIVITY
- 40 W PROGRAM POWER HANDLING
- FEM OPTIMIZED MOTOR, PHASEPLUG AND DIAPHRAGM
- 1500 18000 Hz FREQUENCY RANGE
- HIGH TEMPERATURE POLYMERIC DIAPHRAGM

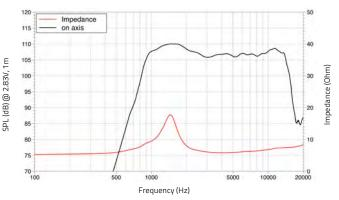
GENERAL SPECIFICATIONS

Throat diameter	mm (in.)	25,4 (1)
Nominal impedance	Ω	8
Minimum impedance	Ω	6,0
Program power (1)	W	40
AES Power rating (2)	W	20
Sensitivity (3)	dB	107
Frequency range	Hz	1500 ÷ 18000
Voice coil diameter	mm (in.)	25,4 (1)
Magnet material	Ferrite	
Magnet OD	mm (in.)	85 (3,3)
Coil material	CCAW	
Former material	Kapton	
Diaphragm material	High temperature polymer	
Surround material	High temperature polymer	
Voice coil Inductance	mH	0,03
Flux density	Т	1,5
Recommended crossover (4)	Hz	2500
Driver displacement volume	l (ft³)	0,2 (0.007)

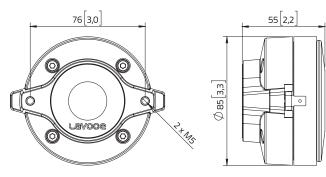
SHIPPING INFORMATION

Net weight	kg (lb.)	0,8 (1.7)
Multipack size (12) W x D x H	mm (in.)	498 x 412 x 98 (19.6 x 16.2 x 3.9)
Multipack weight	kg (lb.)	11,5 (25.2)

FREQUENCY RESPONSE



DIMENSIONS mm (in.)



(1) Program power is defined as 3 dB greater than AES Power. (2) Tested for two hours using a continuous, band-limited (2500-20000 Hz, 12dB/oct.) pink noise signal as per AES 2-1984 Rev. 2003. (3) Driver mounted on HD1003 horn. (4) Measured on axis at 2.83V, 1m, SPL averaged in the frequency range 1500 + 18000 Hz. (3) High pass filter with slope 12dB/oct. or higher.

All specifications subject to change without notice_B.a





DF10.14LM

Lavoce

1" COMPRESSION DRIVER

FERRITE MAGNET



- 1.4 INCH CCAW VOICE COIL - 106 dB/SPL SENSITIVITY
- 50 W PROGRAM POWER HANDLING
- FEM OPTIMIZED MOTOR, PHASEPLUG AND DIAPHRAGM
- 1500 20000 Hz FREQUENCY RANGE
- POLYESTER DIAPHRAGM

GENERAL SPECIFICATIONS

	1	I.
Throat diameter	mm (in.)	25,4 (1)
Nominal impedance	Ω	8
Minimum impedance	Ω	7,4
Program power (1)	W	50
AES Power rating (2)	W	25
Sensitivity (3)	dB	106
Frequency range	Hz	1500 ÷ 20000
Voice coil diameter	mm (in.)	36 (1.4)
Magnet material	Ferrite	
Magnet OD	mm (in.)	90 (3.5)
Coil material	CCAW	
Former material	Kapton	
Diaphragm material	Polyester	
Surround material	Polyester, vented	
Voice coil Inductance	mH	0,09
Flux density	Т	1,5
Recommended crossover (4)	Hz	1700
Driver displacement volume	l (ft³)	0,3 (0.010)

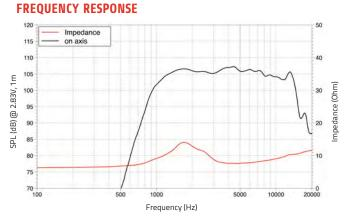
SHIPPING INFORMATION

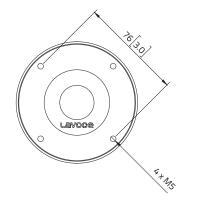
Net weight	kg (lb.)	1 (2.2)
Multipack size (12) W x D x H	mm (in.)	498 x 412 x 98 (19.6 x 16.2 x 3.8)
Multipack weight	kg (lb.)	13,5 (29.7)

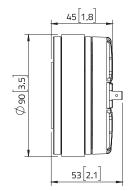
(1) Program power is defined as 3 dB greater than AES Power. (2) Horn loaded test for 2h with continuous, band-limited (1700-20000 Hz, 12dB/oct.) pink noise as per AES 2-1984 Rev. 2003. (3) Measured on axis at 2.83V, 1m, driver loaded with HD1003 horn, SPL averaged in the frequency range 1500 + 20000 Hz. (4) High pass filter with slope 12dB/oct. or higher.

All specifications subject to change without notice_B.a

WWW.LAVOCESPEAKERS.COM











DF10.14M

Lavoce

1" COMPRESSION DRIVER

FERRITE MAGNET



- 1.4 INCH EDGEWOUND CCA VOICE COIL - 106 dB/SPL SENSITIVITY

- 50 W PROGRAM POWER HANDLING
- FEM OPTIMIZED MOTOR, PHASEPLUG AND DIAPHRAGM
- 1500 20000 Hz FREQUENCY RANGE
- POLYESTER DIAPHRAGM

GENERAL SPECIFICATIONS

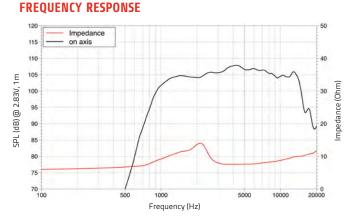
Throat diameter	mm (in.)	25,4 (1)
Nominal impedance	Ω	8
Minimum impedance	Ω	7,4
Program power (1)	W	50
AES Power rating (2)	W	25
Sensitivity (3)	dB	106
Frequency range	Hz	1500 ÷ 20000
Voice coil diameter	mm (in.)	36 (1.4)
Magnet material	Ferrite	
Magnet OD	mm (in.)	90 (3.5)
Coil material	Edgewound CCA	
Former material	Kapton	
Diaphragm material	Polyester	
Surround material	Polyester, vented	
Voice coil Inductance	mH	0,09
Flux density	Т	1,5
Recommended crossover (4)	Hz	1700
Driver displacement volume	l (ft³)	0,3 (0.010)

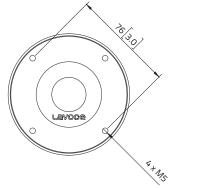
SHIPPING INFORMATION

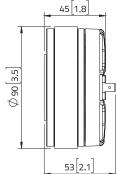
Net weight	kg (lb.)	1 (2.2)
Multipack size (12) W x D x H	mm (in.)	498 x 412 x 98 (19.6 x 16.2 x 3.8)
Multipack weight	kg (lb.)	13,5 (29.7)

(1) Program power is defined as 3 dB greater than AES Power. (2) Horn loaded test for 2h with continuous, band-limited (1700-2000 Hz, 12dB/oct.) pink noise as per AES 2-1984 Rev. 2003. (3) Measured on axis at 2.83V, 1m, driver loaded with HD1003 horn, SPL averaged in the frequency range 1500 + 20000 Hz. (4) High pass filter with slope 12dB/oct. or higher.

All specifications subject to change without notice_B.a











DF10.14

Lavoce

1" COMPRESSION DRIVER

- 1.4 INCH EDGEWOUND CCA VOICE COIL

- FEM OPTIMIZED MOTOR, PHASEPLUG AND DIAPHRAGM

- 60 W PROGRAM POWER HANDLING

- 1500 - 20000 Hz FREQUENCY RANGE

- HIGH TEMPERATURE POLYMERIC DIAPHRAGM

FERRITE MAGNET



GENERAL SPECIFICATIONS

- 106 dB/SPL SENSITIVITY

Throat diameter	mm (in.)	25,4 (1)
Nominal impedance	Ω	8
Minimum impedance	Ω	7,4
Program power (1)	W	60
AES Power rating (2)	W	30
Sensitivity (3)	dB	106
Frequency range	Hz	1500 ÷ 20000
Voice coil diameter	mm (in.)	36 (1.4)
Magnet material	Ferrite	
Magnet OD	mm (in.)	90 (3.5)
Coil material	Edgewound CCA	
Former material	Kapton	
Diaphragm material	High temperature polymer	
Surround material	High temperature polymer, vented	
Voice coil Inductance	mH	0,09
Flux density	Т	1,5
Recommended crossover (4)	Hz	1700
Driver displacement volume	l (ft³)	0,3 (0.010)

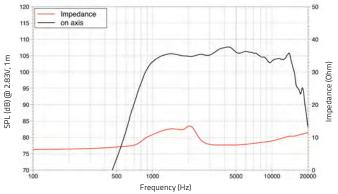
SHIPPING INFORMATION

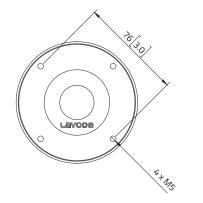
Net weight	kg (lb.)	1 (2.2)
Multipack size (12) W x D x H	mm (in.)	498 x 412 x 98 (19.6 x 16.2 x 3.9)
Multipack weight	kg (lb.)	13,5 (29.7)

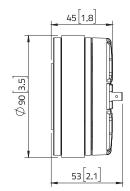
(1) Program power is defined as 3 dB greater than AES Power. (2) Horn loaded test for 2h with continuous, band-limited (1700-20000 Hz, 12dB/oct.) pink noise as per AES 2-1984 Rev. 2003. (3) Measured on axis at 2.83V, 1m, driver loaded with HD1003 horn, SPL averaged in the frequency range 1500 + 20000 Hz. (4) High pass filter with slope 12dB/oct. or higher.

All specifications subject to change without notice_B.a

FREQUENCY RESPONSE











DF10.142LK

Lavoce

1" COMPRESSION DRIVER

FERRITE MAGNET

PRELIMINARY

- 1.4 INCH CCAW VOICE COIL
- 106 dB/SPL SENSITIVITY
- 60 W PROGRAM POWER HANDLING
- FEM OPTIMIZED MOTOR, PHASEPLUG AND DIAPHRAGM
- 1500 20000 Hz FREQUENCY RANGE
- POLYMIDE DIAPHRAGM

GENERAL SPECIFICATIONS

	(;)	25 ((4)
Throat diameter	mm (in.)	25,4 (1)
Nominal impedance	Ω	8
Minimum impedance	Ω	7,4
Program power (1)	W	60
AES Power rating (2)	W	30
Sensitivity (3)	dB	106
Frequency range	Hz	1500 ÷ 20000
Voice coil diameter	mm (in.)	35 (1.4)
Magnet material	Ferrite	
Magnet OD	mm (in.)	90 (3.5)
Coil material	CCAW	
Former material	Kapton	
Diaphragm material	Polymide	
Surround material	Polymide	
Voice coil Inductance	mH	0,09
Flux density	Т	1,5
Recommended crossover (4)	Hz	1800
Driver displacement volume	l (ft³)	0,3 (0.010)

SHIPPING INFORMATION

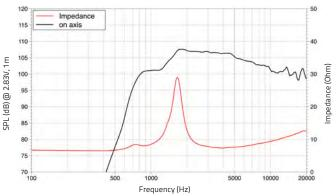
Net weight	kg (lb.)	0,9 (2.0)
Multipack size (12) W x D x H	mm (in.)	498 x 412 x 98 (19.6 x 16.2 x 3.8)
Multipack weight	kg (lb.)	13,5 (29.7)

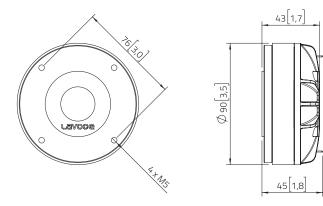
(1) Program power is defined as 3 dB greater than AES Power. (2) Horn loaded test for 2h with continuous, band-limited (1700-2000 Hz, 12dB/oct.) pink noise as per AES 2-1984 Rev. 2003. (3) Measured on axis at 2.83V, 1m, driver loaded with HD1003 horn, SPL averaged in the frequency range 1500 + 20000 Hz. (4) High pass filter with slope 12dB/oct. or higher.

All specifications subject to change without notice_B.a











DF10.17LM

Lavoce

1" COMPRESSION DRIVER

FERRITE MAGNET



GENERAL SPECIFICATIONS

- POLYESTER DIAPHRAGM

- 1.7 INCH CCAW VOICE COIL - 108 dB/SPL SENSITIVITY

- 110 W PROGRAM POWER HANDLING

- 1200 - 18000 Hz FREQUENCY RANGE

- FEM OPTIMIZED MOTOR, PHASEPLUG AND DIAPHRAGM

Throat diameter	mm (in.)	25,4 (1)
Nominal impedance	Ω	8
Minimum impedance	Ω	7,3
Program power (1)	W	110
AES Power rating (2)	W	55
Sensitivity (3)	dB	108
Frequency range	Hz	1200 ÷ 18000
Voice coil diameter	mm (in.)	44,4 (1.7)
Magnet material	Ferrite	
Magnet OD	mm (in.)	102 (4.0)
Coil material	CCAW	
Former material	Fiber Glass	
Diaphragm material	Polyester	
Surround material	Polyester, vented	
Voice coil Inductance	mH	0,08
Flux density	Т	1,4
Recommended crossover (4)	Hz	1600
Driver displacement volume	l (ft³)	0,45 (0.016)

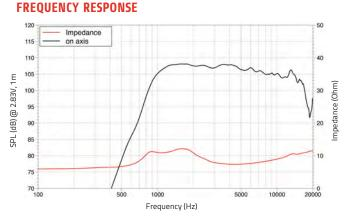
SHIPPING INFORMATION

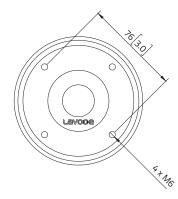
Net weight	kg (lb.)	1,6 (3.5)
Multipack size (9) W x D x H	mm (in.)	460 x 427 x 109 (18.1 x 16.8 x 4.3)
Multipack weight	kg (lb.)	15,9 (35)

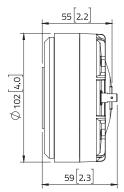
(1) Program power is defined as 3 dB greater than AES Power. (2) Horn loaded test for 2h with continuous, band-limited (1600-20000 Hz, 12dB/oct.) pink noise as per AES 2-1984 Rev. 2003. (3) Measured on axis at 2.83V, 1m, driver loaded with HD1003 horn, SPL averaged in the frequency range 1200 \div 18000 Hz. (4) High pass filter with slope 12dB/oct. or higher.

All specifications subject to change without notice_B.a

WWW.LAVOCESPEAKERS.COM







DF10.17M

Lavoce

1" COMPRESSION DRIVER

FERRITE MAGNET



- 1.7 INCH EDGEWOUND CCA VOICE COIL

- 108 dB/SPL SENSITIVITY
- 110 W PROGRAM POWER HANDLING
- FEM OPTIMIZED MOTOR, PHASEPLUG AND DIAPHRAGM
- 1200 18000 Hz FREQUENCY RANGE
- POLYESTER DIAPHRAGM
- VOICE COIL COPPER DEMODULATION RING

GENERAL SPECIFICATIONS

Throat diameter	mm (in.)	25,4 (1)
Nominal impedance	Ω	8
Minimum impedance	Ω	7,3
Program power (1)	W	110
AES Power rating (2)	W	55
Sensitivity (3)	dB	108
Frequency range	Hz	1200 ÷ 18000
Voice coil diameter	mm (in.)	44,4 (1.7)
Magnet material	Ferrite	
Magnet OD	mm (in.)	102 (4.0)
Coil material	Edgewound CCA	
Former material	Fiber Glass	
Diaphragm material	Polyester	
Surround material	Polyester, vented	
Voice coil Inductance	mH	0,08
Flux density	Т	1,4
Recommended crossover (4)	Hz	1600
Driver displacement volume	l (ft³)	0,45 (0.016)

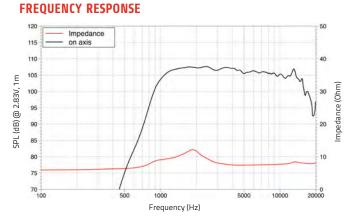
SHIPPING INFORMATION

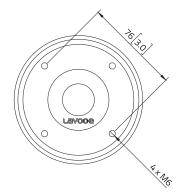
Net weight	kg (lb.)	1,6 (3.5)
Multipack size (9) W x D x H	mm (in.)	460 x 427 x 109 (18.1 x 16.8 x 4.3)
Multipack weight	kg (lb.)	15,9 (35)


(1) Program power is defined as 3 dB greater than AES Power. (2) Horn loaded test for 2h with continuous, band-limited (1600-20000 Hz, 12dB/oct.) pink noise as per AES 2-1984 Rev. 2003. (3) Measured on axis at 2.83V, 1m, driver loaded with HD1003 horn, SPL averaged in the frequency range 1200 ÷ 18000 Hz. (4) High pass filter with slope 12dB/oct. or higher.

All specifications subject to change without notice_B.a

WWW.LAVOCESPEAKERS.COM











DF10.17

Lavoce

1" COMPRESSION DRIVER

FERRITE MAGNET



- 120 W PROGRAM POWER HANDLING - FEM OPTIMIZED MOTOR, PHASEPLUG AND DIAPHRAGM

- 1200 - 18000 Hz FREQUENCY RANGE

- 1.7 INCH EDGEWOUND CCA VOICE COIL

- HIGH TEMPERATURE POLYMERIC DIAPHRAGM
- VOICE COIL COPPER DEMODULATION RING

GENERAL SPECIFICATIONS

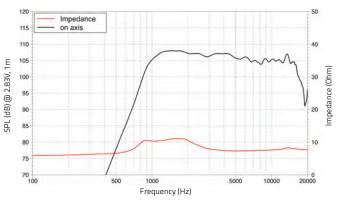
- 108 dB/SPL SENSITIVITY

		1
Throat diameter	mm (in.)	25,4 (1)
Nominal impedance	Ω	8
Minimum impedance	Ω	7,3
Program power (1)	W	120
AES Power rating (2)	W	60
Sensitivity (3)	dB	108
Frequency range	Hz	1200 ÷ 18000
Voice coil diameter	mm (in.)	44,4 (1.7)
Magnet material	Ferrite	
Magnet OD	mm (in.)	102 (4.0)
Coil material	Edgewound CCA	
Former material	Fiber Glass	
Diaphragm material	High temperature polymer	
Surround material	High temperature polymer, vented	
Voice coil Inductance	mH	0,08
Flux density	Т	1,4
Recommended crossover (4)	Hz	1600
Driver displacement volume	l (ft³)	0,45 (0.016)

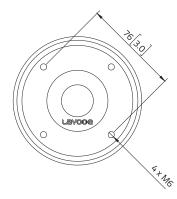
SHIPPING INFORMATION

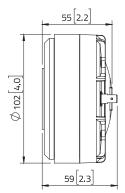
Net weight	kg (lb.)	1,6 (3.5)
Multipack size (9) W x D x H	mm (in.)	460 x 427 x 109 (18.1 x 16.8 x 4.3)
Multipack weight	kg (lb.)	15,9 (35)

FREQUENCY RESPONSE



DIMENSIONS mm (in.)





(1) Program power is defined as 3 dB greater than AES Power. (2) Horn loaded test for 2h with continuous, band-limited (1600-20000 Hz, 12dB/oct.) pink noise as per AES 2-1984 Rev. 2003. (3) Measured on axis at 2.83V, 1m, driver loaded with HD1003 horn, SPL averaged in the frequency range 1200 \div 18000 Hz. (4) High pass filter with slope 12dB/oct. or higher.

All specifications subject to change without notice_B.a

WWW.LAVOCESPEAKERS.COM





Lavoce Italiana sales@lavocespeakers.com sales.cn@lavocespeakers.com

DF10.17T

Lavoce

1" COMPRESSION DRIVER

- 1.7 INCH EDGEWOUND CCA VOICE COIL

- FEM OPTIMIZED MOTOR, PHASEPLUG AND DIAPHRAGM

- 120 W PROGRAM POWER HANDLING

- 1200 - 18000 Hz FREQUENCY RANGE
 - TITANIUM DIAPHRAGM AND SUSPENSION
 - VOICE COIL COPPER DEMODULATION RING

FERRITE MAGNET



- 106 dB/SPL SENSITIVITY

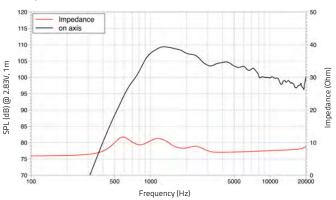
GENERAL SPECIFICATIONS

Throat diameter	mm (in.)	25,4 (1)
Nominal impedance	Ω	8
Minimum impedance	Ω	7,3
Program power (1)	W	120
AES Power rating (2)	W	60
Sensitivity (3)	dB	106
Frequency range	Hz	1200 ÷ 18000
Voice coil diameter	mm (in.)	44,4 (1.7)
Magnet material	Ferrite	
Magnet OD	mm (in.)	102 (4.0)
Coil material	Edgewound CCA	
Former material	Fiber Glass	
Diaphragm material	Titanium	
Surround material	Titanium	
Voice coil Inductance	mH	0,08
Flux density	Т	1,4
Recommended crossover (4)	Hz	1500
Driver displacement volume	l (ft³)	0,45 (0.016)

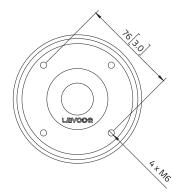
SHIPPING INFORMATION

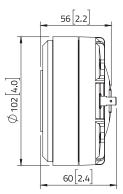
Net weight	kg (lb.)	1,6 (3.5)
Multipack size (9) W x D x H	mm (in.)	460 x 427 x 109 (18.1 x 16.8 x 4.3)
Multipack weight	kg (lb.)	15,9 (35)

FREQUENCY RESPONSE



DIMENSIONS mm (in.)





(1) Program power is defined as 3 dB greater than AES Power. (2) Horn loaded test for 2h with continuous, band-limited (1500-2000 Hz, 12dB/oct.) pink noise as per AES 2-1984 Rev. 2003. (3) Measured on axis at 2.83V, 1m, driver loaded with HD1003 horn, SPL averaged in the frequency range 1200 \div 18000 Hz. (4) High pass filter with slope 12dB/oct. or higher.

All specifications subject to change without notice_B.a





DF14.30T

Lavoce

1.4" COMPRESSION DRIVER

FERRITE MAGNET



- 3 INCH EDGEWOUND CCA VOICE COIL - 107.5 dB/SPL SENSITIVITY

- 220 W PROGRAM POWER HANDLING
- FEM OPTIMIZED MOTOR, PHASEPLUG AND DIAPHRAGM
- 500 18000 Hz FREQUENCY RANGE
- TITANIUM DIAPHRAGM

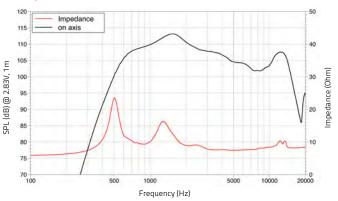
GENERAL SPECIFICATIONS

Throat diameter	mm (in.)	36 (1.4)
Nominal impedance	Ω	8
Minimum impedance	Ω	7,6
Program power (1)	W	220
AES Power rating (2)	W	110
Sensitivity (3)	dB	107.5
Frequency range	Hz	500 ÷ 18000
Voice coil diameter	mm (in.)	75 (3)
Magnet material	Ferrite	
Magnet OD	mm (in.)	165 (6.5)
Coil material	Edgewound CCA	
Former material	Kapton	
Diaphragm material	Titanium	
Surround material	Titanium	
Voice coil Inductance	mH	0,1
Flux density	Т	1,75
Recommended crossover (4)	Hz	1000
Driver displacement volume	l (ft³)	0,75 (0.026)

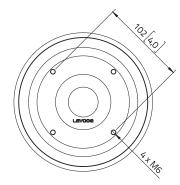
SHIPPING INFORMATION

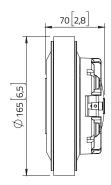
Net weight	kg (lb.)	4,2 (9.3)
Multipack size (4) W x D x H	mm (in.)	450 x 423 x 147 (17.7 x 16.6 x 5.8)
Multipack weight	kg (lb.)	18,9 (41.7)

FREQUENCY RESPONSE



DIMENSIONS mm (in.)





(1) Program power is defined as 3 dB greater than AES Power. (2) Horn loaded test for 2h with continuous, band-limited (1000-20000 Hz, 12dB/oct.) pink noise as per AES 2-1984 Rev. 2003. (3) Measured on axis at 2.83V, 1m, driver loaded with 80° x 60° horn, SPL averaged in the frequency range 500 \div 18000 Hz. (4) High pass filter with slope 12dB/oct. or higher.

All specifications subject to change without notice_B.a



DF20.30T

Lavoce

2" COMPRESSION DRIVER

FERRITE MAGNET



- 500 - 18000 Hz FREQUENCY RANGE

- 3 INCH EDGEWOUND CCA VOICE COIL

- 220 W PROGRAM POWER HANDLING

- TITANIUM DIAPHRAGM

- 107.5 dB/SPL SENSITIVITY

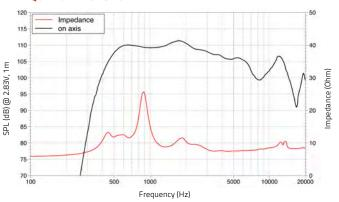
GENERAL SPECIFICATIONS

		L. C.
Throat diameter	mm (in.)	50 (2)
Nominal impedance	Ω	8
Minimum impedance	Ω	7,6
Program power (1)	W	220
AES Power rating (2)	W	110
Sensitivity (3)	dB	107.5
Frequency range	Hz	500 ÷ 18000
Voice coil diameter	mm (in.)	75 (3)
Magnet material	Ferrite	
Magnet OD	mm (in.)	165 (6.5)
Coil material	Edgewound CCA	
Former material	Kapton	
Diaphragm material	Titanium	
Surround material	Titanium	
Voice coil Inductance	mH	0,1
Flux density	Т	1,75
Recommended crossover (4)	Hz	1000
Driver displacement volume	l (ft³)	0,75 (0.026)

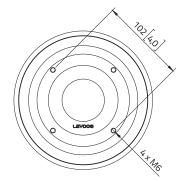
SHIPPING INFORMATION

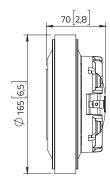
Net weight	kg (lb.)	4,1 (9)
Multipack size (4) W x D x H	mm (in.)	450 x 423 x 147 (17.7 x 16.6 x 5.8)
Multipack weight	kg (lb.)	18,6 (41)

FREQUENCY RESPONSE



DIMENSIONS mm (in.)





(1) Program power is defined as 3 dB greater than AES Power. (2) Horn loaded test for 2h with continuous, band-limited (1000-20000 Hz, 12dB/oct.) pink noise as per AES 2-1984 Rev. 2003. (3) Measured on axis at 2.83V, 1m, driver loaded with 90° x 40° horn, SPL averaged in the frequency range 500 \div 18000 Hz. **(4)** High pass filter with slope 12dB/oct. or higher.

All specifications subject to change without notice_B.a





COMPRESSION DRIVER HORNS

FOR YOUR MOST CHALLENGING PROJECTS

Lavoce

Our launch into premium compression driver horns starts with four aluminium construction 1" and 1.4" throat entry designs, which perfectly complement our existing range of DN10 and DN14 neodymium magnet compression drivers and DF10 and DF14 ferrite magnet compression drivers.

Our 1" throat entry HD1003 and HD1004 exponential horns, and 1.4" throat entry HD1402 and HD1403 constant directivity horns, have each been carefully designed to deliver consistent dispersion and coverage across their frequency range, optimised extended frequency responses, low distortion, and the perfect partnership when loading with a compression driver.

A premium design approach is applied to everything we do and is expressed in our Compression Driver Horns, developed using Finite Element Analysis (FEA) and placed through our own demanding testing and QC measurement standards.

FEATURES FOUND IN HD1003 AND HD1004 (1" THROAT ENTRY) AND HD1402 AND HD1403 (1.4" THROAT ENTRY) HORNS:

- Optimised on-axis and off-axis frequency response
- Very low distortion at high SPL
- Die-cast aluminium construction
- HD1003 1" Throat entry / 90° x 40° dispersion / Exponential (OEM only)
- HD1004 1" Throat entry / 90°x 60° dispersion / Exponential
- HD1402 1.4" Throat entry / 60° x 40° dispersion / Constant directivity (OEM only)
- HD1403 1.4" Throat entry / 80°x 60° dispersion / Constant directivity

Lavoce Italiana



HD1003

1" THROAT ENTRY HORN

Lavoce

OEM only

- 90° X 40° NOMINAL COVERAGE
- CUT-OFF FREQUENCY 1000 Hz
- ALUMINIUM CONSTRUCTION **TO ENSURE HIGH MECHANICAL** STRENGHT AND HEAT DISSIPATION
- FEM OPTIMIZED EXPONENTIAL FLARE



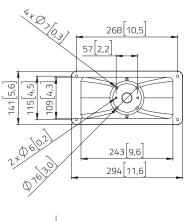
GENERAL SPECIFICATIONS

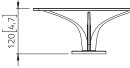
Throat diameter	mm (in.)	25 (1)
Horizontal nominal coverage	0	90
Vertical nominal coverage	0	40
Cutoff Frequency	Hz	1000
Material	Aluminium	

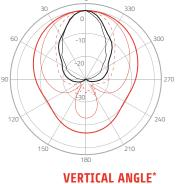
SHIPPING INFORMATION

Net weight	kg (lb.)	0,5 (1.1)	
Multipack size (18)	mm	614 x 502 x 238	
WxDxH	(in.)	(24.2 x 19.8 x 9.4)	
Multipack weight	kg (lb.)	12,5 (27.5)	

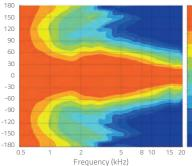
DIMENSIONS mm (in.)

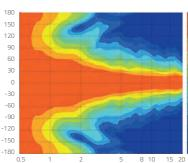






HORIZONTAL ANGLE*





10 Frequency (kHz)

2 kHZ 4 kHZ 16 kHZ 8 kHZ





180

1 kHZ

Lavoce Italiana sales@lavocespeakers.com sales.cn@lavocespeakers.com

* Horn measured using LAVOCE DN10.17T compression driver

All specifications subject to change without notice_B.a

HD1004

- 90° X 60° NOMINAL COVERAGE - CUT-OFF FREQUENCY 1200 Hz


HIGH MECHANICAL STRENGHT AND HEAT DISSIPATION

- ALUMINIUM CONSTRUCTION TO ENSURE

- FEM OPTIMIZED EXPONENTIAL FLARE

1" THROAT ENTRY HORN





GENERAL SPECIFICATIONS

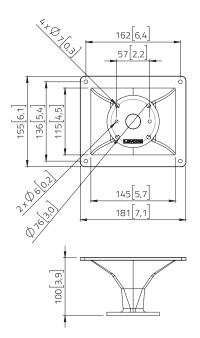
Throat diameter	mm (in.)	25 (1)
Horizontal nominal coverage	0	90
Vertical nominal coverage	0	60
Cutoff Frequency	Hz	1200
Material	Aluminium	ı

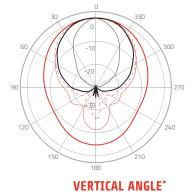
SHIPPING INFORMATION

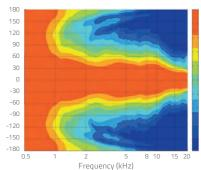
HORIZONTAL ANGLE*

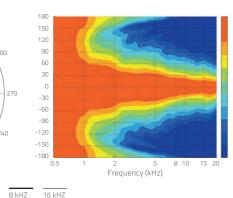
Net weight	kg (lb.)	0,5 (1.1)	
Multipack size (18)	mm	614 x 502 x 238	
WxDxH	(in.)	(24.2 x 19.8 x 9.4)	
Multipack weight	kg (lb.)	12,5 (27.5)	

DIMENSIONS mm (in.)









* Horn measured using LAVOCE DN10.17T compression driver All specifications subject to change without notice_B.a

WWW.LAVOCESPEAKERS.COM



180

1 kHZ

2 kHZ

4 kHZ

Lavoce Italiana sales@lavocespeakers.com sales.cn@lavocespeakers.com

104

HD1402

1,4" THROAT ENTRY HORN

Lavoce

OEM only

- 60° X 40° NOMINAL COVERAGE
- CUT-OFF FREQUENCY 800 Hz
- ALUMINIUM CONSTRUCTION **TO ENSURE HIGH MECHANICAL** STRENGHT AND HEAT DISSIPATION
- FEM OPTIMIZED FOR CONSTANT DIRECTIVITY



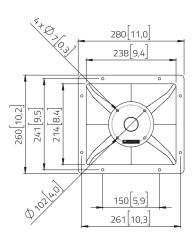
GENERAL SPECIFICATIONS

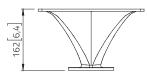
Throat diameter	mm (in.)	36 (1,4)
Horizontal nominal coverage	0	60
Vertical nominal coverage	0	40
Cutoff Frequency	Hz	800
Material	Aluminium	

SHIPPING INFORMATION

Net weight	kg (lb.)	1,5 (3.3)	
Multipack size (1)	mm	290 x 280 x 131	
WxDxH	(in.)	(11.4 x 11 x 5.2)	
Multipack weight	kg (lb.)	1,8 (3.9)	

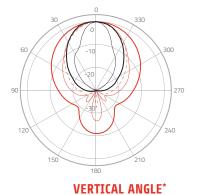
DIMENSIONS mm (in.)

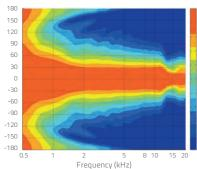


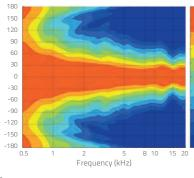


* Horn measured using LAVOCE DN14.30T compression driver

All specifications subject to change without notice_B.a







16 kHZ 8 kHZ

2 kHZ 4 kHZ 1 kHZ

WWW.LAVOCESPEAKERS.COM



180

105

HORIZONTAL ANGLE*

HD1403

- 80° X 60° NOMINAL COVERAGE - CUT-OFF FREQUENCY 900HZ - ALUMINIUM CONSTRUCTION **TO ENSURE HIGH MECHANICAL**

STRENGHT AND HEAT DISSIPATION - FEM OPTIMIZED FOR CONSTANT

1,4" THROAT ENTRY HORN

Lavoce



GENERAL SPECIFICATIONS

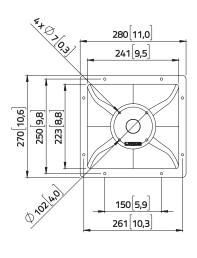
DIRECTIVITY

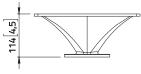
Throat diameter	mm (in.)	36 (1,4)
Horizontal nominal coverage	0	80
Vertical nominal coverage	0	60
Cutoff Frequency	Hz	900
Material	Aluminium	

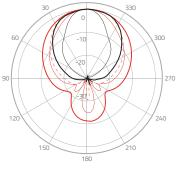
SHIPPING INFORMATION

Net weight	kg (lb.)	1,5 (3.3)	
Multipack size (1)	mm	290 x 280 x 131	
WxDxH	(in.)	(11.4 x 11 x 5.2)	
Multipack weight	kg (lb.)	1,8 (3.9)	

DIMENSIONS mm (in.)

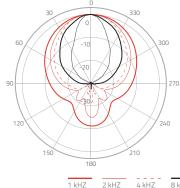


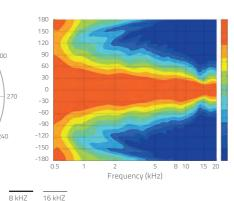




180 150 120 90 60 30 0 -30 -60 -90 -120 -150 -180 10 Frequency (kHz)







* Horn measured using LAVOCE DN14.30T compression driver All specifications subject to change without notice_B.a

WWW.LAVOCESPEAKERS.COM



Lavoce Italiana sales@lavocespeakers.com sales.cn@lavocespeakers.com

HORIZONTAL ANGLE*

SMALL SIZE FULLRANGES

FOR YOUR MOST CHALLENGING PROJECTS

Lavoce

Lavoce engineers have been developing clever small size fullrange speakers for decades, so it is no surprise many of the world's leading professional audio manufacturers choose to use them in their column array sound systems today.

Our comprehensive range of neodymium and ferrite magnet 2", 3" and 4" fullrange speakers are selected for many innovative multiple driver products, due to their optimized HF frequency response, which can negate the need for an additional HF device and crossover network, and their perfect balance of performance and price.

A premium design approach is applied to everything we do and is expressed in our Small Size Fullranges, developed using Finite Element Analysis (FEA) and placed through our own demanding testing and QC measurement standards.

FEATURES FOUND IN FSN (NEO) AND FSF (FERRITE) SMALL SIZE FULLRANGES:

- Wide and Extended Frequency Response to offer flexibility in design and additional HF energy for multiple driver systems.
- High Power Handling and Sensitivity
- Optimized Cone Profile and Surround ensure a very linear response through the frequency range
- **Waterproof Treated Cone Paper** to repel water and the impact of changing humidity conditions to the performance of the speaker.
- Shorting Copper Sleeve for extended frequency response
- **Resonant Free Basket design** ensures there are no unwanted resonances coming from the basket.

SELECTED MODELS USE:

- Lightweight and Powerful neo motor structures.
- Die-cast Aluminium Basket to enhance heat dissipation from the voice coil and styling.
- **CCAW** (Copper Clad Aluminium) voice coil wire is used when a lighter moving mass is required to enhance sensitivity.
- Flat Basket Flange for easy mounting and design.



FSF020.50

Lavoce

2" FULLRANGE

FERRITE MAGNET STEEL BASKET DRIVER



- 0.5 INCH COPPER VOICE COIL

- 84,5 dB/SPL SENSITIVITY
- 20 WATT PROGRAM POWER HANDLING
- FEM OPTIMIZED MOTOR AND SUSPENSIONS
- VERY LIGHT MEMBRANE, FOR EXTENDED FREQUENCY RESPONSE

GENERAL SPECIFICATIONS

Nominal diameter	mm (in.)	50 (2)	
Nominal impedance	Ω	8	
Minimum impedance	Ω	7,8	
Program power (1)	W	20	
AES Power rating (2)	W	10	
Sensitivity (3)	dB	84,5	
Frequency range	Hz	200 ÷ 20000	
Voice coil diameter	mm (in.)	14 (0.5)	
Chassis material	Steel		
Magnet material	Ferrite		
Magnet dimensions	mm	45 x 18 x 10	
OD x ID x h	(in.)	(1.77 x 0.71 x 0.39)	
Coil material	Copper		
Former material	Polyimide		
Cone material	Water Proof Treated Paper		
Surround material	Polycotton		
Xmax (4)	mm (in.)	1 (0.04)	
Xmech (5)	mm (in.)	0,8 (0.03)	
Gap height	mm (in.)	3 (0.12)	
Voice coil winding height	mm (in.)	2,6 (0.1)	
Driver displacement volume	(ft³)	0,036 (0.001)	

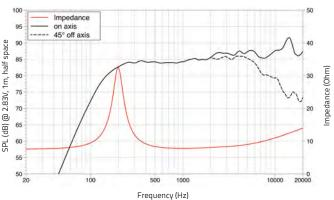
SMALL SIGNAL PARAMETERS

DC resistance	Re	Ohm	7.5
Resonance frequency	Fs	Hz	200
Moving mass	Mms	g (oz)	0,6 (0.02)
Compliance	Cms	mm/N	1,00
Force factor	BxL	N/A	2,3
Mechanical Q-factor	Qms		3,80
Electrical Q-factor	Qes		1,15
Total Q-factor	Qts		0,89
Equivalent air volume	Vas	l (ft³)	0,25 (0.01)
Voice coil Inductance	Le	mH	0,10
Diaphragm area	Sd	cm² (in.²)	13 (2.03)
Reference efficiency	Eta O	%	0,16

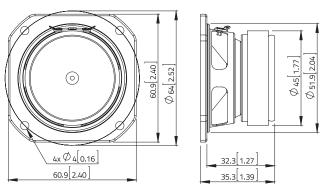
SHIPPING INFORMATION

Net weight	kg (lb.)	0,15 (0.34)
Multipack size (60)	mm	440 x 397 x 182
WxDxH	(in.)	(17.3 x 15.6 x 7.2)
Multipack weight	kg (lb.)	13,1 (28.9)

FREQUENCY RESPONSE



DIMENSIONS mm (in.)



(1) Program power is defined as 3 dB greater than AES Power. (2) Tested for two hours using a continuous, band-limited pink noise signal as per AES 2-1984 Rev. 2003. Loudspeaker tested in free air. (3) From T/S parameters, measured with Klippel DA LPM module. (4) The Xmax is calculated as: (Hvc - Hg)/2+ Hg/4. Hvc is the voice coil height and Hg the gap height. (5) The Xmech is calculated as: (Hvc - Hg)/2+ (Hg-2). Hvc is the voice coil height and Hg the gap height. (6) Thiele-Small parameters are measured after preconditioning: a) at 20°C- 22°C, 50% humidity for 2 hours; b) by Klippel LSI measurement.

All specifications subject to change without notice_B.a



Lavoce Italiana

FSN020.71F

Lavoce

2" FULLRANGE

NEODYMIUM MAGNET STEEL BASKET DRIVER



- 0.75 INCH CCAW VOICE COIL
- 87 dB/SPL SENSITIVITY
- 30 WATT PROGRAM POWER HANDLING
- FEM OPTIMIZED MOTOR AND SUSPENSIONS
- COPPER RING FOR EXTENDED FREQUENCY RESPONSE
- RESONANCE FREE AND HEAVY DUTY STEEL BASKET DESIGN
- FLAT BASKET FLANGE FOR EASY MOUNTING

GENERAL SPECIFICATIONS

Nominal diameter	mm (in.)	50 (2)	
Nominal impedance	Ω	8	
Minimum impedance	Ω	6,8	
Program power (1)	W	30	
AES Power rating (2)	W	15	
Sensitivity (3)	dB	87	
Frequency range	Hz	200 ÷ 20000	
Voice coil diameter	mm (in.)	20 (0.75)	
Chassis material	Steel		
Magnet material	Neodymium		
Magnet dimensions	mm 19x5 + 19x3		
OD x h	(in.)	(0.75x0.2+0.75x0.1)	
Coil material	CCAW		
Former material	Polyimide		
Cone material	Water Proof Treated Paper		
Surround material	Polycotton		
Xmax (4)	mm (in.)	2,4 (0.09)	
Xmech (5)	mm (in.)	2,6 (0.1)	
Gap height	mm (in.)	3 (0.12)	
Voice coil winding height	mm (in.)	6,2 (0.24)	
Driver displacement volume	(ft³)	0,028 (0.001)	

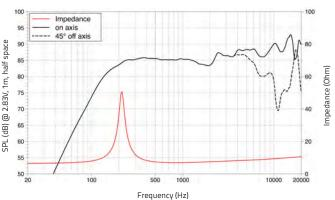
SMALL SIGNAL PARAMETERS

DC resistance	Re	Ohm	6,4
Resonance frequency	Fs	Hz	212
Moving mass	Mms	g (oz)	1,1 (0.04)
Compliance	Cms	mm/N	0,48
Force factor	BxL	N/A	3,2
Mechanical Q-factor	Qms		6,3
Electrical Q-factor	Qes		0,94
Total Q-factor	Qts		0,82
Equivalent air volume	Vas	l (ft³)	0,2 (0.01)
Voice coil Inductance	Le	mH	0,06
Diaphragm area	Sd	cm ² (in. ²)	17,4 (2.7)
Reference efficiency	Eta O	%	0,2

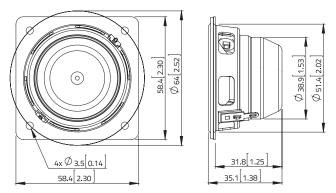
SHIPPING INFORMATION

Net weight	kg (lb.)	0,15 (0.34)
Multipack size (60)	mm	440 x 397 x 182
WxDxH	(in.)	(17.3 x 15.6 x 7.2)
Multipack weight	kg (lb.)	12,9 (28.5)

FREQUENCY RESPONSE



DIMENSIONS mm (in.)



(1) Program power is defined as 3 dB greater than AES Power. (2) Tested for two hours using a continuous, band-limited pink noise signal as per AES 2-1984 Rev. 2003. Loudspeaker tested in free air. (3) From T/S parameters, measured with Klippel DA LPM module. (4) The Xmax is calculated as: (Hvc - Hg)/2+ Hg/4. Hvc is the voice coil height and Hg the gap height. (5) The Xmeth is calculated as: (Hvc - Hg)/2+(Hg-2). Hvc is the voice coil height and Hg the gap height. (6) Thiele-Small parameters are measured after preconditioning: a) at 20°C- 22°C, 50% humidity for 2 hours; b) by Klippel LSI measurement.

All specifications subject to change without notice_B.a



FSN020.72

Lavoce

2" FULLRANGE

NEODYMIUM MAGNET STEEL BASKET DRIVER



- 0.75 INCH CCAW VOICE COIL
- 85 dB/SPL SENSITIVITY
- 30 WATT PROGRAM POWER HANDLING
- FEM OPTIMIZED MOTOR AND SUSPENSIONS
- COPPER RING FOR EXTENDED FREQUENCY RESPONSE
- RESONANCE FREE AND HEAVY DUTY STEEL BASKET DESIGN
- RUBBER SURROUND MATERIAL

GENERAL SPECIFICATIONS

No sector al discus atom		50 (2)	
Nominal diameter	mm (in.)	50 (2)	
Nominal impedance	Ω	8	
Minimum impedance	Ω	6,6	
Program power (1)	W	30	
AES Power rating (2)	W	15	
Sensitivity (3)	dB	85	
Frequency range	Hz	200 ÷ 20000	
Voice coil diameter	mm (in.)	20 (0.75)	
Chassis material	Steel		
Magnet material	Neodymium		
Magnet dimensions	mm 19x5 + 19x3		
OD x h	(in.)	(0.75x0.2 + 0.75x0.1)	
Coil material	CCAW		
Former material	Polyimide		
Cone material	Water Proof Treated Paper		
Surround material	Rubber		
Xmax (4)	mm (in.)	2,4 (0.09)	
Xmech (5)	mm (in.)	2,7 (0.1)	
Gap height	mm (in.)	3 (0.12)	
Voice coil winding height	mm (in.)	6,3 (0.25)	
Driver displacement volume	l (ft³)	0,03 (0.001)	

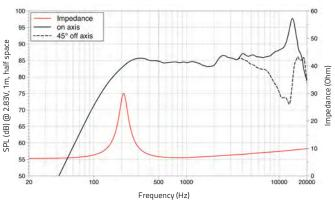
SMALL SIGNAL PARAMETERS

DC resistance	Re	Ohm	6,2
Resonance frequency	Fs	Hz	210
Moving mass	Mms	g (oz)	1,4 (0.05)
Compliance	Cms	mm/N	0,4
Force factor	BxL	N/A	3,2
Mechanical Q-factor	Qms		4,4
Electrical Q-factor	Qes		1,16
Total Q-factor	Qts		0,92
Equivalent air volume	Vas	l (ft³)	0,17 (0.01)
Voice coil Inductance	Le	mH	0,06
Diaphragm area	Sd	cm ² (in. ²)	17,4 (2.7)
Reference efficiency	Eta O	%	0,13

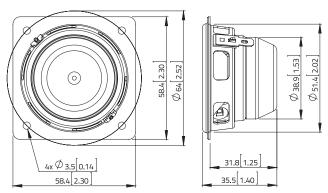
SHIPPING INFORMATION

Net weight	kg (lb.)	0,15 (0.34)
Multipack size (60)	mm	440 x 397 x 182
WxDxH	(in.)	(17.3 x 15.6 x 7.2)
Multipack weight	kg (lb.)	12,8 (28.2)

FREQUENCY RESPONSE



DIMENSIONS mm (in.)



(1) Program power is defined as 3 dB greater than AES Power. (2) Tested for two hours using a continuous, band-limited pink noise signal as per AES 2-1984 Rev. 2003. Loudspeaker tested in free air. (3) From T/S parameters, measured with Klippel DA LPM module. (4) The Xmax is calculated as: (Hvc - Hg)/2+ Hg/4. Hvc is the voice coil height and Hg the gap height. (5) The Xmeth is calculated as: (Hvc - Hg)/2+(Hg-2). Hvc is the voice coil height and Hg the gap height. (6) Thiele-Small parameters are measured after preconditioning: a) at 20°C- 22°C, 50% humidity for 2 hours; b) by Klippel LSI measurement.

All specifications subject to change without notice_B.a



Lavoce Italiana

FSN021.00

Lavoce

2" FULLRANGE

NEODYMIUM MAGNET STEEL BASKET DRIVER



- 1 INCH CCAW VOICE COIL
- 88 dB/SPL SENSITIVITY
- 40 WATT PROGRAM POWER HANDLING
- FEM OPTIMIZED MOTOR AND SUSPENSIONS
- COPPER RING FOR EXTENDED FREQUENCY RESPONSE
- RESONANCE FREE AND HEAVY DUTY STEEL BASKET DESIGN
- FLAT BASKET FLANGE FOR EASY MOUNTING

GENERAL SPECIFICATIONS

Nominal diameter	mm (in.)	50 (2)	
	. ,	8	
Nominal impedance	Ω	-	
Minimum impedance	Ω	6,2	
Program power (1)	W	40	
AES Power rating (2)	W	20	
Sensitivity (3)	dB	88	
Frequency range	Hz	200 ÷ 20000	
Voice coil diameter	mm (in.)	25,4 (1)	
Chassis material	Steel		
Magnet material	Neodymium		
Magnet dimensions	mm 24,9 x 3,8 + 22 x 2,5		
OD x h	(in.)	(0,94 x 0,15) + (0,84 x 0,1)	
Coil material	CCAW		
Former material	Polyimide		
Cone material	Water Proof Treated Paper		
Surround material	Polycotton		
Xmax (4)	mm (in.)	1,8 (0.07)	
Xmech (5)	mm (in.)	2,4 (0.09)	
Gap height	mm (in.)	3,5 (0.14)	
Voice coil winding height	mm (in.)	5,3 (0.21)	
Driver displacement volume	(ft³)	0,024 (0.001)	

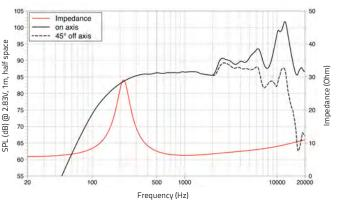
SMALL SIGNAL PARAMETERS

DC resistance	Re	Ohm	5,7
Resonance frequency	Fs	Hz	220
Moving mass	Mms	g (oz)	1,25 (0.04)
Compliance	Cms	mm/N	0,4
Force factor	BxL	N/A	3,6
Mechanical Q-factor	Qms		3,00
Electrical Q-factor	Qes		0,73
Total Q-factor	Qts		0,59
Equivalent air volume	Vas	l (ft³)	0,2 (0.01)
Voice coil Inductance	Le	mH	0,07
Diaphragm area	Sd	cm ² (in. ²)	19 (2.95)
Reference efficiency	Eta O	%	0,30

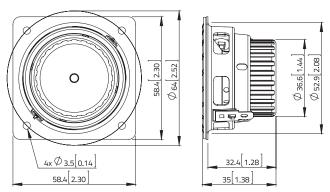
SHIPPING INFORMATION

Net weight	kg (lb.)	0,12 (0.27)
Multipack size (60)	mm	440 x 397 x 182
WxDxH	(in.)	(17.3 x 15.6 x 7.2)
Multipack weight	kg (lb.)	11,6 (25.4)

FREQUENCY RESPONSE



DIMENSIONS mm (in.)



(1) Program power is defined as 3 dB greater than AES Power. (2) Tested for two hours using a continuous, band-limited pink noise signal as per AES 2-1984 Rev. 2003. Loudspeaker tested in free air. (3) From T/S parameters, measured with Klippel DA LPM module. (4) The Xmax is calculated as: (Hvc - Hg)/2+ Hg/4. Hvc is the voice coil height and Hg the gap height. (5) The Xmeth is calculated as: (Hvc - Hg)/2+(Hg-2). Hvc is the voice coil height and Hg the gap height. (6) Thiele-Small parameters are measured after preconditioning: a) at 20°C- 22°C, 50% humidity for 2 hours; b) by Klippel LSI measurement.

All specifications subject to change without notice_B.a



FSF030.70

Lavoce

3" FULLRANGE

FERRITE MAGNET STEEL BASKET DRIVER

- 0.75 INCH CCAW VOICE COIL
- 87,5 dB/SPL SENSITIVITY
- 60 WATT PROGRAM POWER HANDLING
- FEM OPTIMIZED MOTOR AND SUSPENSIONS
- COPPER RING FOR EXTENDED FREQUENCY RESPONSE
- RESONANCE FREE AND HEAVY DUTY STEEL BASKET DESIGN
- RUBBER SURROUND MATERIAL

GENERAL SPECIFICATIONS

		(-)	
Nominal diameter	mm (in.)	70 (3)	
Nominal impedance	Ω	8	
Minimum impedance	Ω	6,9	
Program power (1)	W	60	
AES Power rating (2)	W	30	
Sensitivity (3)	dB	87,5	
Frequency range	Hz	120 ÷ 21000	
Voice coil diameter	mm (in.)	20 (0.75)	
Chassis material	Steel		
Magnet material	Ferrite		
Magnet dimensions	mm	70 x 32 x 15	
OD x ID x h	(in.)	(2.8 x 1.26 x 0.6)	
Coil material	CCAW		
Former material	Glass Fiber		
Cone material	Water Proof Treated Paper		
Surround material	Rubber		
Xmax (4)	mm (in.) 2,1 (0,08)		
Xmech (5)	mm (in.)	3,1 (0.12)	
Gap height	mm (in.)	4 (0.16)	
Voice coil winding height	mm (in.)	6,2 (0.24)	
Driver displacement volume	(ft³)	0,13 (0.004)	

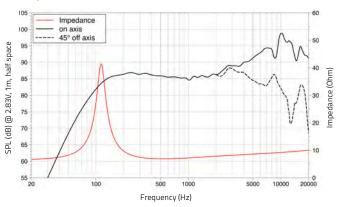
SMALL SIGNAL PARAMETERS

DC resistance	Re	Ohm	6,4
Resonance frequency	Fs	Hz	114
Moving mass	Mms	g (oz)	2 (0.07)
Compliance	Cms	mm/N	0,9
Force factor	BxL	N/A	3,3
Mechanical Q-factor	Qms		4,6
Electrical Q-factor	Qes		0,85
Total Q-factor	Qts		0,72
Equivalent air volume	Vas	(ft³)	1,4 (0.05)
Voice coil Inductance	Le	mH	0,05
Diaphragm area	Sd	cm ² (in. ²)	33,2 (5.15)
Reference efficiency	Eta O	%	0,24

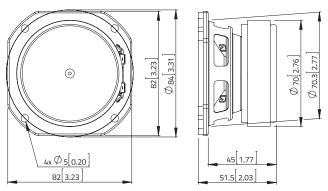
SHIPPING INFORMATION

Net weight	kg (lb.)	0,5 (1.1)
Multipack size (20)	mm	587 x 238 x 173
WxDxH	(in.)	(23.1 x 9.4 x 6.8)
Multipack weight	kg (lb.)	12,3 (27.1)

FREQUENCY RESPONSE



DIMENSIONS mm (in.)



(1) Program power is defined as 3 dB greater than AES Power. (2) Tested for two hours using a continuous, band-limited pink noise signal as per AES 2-1984 Rev. 2003. Loudspeaker tested in free air. (3) From T/S parameters, measured with Klippel DA LPM module. (4) The Xmax is calculated as: (Hvc - Hg)/2+ Hg/4. Hvc is the voice coil height and Hg the gap height. (5) The Xmeth is calculated as: (Hvc - Hg)/2+(Hg-2). Hvc is the voice coil height and Hg the gap height. (6) Thiele-Small parameters are measured after preconditioning: a) at 20°C- 22°C, 50% humidity for 2 hours; b) by Klippel LSI measurement.

All specifications subject to change without notice_B.a



Lavoce Italiana

FSN030.71

Lavoce

3" FULLRANGE

NEODYMIUM MAGNET STEEL BASKET DRIVER



- 0,75 INCH CCAW VOICE COIL
- 89 dB/SPL SENSITIVITY
- 60 WATT PROGRAM POWER HANDLING
- FEM OPTIMIZED MOTOR AND SUSPENSIONS
- COPPER RING FOR EXTENDED FREQUENCY RESPONSE
- RESONANCE FREE AND HEAVY DUTY STEEL BASKET DESIGN
- RUBBER SURROUND MATERIAL

GENERAL SPECIFICATIONS

Nominal diameter	mm (in.)	70 (3)	
Nominal impedance	Ω	8	
Minimum impedance	Ω	7	
Program power (1)	W	60	
AES Power rating (2)	W	30	
Sensitivity (3)	dB	89	
Frequency range	Hz	120 ÷ 21000	
Voice coil diameter	mm (in.)	20 (0.75)	
Chassis material	Steel		
Magnet material	Neodymium		
Magnet dimensions	mm	45 x 25 x 3,5	
OD x ID x h	(in.)	(1.77 x 0.98 x 0.14)	
Coil material	CCAW		
Former material	Glass fiber		
Cone material	Water Proof Treated Paper		
Surround material	Rubber		
Xmax (4)	mm (in.)	2,1 (0.08)	
Xmech (5)	mm (in.)	3,1 (0.12)	
Gap height	mm (in.)	4 (0.16)	
Voice coil winding height	mm (in.)	6,2 (0.24)	
Driver displacement volume	(ft³)	0,05 (0.002)	

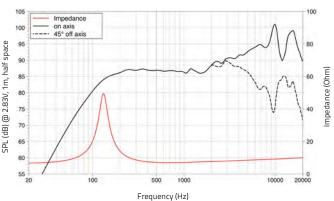
SMALL SIGNAL PARAMETERS

DC resistance	Re	Ohm	6.4
DC resistance	ке	Unin	0,4
Resonance frequency	Fs	Hz	130
Moving mass	Mms	g (oz)	1.8 (0.06)
Compliance	Cms	mm/N	0,79
Force factor	BxL	N/A	3,9
Mechanical Q-factor	Qms		4,3
Electrical Q-factor	Qes		0,65
Total Q-factor	Qts		0,56
Equivalent air volume	Vas	l (ft³)	1,2 (0.04)
Voice coil Inductance	Le	mH	0,07
Diaphragm area	Sd	cm ² (in. ²)	33,2 (5.15)
Reference efficiency	Eta O	%	0,4

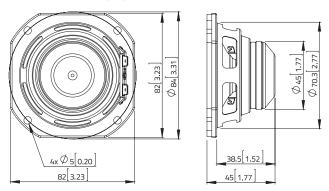
SHIPPING INFORMATION

Net weight	kg (lb.)	0,19 (0.43)
Multipack size (45)	mm	490 x 325 x 207
WxDxH	(in.)	(19.3 x 12.8 x 8.1)
Multipack weight	kg (lb.)	12,6 (27.8)

FREQUENCY RESPONSE



DIMENSIONS mm (in.)



(1) Program power is defined as 3 dB greater than AES Power. (2) Tested for two hours using a continuous, band-limited pink noise signal as per AES 2-1984 Rev. 2003. Loudspeaker tested in free air. (3) From T/S parameters, measured with Klippel DA LPM module. (4) The Xmax is calculated as: (Hvc - Hg)/2+ Hg/4. Hvc is the voice coil height and Hg the gap height. (5) The Xmeth is calculated as: (Hvc - Hg)/2+(Hg-2). Hvc is the voice coil height and Hg the gap height. (6) Thiele-Small parameters are measured after preconditioning: a) at 20°C- 22°C, 50% humidity for 2 hours; b) by Klippel LSI measurement.

All specifications subject to change without notice_B.a



FSN030.72

Lavoce

3" FULLRANGE

NEODYMIUM MAGNET STEEL BASKET DRIVER



- 0.75 INCH CCAW VOICE COIL
- 91 dB/SPL SENSITIVITY
- 60 WATT PROGRAM POWER HANDLING
- FEM OPTIMIZED MOTOR AND SUSPENSIONS
- RESONANCE FREE AND HEAVY DUTY STEEL BASKET DESIGN
- RUBBER SURROUND MATERIAL
- EXTENDED FREQUENCY RESPONSE

GENERAL SPECIFICATIONS

Nominal diameter	mm (in.) 70 (3)		
Nominal impedance	Ω 8		
Minimum impedance	Ω 6,8		
Program power (1)	W	60	
AES Power rating (2)	W	30	
Sensitivity (3)	dB	91	
Frequency range	Hz	120 ÷ 20000	
Voice coil diameter	mm (in.)	20 (0.75)	
Chassis material	Steel		
Magnet material	Neodymium		
Magnet dimensions	mm 50 x 25 x 5		
OD x ID x h	(in.)	(1.97 x 0.98 x 0.2)	
Coil material	CCAW		
Former material	Glass Fiber		
Cone material	Water Proof Treated Paper		
Surround material	Rubber		
Xmax (4)	mm (in.) 2,1 (0.08)		
Xmech (5)	mm (in.)	3,1 (0.12)	
Gap height	mm (in.)	4 (0.16)	
Voice coil winding height	mm (in.)	6,3 (0.25)	
Driver displacement volume	(ft³)	0,05 (0.002)	

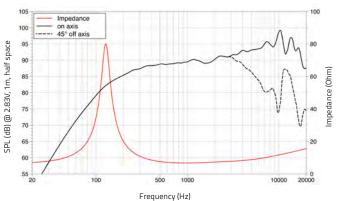
SMALL SIGNAL PARAMETERS

		1	1
DC resistance	Re	Ohm	6,3
Resonance frequency	Fs	Hz	125
Moving mass	Mms	g (oz)	2,2 (0.08)
Compliance	Cms	mm/N	0,72
Force factor	BxL	N/A	5,6
Mechanical Q-factor	Qms		3,8
Electrical Q-factor	Qes		0,35
Total Q-factor	Qts		0,32
Equivalent air volume	Vas	(ft³)	1,1 (0.04)
Voice coil Inductance	Le	mH	0,14
Diaphragm area	Sd	cm ² (in. ²)	33,2 (5.15)
Reference efficiency	Eta O	%	0,60

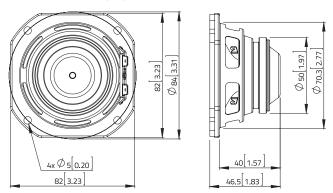
SHIPPING INFORMATION

Net weight	kg (lb.)	0,19 (0.43)
Multipack size (45)	mm	490 x 325 x 207
WxDxH	(in.)	(19.3 x 12.8 x 8.1)
Multipack weight	kg (lb.)	12,6 (27.8)

FREQUENCY RESPONSE



DIMENSIONS mm (in.)



(1) Program power is defined as 3 dB greater than AES Power. (2) Tested for two hours using a continuous, band-limited pink noise signal as per AES 2-1984 Rev. 2003. Loudspeaker tested in free air. (3) From T/S parameters, measured with Klippel DA LPM module. (4) The Xmax is calculated as: (Hvc - Hg)/2+ Hg/4. Hvc is the voice coil height and Hg the gap height. (5) The Xmech is calculated as: (Hvc - Hg)/2 +(Hg-2). Hvc is the voice coil height and Hg the gap height. (6) Thiele-Small parameters are measured after preconditioning: a) at 20°C- 22°C, 50% humidity for 2 hours; b) by Klippel LSI measurement.

All specifications subject to change without notice_B.a



Lavoce Italiana

FAN030.71

Lavoce

3" FULLRANGE

NEODYMIUM MAGNET ALUMINIUM BASKET DRIVER



- 0.75 INCH CCAW VOICE COIL
- 89,5 dB/SPL SENSITIVITY
- 60 WATT PROGRAM POWER HANDLING
- FEM OPTIMIZED MOTOR AND SUSPENSIONS
- COPPER RING FOR EXTENDED FREQUENCY RESPONSE
- RESONANCE FREE AND HEAVY DUTY ALUMINIUM BASKET DESIGN
- RUBBER SURROUND MATERIAL

GENERAL SPECIFICATIONS

Nominal diameter	mm (in.)	70 (3)	
Nominal impedance	Ω 8		
Minimum impedance	Ω	7	
Program power (1)	W	60	
AES Power rating (2)	W	30	
Sensitivity (3)	dB	89,5	
Frequency range	Hz	120 ÷ 21000	
Voice coil diameter	mm (in.)	20 (0.75)	
Chassis material	Aluminium		
Magnet material	Neodymium		
Magnet dimensions	mm	45 x 25 x 3,5	
OD x ID x h	(in.)	(1.8 x 0.98 x 0.14)	
Coil material	CCAW		
Former material	Glass fiber		
Cone material	Water Proof Treated Paper		
Surround material	Rubber		
Xmax (4)	mm (in.)	2,1 (0.08)	
Xmech (5)	mm (in.)	3,1 (0.12)	
Gap height	mm (in.)	4 (0.16)	
Voice coil winding height	mm (in.)	6,2 (0.24)	
Driver displacement volume	l (ft³)	0,07 (0.002)	

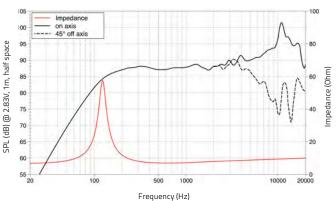
SMALL SIGNAL PARAMETERS

DC resistance	Re	Ohm	6,3
Resonance frequency	Fs	Hz	120
Moving mass	Mms	g (oz)	1,8 (0.06)
Compliance	Cms	mm/N	0,9
Force factor	BxL	N/A	3,7
Mechanical Q-factor	Qms		4,7
Electrical Q-factor	Qes		0,63
Total Q-factor	Qts		0,56
Equivalent air volume	Vas	l (ft³)	1,5 (0.05)
Voice coil Inductance	Le	mH	0,05
Diaphragm area	Sd	cm ² (in. ²)	33,2 (5.15)
Reference efficiency	Eta O	%	0,4

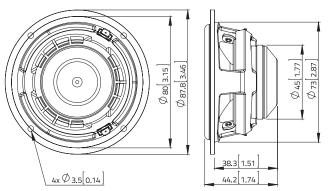
SHIPPING INFORMATION

Net weight	kg (lb.)	0,21 (0,46)
Multipack size (45)	mm	542 x 355 x 205
WxDxH	(in.)	(21.3 x 14 x 8.1)
Multipack weight	kg (lb.)	13,6 (30)

FREQUENCY RESPONSE



DIMENSIONS mm (in.)



(1) Program power is defined as 3 dB greater than AES Power. (2) Tested for two hours using a continuous, band-limited pink noise signal as per AES 2-1984 Rev. 2003. Loudspeaker tested in free air. (3) From T/S parameters, measured with Klippel DA LPM module. (4) The Xmax is calculated as: (Hvc - Hg)/2+ Hg/4. Hvc is the voice coil height and Hg the gap height. (5) The Xmeth is calculated as: (Hvc - Hg)/2+(Hg-2). Hvc is the voice coil height and Hg the gap height. (6) Thiele-Small parameters are measured after preconditioning: a) at 20°C- 22°C, 50% humidity for 2 hours; b) by Klippel LSI measurement.

All specifications subject to change without notice_B.a



FSF041.00

Lavoce

4" FULLRANGE

FERRITE MAGNET STEEL BASKET DRIVER



- 1 INCH CCAW VOICE COIL
- 89 dB/SPL SENSITIVITY
- 80 WATT PROGRAM POWER HANDLING
- FEM OPTIMIZED MOTOR AND SUSPENSIONS
- COPPER RING FOR EXTENDED FREQUENCY RESPONSE
- RESONANCE FREE AND HEAVY DUTY STEEL BASKET DESIGN
- RUBBER SURROUND MATERIAL

GENERAL SPECIFICATIONS

Nominal diameter	mm (in.)	100 (4)	
Nominal impedance	Ω	8	
Minimum impedance	Ω	6,0	
Program power (1)	W	80	
AES Power rating (2)	W	40	
Sensitivity (3)	dB	89	
Frequency range	Hz	110 ÷ 18000	
Voice coil diameter	mm (in.)	25 (1)	
Chassis material	Steel		
Magnet material	Ferrite		
Magnet dimensions	mm	80 x 32 x 15	
OD x ID x h	(in.)	(3.1 x 1.26 x 0.6)	
Coil material	CCAW		
Former material	Polyimide		
Cone material	Water Proof Treated Paper		
Surround material	Rubber		
Xmax (4)	mm (in.)	2,2 (0.08)	
Xmech (5)	mm (in.)	3,2 (0.13)	
Gap height	mm (in.)	4 (0.16)	
Voice coil winding height	mm (in.)	6,4 (0.25)	
Driver displacement volume	(ft³)	0,18 (0.006)	

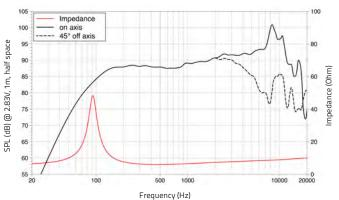
SMALL SIGNAL PARAMETERS

DC resistance	Re	Ohm	5,6
Resonance frequency	Fs	Hz	110
Moving mass	Mms	g (oz)	4,1 (0.14)
Compliance	Cms	mm/N	0,51
Force factor	BxL	N/A	4,5
Mechanical Q-factor	Qms		5,9
Electrical Q-factor	Qes		0,77
Total Q-factor	Qts		0,68
Equivalent air volume	Vas	l (ft³)	2,1 (0.07)
Voice coil Inductance	Le	mH	0,06
Diaphragm area	Sd	cm ² (in. ²)	54 (8.37)
Reference efficiency	Eta O	%	0,30

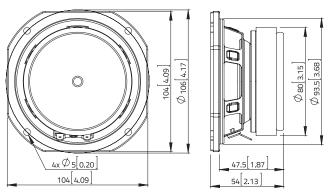
SHIPPING INFORMATION

Net weight	kg (lb.)	0,72 (1.58)
Multipack size (18)	mm	415 x 370 x 160
WxDxH	(in.)	(16.3 x 14 .6 x 6.3)
Multipack weight	kg (lb.)	15,6 (34.4)

FREQUENCY RESPONSE



DIMENSIONS mm (in.)



(1) Program power is defined as 3 dB greater than AES Power. (2) Tested for two hours using a continuous, band-limited pink noise signal as per AES 2-1984 Rev. 2003. Loudspeaker tested in free air. (3) From T/S parameters, measured with Klippel DA LPM module. (4) The Xmax is calculated as: (Hvc - Hg)/2+ Hg/4. Hvc is the voice coil height and Hg the gap height. (5) The Xmeth is calculated as: (Hvc - Hg)/2+(Hg-2). Hvc is the voice coil height and Hg the gap height. (6) Thiele-Small parameters are measured after preconditioning: a) at 20°C- 22°C, 50% humidity for 2 hours; b) by Klippel LSI measurement.

All specifications subject to change without notice_B.a



Lavoce Italiana

FSN041.00

Lavoce

4" FULLRANGE NEODYMIUM MAGNET STEEL BASKET DRIVER



- 1 INCH COPPER VOICE COIL
- 91 dB/SPL SENSITIVITY
- 80 WATT PROGRAM POWER HANDLING
- FEM OPTIMIZED MOTOR AND SUSPENSIONS
- COPPER RING FOR EXTENDED FREQUENCY RESPONSE
- RESONANCE FREE AND HEAVY DUTY STEEL BASKET DESIGN
- RUBBER SURROUND MATERIAL

GENERAL SPECIFICATIONS

Nominal diameter	mm (in.)	100 (4)	
Nominal impedance	Ω	8	
Minimum impedance	Ω	6,9	
Program power (1)	W	80	
AES Power rating (2)	W	40	
Sensitivity (3)	dB	91	
Frequency range	Hz	110 ÷ 18000	
Voice coil diameter	mm (in.)	25 (1)	
Chassis material	Steel		
Magnet material	Neodymium		
Magnet dimensions	mm	65 x 32 x 4	
OD x ID x h	(in.)	(2.6 x 1.26 x 0.16)	
Coil material	Copper		
Former material	Polyimide		
Cone material	Water Proof Treated Paper		
Surround material	Rubber		
Xmax (4)	mm (in.)	2,2 (0.08)	
Xmech (5)	mm (in.)	3,2 (0.13)	
Gap height	mm (in.)	4 (0.16)	
Voice coil winding height	mm (in.)	6,4 (0.25)	
Driver displacement volume	l (ft³)	0,09 (0.003)	

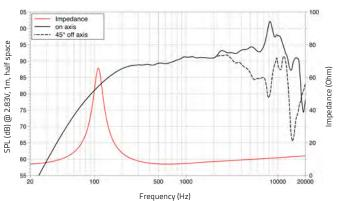
SMALL SIGNAL PARAMETERS

DC resistance	Re	Ohm	6,1
Resonance frequency	Fs	Hz	110
Moving mass	Mms	g (oz)	4,5 (0.16)
Compliance	Cms	mm/N	0,45
Force factor	BxL	N/A	7
Mechanical Q-factor	Qms		3,8
Electrical Q-factor	Qes		0,4
Total Q-factor	Qts		0,36
Equivalent air volume	Vas	l (ft³)	1,8 (0.06)
Voice coil Inductance	Le	mH	0,04
Diaphragm area	Sd	cm ² (in. ²)	54 (21)
Reference efficiency	Eta O	%	0,6

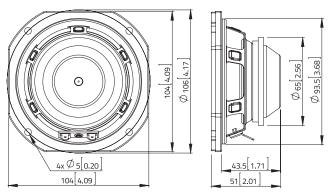
SHIPPING INFORMATION

Net weight	kg (lb.)	0,39 (0.87)
Multipack size (18)	mm	415 x 370 x 160
WxDxH	(in.)	(16.3 x 14 .6 x 6.3)
Multipack weight	kg (lb.)	9,6 (21.5)

FREQUENCY RESPONSE



DIMENSIONS mm (in.)



(1) Program power is defined as 3 dB greater than AES Power. (2) Tested for two hours using a continuous, band-limited pink noise signal as per AES 2-1984 Rev. 2003. Loudspeaker tested in free air. (3) From T/S parameters, measured with Klippel DA LPM module. (4) The Xmax is calculated as: (Hvc - Hg)/2+ Hg/4. Hvc is the voice coil height and Hg the gap height. (5) The Xmeth is calculated as: (Hvc - Hg)/2+(Hg-2). Hvc is the voice coil height and Hg the gap height. (6) Thiele-Small parameters are measured after preconditioning: a) at 20°C- 22°C, 50% humidity for 2 hours; b) by Klippel LSI measurement.

All specifications subject to change without notice_B.a





FOR YOUR MOST CHALLENGING PROJECTS

Lavoce

Lavoce engineers have been developing and optimising premium coaxial designs since its parent company started trading in the late 80's. Our coaxial range originate from this heritage, with carefully selected 5" and 6" coaxial designs optimized for pro audio and public address applications.

These updated and cost-effective 5" and 6" coaxial designs have a high 50W power rating, ferrite magnet motor structures and passive crossover networks which perfectly synchronize the LF and soft dome tweeter HF. The CSF051.21 (5") has an 92dB sensitivity and the CSF061.21 has an 92,5dB sensitivity and their overall specification makes them ideal for compact inceiling or in-wall applications where a very wide and extended frequency response, and very good power handling and efficiency, is required.

A premium design approach is applied to everything we do and is expressed in our Coaxials, developed using Finite Element Analysis (FEA) and placed through our own demanding testing and QC measurement standards.

FEATURES FOUND IN CSF051.21 (5") AND CSF061.21 (6.5") COAXIALS:

- Fullrange Performance simple to design into application
- Integrated Crossover optimised for professional audio applications
- Wide and Extended Frequency Response to 20kHz.
- Constant Directivity
- **Resonant Free Basket Design** ensures there are no unwanted resonances coming from the basket.
- Shallow Profile Design for compact enclosures
- Waterproof Treated Cone Paper to repel water and the impact of changing humidity conditions to the performance of the speaker



CSF051.21

Lavoce

5" COAXIAL

FERRITE WOOFER NEODYMIUM TWEETER MAGNET STEEL BASKET DRIVER



- 1.2 INCH WOOFER COPPER VOICE COIL
- 0.55 INCH TWEETER COPPER VOICE COIL
- 92 dB/SPL SENSITIVITY
- 100 WATT PROGRAM POWER HANDLING
- FEM OPTIMIZED MOTOR AND SUSPENSIONS
- EXTENDED FREQUENCY RESPONSE AND CONSTANT DIRECTIVITY
- RESONANCE FREE AND HEAVY DUTY STEEL BASKET DESIGN

GENERAL SPECIFICATIONS

mm (in.)	130 - 20 (5 - 0.7)	
Ω	8	
Ω	6	
W	100	
W	50	
dB	92	
Hz	100 ÷ 22000	
mm (in.)	30 - 14 (1.2 - 0.55)	
Steel		
Ferrite - Neodymium		
mm	85 x 40 x 13	
(in.)	(3.5 x 1.6 x 0.5)	
Copper		
Polyimide		
Water Proof Treated Paper - PEI		
Polycotton		
mm (in.)	3,1 (0.12)	
mm (in.)	3,7 (0.15)	
mm (in.)	3,5 (0.14)	
mm (in.)	8 (0.31)	
l (ft³)	0,28 (0.01)	
	Ω Ω W W dB Hz mm (in.) Steel Ferrite - N mm (in.) Copper Polyimide Water Pro Polycottor mm (in.) mm (in.)	

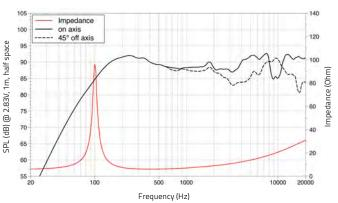
SMALL SIGNAL PARAMETERS

		1	
DC resistance	Re	Ohm	5,5
Resonance frequency	Fs	Hz	100
Moving mass	Mms	g (oz)	6,5 (0.23)
Compliance	Cms	mm/N	0,39
Force factor	BxL	N/A	5,7
Mechanical Q-factor	Qms		15,8
Electrical Q-factor	Qes		0,70
Total Q-factor	Qts		0,67
Equivalent air volume	Vas	l (ft³)	4,9 (0.17)
Voice coil Inductance	Le	mH	0,33
Diaphragm area	Sd	cm ² (in. ²)	95 (14.7)
Reference efficiency	Eta O	%	0,6

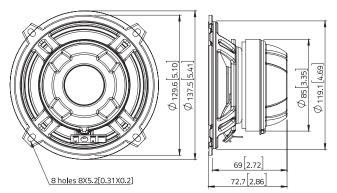
SHIPPING INFORMATION

Net weight	kg (lb.)	0,7 (1.7)
Multipack size (12)	mm	470 x 340 x 213
WxDxH	(in.)	(18.5 x 13.4 x 8.4)
Multipack weight	kg (lb.)	12 (26,5)

FREQUENCY RESPONSE



DIMENSIONS mm (in.)



(1) Program power is defined as 3 dB greater than AES Power. (2) Tested for two hours using a continuous, band-limited pink noise signal as per AES 2-1984 Rev. 2003. Loudspeaker tested in free air. (3) From T/S parameters, measured with Klippel DA LPM module. (4) The Xmax is calculated as: (Hvc - Hg)/2+ Hg/4. Hvc is the voice coil height and Hg the gap height. (5) The Xmech is calculated as: (Hvc - Hg)/2+(Hg-2). Hvc is the voice coil height and Hg the gap height. (6) Thiele-Small parameters are measured after preconditioning: a) at 20°C- 22°C, 50% humidity for 2 hours; b) by Klippel LSI measurement.

All specifications subject to change without notice_B.a



Lavoce Italiana

CSF061.21

Lavoce

6.5" COAXIAL

FERRITE WOOFER NEODYMIUM TWEETER MAGNET STEEL BASKET DRIVER

- 1.2 INCH WOOFER COPPER VOICE COIL - 0.55 INCH TWEETER COPPER VOICE COIL

- 100 WATT PROGRAM POWER HANDLING



- FEM OPTIMIZED MOTOR AND SUSPENSIONS - EXTENDED FREQUENCY RESPONSE AND CONSTANT DIRECTIVITY
- RESONANCE FREE AND HEAVY DUTY STEEL BASKET DESIGN

GENERAL SPECIFICATIONS

- 92,5 dB/SPL SENSITIVITY

Nominal diameter	mm (in.)	165 - 20 (6.5 - 0.7)	
Nominal impedance	Ω	8	
Minimum impedance	Ω	6,2	
Program power (1)	W	100	
AES Power rating (2)	W	50	
Sensitivity (3)	dB	92,5	
Frequency range	Hz	80 ÷ 22000	
Voice coil diameter	mm (in.)	30 - 14 (1.2 - 0.55)	
Chassis material	Steel		
Magnet material	Ferrite - Neodymium		
Magnet dimensions	mm	85 x 40 x 13	
OD x ID x h	(in.)	(3.5 x 1.6 x 0.5)	
Coil material	Copper		
Former material	Glass fiber		
Cone material	Water Proof Treated Paper - PEI		
Surround material	Polycotton		
Xmax (4)	mm (in.)	3 (0,12)	
Xmech (5)	mm (in.)	4 (0.16)	
Gap height	mm (in.)	4 (0.16)	
Voice coil winding height	mm (in.)	8 (0.32)	
Driver displacement volume	(ft³)	0,3 (0.01)	

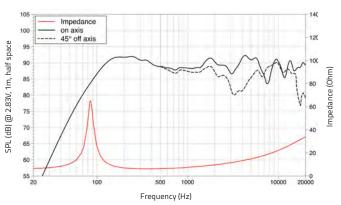
SMALL SIGNAL PARAMETERS

DC resistance	Re	Ohm	5,8
Resonance frequency	Fs	Hz	84
Moving mass	Mms	g (oz)	9,4 (0.33)
Compliance	Cms	mm/N	0,38
Force factor	BxL	N/A	6,5
Mechanical Q-factor	Qms		7,9
Electrical Q-factor	Qes		0,68
Total Q-factor	Qts		0,63
Equivalent air volume	Vas	l (ft³)	9,5 (0.31)
Voice coil Inductance	Le	mH	0,38
Diaphragm area	Sd	cm ² (in. ²)	132 (20.5)
Reference efficiency	Eta O	%	0,8

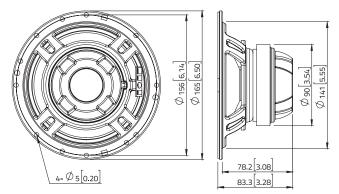
SHIPPING INFORMATION

Net weight	kg (lb.)	0,9 (2.0)
Multipack size (8)	mm	380 x 353 x 216
WxDxH	(in.)	(14.9 x 13.9 x 8.5)
Multipack weight	kg (lb.)	9,7 (21.4)

FREQUENCY RESPONSE



DIMENSIONS mm (in.)



(1) Program power is defined as 3 dB greater than AES Power. (2) Tested for two hours using a continuous, band-limited pink noise signal as per AES 2-1984 Rev. 2003. Loudspeaker tested in free air. (3) From T/S parameters, measured with Klippel DA LPM module. (4) The Xmax is calculated as: (Hvc - Hg)/2+ Hg/4. Hvc is the voice coil height and Hg the gap height. (5) The Xmeth is calculated as: (Hvc - Hg)/2+(Hg-2). Hvc is the voice coil height and Hg the gap height. (6) Thiele-Small parameters are measured after preconditioning: a) at 20°C- 22°C, 50% humidity for 2 hours; b) by Klippel LSI measurement.

All specifications subject to change without notice_B.a



Lavoce Italiana

sales@lavocespeakers.com sales.cn@lavocespeakers.com

SOFT DOME TWEETERS

FOR YOUR MOST CHALLENGING PROJECTS

Lavoce

Soft Dome Tweeters require special care in their design and manufacture, to ensure the frequency response and dispersion characteristics remain consistent, which Lavoce engineers and the production team have been successfully producing for a very long time.

The TN100.70 is a 1" design with 7.5W power handling and 90dB sensitivity, and the TN131.00 is a 1.3" design with 15W power handling and 92dB sensitivity. Both use neodymium magnet motor structures, exhibit a smooth frequency response to 30kHz and a controlled dispersion, making them perfect for smaller two-way monitors, install boxes and compact arrays.

A premium design approach is applied to everything we do and is expressed in our Soft Dome Tweeters, developed using Finite Element Analysis (FEA) and placed through our own demanding testing and QC measurement standards.

FEATURES FOUND IN TN100.70 (1") AND TN131.00 (1.3") SOFT DOME TWEETERS:

- Lightweight and Powerful neodymium motor structures.
- Smooth Extended Frequency Response to 30kHz.
- Damped Textile Diaphragm and Surround helps improve sensitivity up to 30kHz.
- Outstanding Off Axis Dispersion ensures high frequency is present at all angles.
- CCAW (Copper Clad Aluminium) Voice Coil is used to have a lighter moving mass to enhance sensitivity.
- Ferrofluid in the voice coil gap to improve thermal power handling and apply additional damping and control.
- Customized Flange System can be developed to provide total versatility and fine tuning of the frequency response for different applications.
- Optional Faceplate available for both models
- Both models are available as body only, without heatsink
- Optional Phase Plug available for TN100.70



TN100.70

Lavoce

1" SOFT DOME TWEETER

NEODYMIUM MAGNET



- 0.75 INCH CCAW VOICE COIL - 90 dB/SPL SENSITIVITY

- 15 WATT PROGRAM POWER HANDLING
- FEM OPTIMIZED MOTOR AND SUSPENSIONS
- TEXTILE DIAPHRAGM

GENERAL SPECIFICATIONS

Nominal diameter	mm (in.)	25 (1)
Nominal impedance	Ω	8
Minimum impedance	Ω	6,3
Program power (1)	W	15
AES power above 2.5 kHz (12dB/oct) (2)	W	7,5
Sensitivity (3)	dB	90
Frequency range	Hz	1500 ÷ 30000
Voice coil diameter	mm (in.)	20 (0.75)
Magnet material	Neodymium	
Coil material	CCAW	
Former material	Polyimide	
Diaphragm and Surround material	Textile	
Ferrofluid	YES	

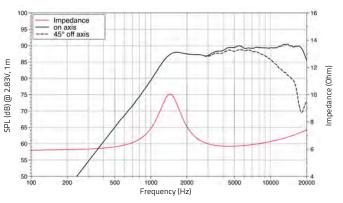
SMALL SIGNAL PARAMETERS

DC resistance	Re	Ohm	5,9
Resonance frequency	Fs	Hz	1500
Moving mass	Mms	g (oz)	0,16 (0.01)
Compliance	Cms	mm/N	0,070
Force factor	BxL	N/A	1,75
Mechanical Q-factor	Qms		2
Electrical Q-factor	Qes		2,9
Total Q-factor	Qts		1,2
Voice coil inductance	Le	mH	0,030
Diaphragm area	Sd	cm² (in.²)	8 (1.24)

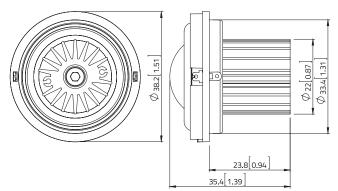
SHIPPING INFORMATION

Net weight	kg (lb.)	0,05 (0.1)
Multipack size (100) W x D x H	mm (in.)	307 x 307 x 200 (12.1 x 12.1 x 7.9)
Multipack weight	kg (lb.)	7,1 (15.6)

FREQUENCY RESPONSE



DIMENSIONS mm (in.)



 Program power is defined as 3 dB greater than AES Power. (2) Tested with heat sink for two hours using a continuous, band-limited pink noise signal as per AES 2-1984 Rev. 2003.
 Measured on axis at 2.83V, 1m, halfspace, average SPL in the frequency range

All specifications subject to change without notice_B.a



Lavoce Italiana

sales@lavocespeakers.com sales.cn@lavocespeakers.com

TN131.00

Lavoce

1.3" SOFT DOME TWEETER

NEODYMIUM MAGNET



- 1 INCH CCAW VOICE COIL
- 92 dB/SPL SENSITIVITY
- 30 WATT PROGRAM POWER HANDLING
- FEM OPTIMIZED MOTOR AND SUSPENSIONS
- TEXTILE DIAPHRAGM

GENERAL SPECIFICATIONS

Nominal diameter	mm (in.)	32 (1.3)
Nominal impedance	Ω	8
Minimum impedance	Ω	6,3
Program power (1)	W	30
AES power above 2.5 kHz (12dB/oct) (2)	W	15
Sensitivity (3)	dB	92
Frequency range	Hz	1250 ÷ 30000
Voice coil diameter	mm (in.)	25 (1)
Magnet material	Neodymium	
Coil material	CCAW	
Former material	Polyimide	
Diaphragm and Surround material	Textile	
Ferrofluid	YES	

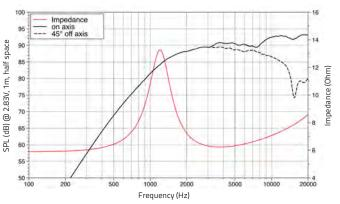
SMALL SIGNAL PARAMETERS

DC resistance	Re	Ohm	5,8
Resonance frequency	Fs	Hz	1250
Moving mass	Mms	g (oz)	0,34 (0.01)
Compliance	Cms	mm/N	0,05
Force factor	BxL	N/A	2,90
Mechanical Q-factor	Qms		2,3
Electrical Q-factor	Qes		1,84
Total Q-factor	Qts		1,00
Voice coil inductance	Le	mН	0,04
Diaphragm area	Sd	cm ² (in. ²)	9,3 (1.44)

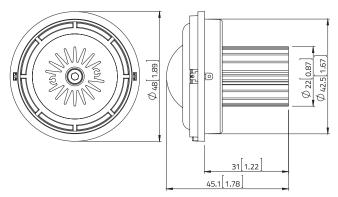
SHIPPING INFORMATION

Net weight	kg (lb.)	0,11 (0.24)
Multipack size (100) W x D x H	mm (in.)	382 x 382 x 253 (15 x 15 x 9.9)
Multipack weight	kg (lb.)	17,7 (39)

FREQUENCY RESPONSE



DIMENSIONS mm (in.)



 Program power is defined as 3 dB greater than AES Power. (2) Tested with heat sink for two hours using a continuous, band-limited pink noise signal as per AES 2-1984 Rev. 2003.
 Measured on axis at 2.83V, 1m, halfspace, average SPL in the frequency range

All specifications subject to change without notice_B.a



BASS GUITAR AND GUITAR SPEAKERS

FOR YOUR MOST CHALLENGING PROJECTS

Lavoce

Lavoce was born from a real passion for great sounding recorded and live music, and is the driving force behind everything we produce, so developing a range of dynamic bass guitar and guitar speakers was a natural transition.

Each of our 8", 10", 12" and 15" neodymium and ferrite bass guitar speakers have been crafted to deliver a solid low-end and musical mid-highs that are capable of cutting through any mix or stage setup. With varying power handling options, from the cost effective LBASS models (100W), to the higher specification FBASS and NBASS models (150W to 400W), our team have created speakers that deliver the perfect balance of performance, quality and price, for your bass guitar cabinet and combo projects.

Our WSF121.70G 12" guitar speaker clearly demonstrates our capability to diversify into the demanding world of lead guitar speaker development. With 100W power handling and 99dB sensitivity, and an expressive tone that has a controlled low-end, fat and warm mids and harmonically rich highs, our engineers have created a versatile speaker which can be used for different playing styles and perfect for 4x12, 2x12 or 1x12 cabinets and combos.

FEATURES FOUND IN LBASS (FERRITE), FBASS (FERRITE) AND NBASS (NEO) BASS GUITAR SPEAKERS:

- Inside/Outside Voice Coil used in the majority of products instead of conventional two-layer voice coils, to further enhance power handling and reliability.
- **Resonant Free Basket design** ensures there are no unwanted resonances coming from the basket.
- Waterproof Treated Cone Paper to repel water and the impact of changing humidity conditions to the performance of the speaker.
- Sleeve Protected Lead-Out Wire to improve reliability and reduce the risk of erosion.
- Proprietary Terminal Connection for improved resistance to vibrations.
- Lightweight and Powerful neodymium motor structure (NBASS)
- Available in 8ohm and 16ohm (plus 32ohm for FBASS10-18)

FEATURES FOUND IN THE WSF121.70G (FERRITE) GUITAR SPEAKER:

- Resonant Free Basket design ensures there are no unwanted resonances coming from the basket.
- Sleeve Protected Lead-Out Wire to improve reliability and reduce the risk of erosion.
- Proprietary Terminal Connection for improved resistance to vibrations.
- Available in 8ohm and 16ohm



Lavoce Italiana

FBASS08-18

Lavoce

8" BASS GUITAR WOOFER

FERRITE MAGNET STEEL BASKET DRIVER



- 1.8 INCH COPPER VOICE COIL
- 93 dB/SPL SENSITIVITY
- 300 WATT PROGRAM POWER HANDLING
- RUBBER SURROUND MATERIAL
- OVERALL BALANCED AND RICH TONE
- SOLID LOW-END AND TIGHT MID-HIGH'S

GENERAL SPECIFICATIONS

	(*)	202 (0)	
Nominal diameter	mm (in.)	200 (8)	
Nominal impedance	Ω	8	
Minimum impedance	Ω	6,3	
Program power (1)	W	300	
AES Power rating (2)	W	150	
Sensitivity (3)	dB	93	
Frequency range	Hz	50 ÷ 5000	
Voice coil diameter	mm (in.)	45 (1.8)	
Chassis material	Steel		
Magnet material	Ferrite		
Magnet dimensions	mm	130 x 60 x 18	
OD x ID x h	(in.)	(5.12 x 2.36 x 0.71)	
Coil material	Copper		
Former material	Glass fiber		
Cone material	Water Proof Treated Paper		
Surround material	Rubber		
Xmax (4)	mm (in.)	4,5 (0.18)	
Xmech (5)	mm (in.)	7 (0.28)	
Gap height	mm (in.)	6 (0.24)	
Voice coil winding height	mm (in.)	12 (0.47)	
Driver displacement volume	(ft³)	0,7 (0.03)	

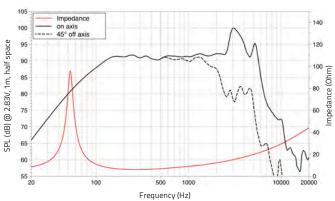
SMALL SIGNAL PARAMETERS

DC resistance	Re	Ohm	5,6
Resonance frequency	Fs	Hz	53
Moving mass	Mms	g (oz)	30 (1.06)
Compliance	Cms	mm/N	0,30
Force factor	BxL	N/A	11,4
Mechanical Q-factor	Qms		6,9
Electrical Q-factor	Qes		0,42
Total Q-factor	Qts		0,40
Equivalent air volume	Vas	l (ft³)	24 (0.85)
Voice coil Inductance	Le	mH	0,58
Diaphragm area	Sd	cm ² (in. ²)	235 (36.43)
Reference efficiency	Eta O	%	0,8

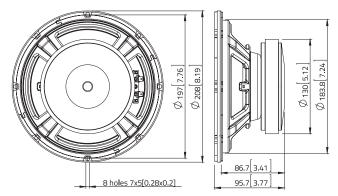
SHIPPING INFORMATION

Net weight	kg (lb.)	3 (6.6)
Multipack size (1)	mm	260 x 260 x 137
WxDxH	(in.)	(10.2 x 10.2 x 5.4)
Multipack weight	kg (lb.)	3,9 (8.7)

FREQUENCY RESPONSE



DIMENSIONS mm (in.)



Program power is defined as 3 dB greater than AES Power. (2) Tested for two hours using a continuous, band-limited pink noise signal as per AES 2-1984 Rev. 2003. Loudspeaker tested in free air. (3) From T/S parameters, measured with Klippel DA LPM module. (4) The Xmax is calculated as: (Hvc - Hg)/2+ Hg/4. Hvc is the voice coil height and Hg the gap height. (5) The Xmech is calculated as: (Hvc - Hg)/2+ (Hg-2). Hvc is the voice coil height and Hg the gap height. (6) Thiele-Small parameters are measured after preconditioning: a) at 20°C- 22°C, 50% humidity for 2 hours; b) by Klippel LSI measurement.

All specifications subject to change without notice_B.a



Lavoce Italiana

NBASS08-20

Lavoce

8" BASS GUITAR WOOFER

NEODYMIUM MAGNET STEEL BASKET DRIVER



- 2 INCH COPPER VOICE COIL
- 92 dB/SPL SENSITIVITY
- 400 WATT PROGRAM POWER HANDLING
- RUBBER SURROUND MATERIAL
- OVERALL BALANCED AND RICH TONE
- SOLID LOW-END AND TIGHT MID-HIGH'S
- EXTREMELY LIGHTWEIGHT

GENERAL SPECIFICATIONS

Nominal diameter	mm (in.)	200 (8)	
Nominal impedance	Ω	8	
Minimum impedance	Ω	6,1	
Program power (1)	W	400	
AES Power rating (2)	W	200	
Sensitivity (3)	dB	92	
Frequency range	Hz	55 ÷ 4000	
Voice coil diameter	mm (in.)	50 (2)	
Chassis material	Steel		
Magnet material	Neodymiu	m	
Magnet dimensions	mm	50 x 9	
OD x h	(in.)	(1.97 x 0.35)	
Coil material	Copper		
Former material	Glass fiber		
Cone material	Water Proof Treated Paper		
Surround material	Rubber		
Xmax (4)	mm (in.)	6,55 (0.26)	
Xmech (5)	mm (in.)	10,7 (0.42)	
Gap height	mm (in.)	8,2 (0.32)	
Voice coil winding height	mm (in.)	17,2 (0.68)	
Driver displacement volume	l (ft³)	0,5 (0.02)	

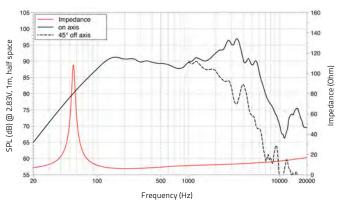
SMALL SIGNAL PARAMETERS

DC resistance	Re	Ohm	5,2
			· ·
Resonance frequency	Fs	Hz	55
Moving mass	Mms	g (oz)	35,6 (1.26)
Compliance	Cms	mm/N	0,23
Force factor	BxL	N/A	11,3
Mechanical Q-factor	Qms		9,9
Electrical Q-factor	Qes		0,50
Total Q-factor	Qts		0,47
Equivalent air volume	Vas	l (ft³)	18 (0.64)
Voice coil Inductance	Le	mH	0,11
Diaphragm area	Sd	cm ² (in. ²)	235 (36.43)
Reference efficiency	Eta O	%	0,6

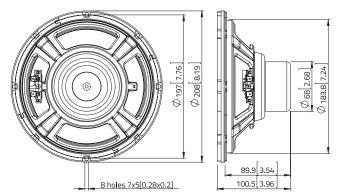
SHIPPING INFORMATION

Net weight	kg (lb.)	1,2 (2.6)
Multipack size (1)	mm	243 x 243 x 135
WxDxH	(in.)	(9.6 x 9.6 x 5.3)
Multipack weight	kg (lb.)	1,7 (3.7)

FREQUENCY RESPONSE



DIMENSIONS mm (in.)



Program power is defined as 3 dB greater than AES Power. (2) Tested for two hours using a continuous, band-limited pink noise signal as per AES 2-1984 Rev. 2003. Loudspeaker tested in free air. (3) From T/S parameters, measured with Klippel DA LPM module. (4) The Xmax is calculated as: (Hvc - Hg)/2+ Hg/4. Hvc is the voice coil height and Hg the gap height. (5) The Xmech is calculated as: (Hvc - Hg)/2+ (Hg-2). Hvc is the voice coil height and Hg the gap height. (6) Thiele-Small parameters are measured after preconditioning: a) at 20°C- 22°C, 50% humidity for 2 hours; b) by Klippel LSI measurement.

All specifications subject to change without notice_B.a



Lavoce Italiana

sales@lavocespeakers.com sales.cn@lavocespeakers.com

FBASS10-18

Lavoce

10" BASS GUITAR WOOFER

FERRITE MAGNET STEEL BASKET DRIVER



- 1.8 INCH COPPER VOICE COIL - 96 dB/SPL SENSITIVITY

- 96 dB/SPL SENSITIVITY
- 300 WATT PROGRAM POWER HANDLING
- OVERALL BALANCED AND RICH TONE
- SOLID LOW-END AND TIGHT MID-HIGH'S

GENERAL SPECIFICATIONS

Nominal diameter	mm (in.)	250 (10)	
Nominal impedance	Ω	8	
Minimum impedance	Ω	6,3	
Program power (1)	W	300	
AES Power rating (2)	W	150	
Sensitivity (3)	dB	96	
Frequency range	Hz	60 ÷ 5000	
Voice coil diameter	mm (in.)	45 (1.8)	
Chassis material	Steel		
Magnet material	Ferrite		
Magnet dimensions	mm	134 x 60 x 18	
OD x ID x h	(in.)	(5.3 x 2.4 x 0.7)	
Coil material	Copper		
Former material	Glass fiber		
Cone material	Water Proof Treated Paper		
Surround material	Polycotton		
Xmax (4)	mm (in.)	4,5 (0.18)	
Xmech (5)	mm (in.)	7 (0.28)	
Gap height	mm (in.)	6 (0.24)	
Voice coil winding height	mm (in.)	12 (0.47)	
Driver displacement volume	(ft³)	1 (0.04)	

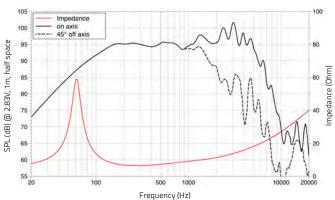
SMALL SIGNAL PARAMETERS

DC resistance	Re	Ohm	5,6
Resonance frequency	Fs	Hz	62
Moving mass	Mms	g (oz)	32.2 (1.14)
Compliance	Cms	mm/N	0,20
Force factor	BxL	N/A	12,4
Mechanical Q-factor	Qms		4,4
Electrical Q-factor	Qes		0,46
Total Q-factor	Qts		0,42
Equivalent air volume	Vas	l (ft³)	35 (1.24)
Voice coil Inductance	Le	mH	0,50
Diaphragm area	Sd	cm ² (in. ²)	353 (54.72)
Reference efficiency	Eta O	%	1,80

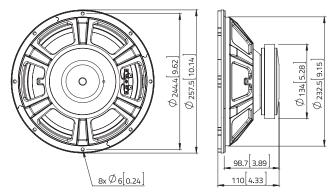
SHIPPING INFORMATION

Net weight	kg (lb.)	2,7 (5.9)
Multipack size (1)	mm	300 x 300 x 148
WxDxH	(in.)	(11.8 x 11.8 x 5.8)
Multipack weight	kg (lb.)	3,7 (8)

FREQUENCY RESPONSE



DIMENSIONS mm (in.)



Program power is defined as 3 dB greater than AES Power. (2) Tested for two hours using a continuous, band-limited pink noise signal as per AES 2-1984 Rev. 2003. Loudspeaker tested in free air. (3) From T/S parameters, measured with Klippel DA LPM module. (4) The Xmax is calculated as: (Hvc - Hg)/2+ Hg/4. Hvc is the voice coil height and Hg the gap height. (5) The Xmech is calculated as: (Hvc - Hg)/2+ (Hg-2). Hvc is the voice coil height and Hg the gap height. (6) Thiele-Small parameters are measured after preconditioning: a) at 20°C- 22°C, 50% humidity for 2 hours; b) by Klippel LSI measurement.

All specifications subject to change without notice_B.a



NBASS10-20

Lavoce

10" BASS GUITAR WOOFER

NEODYMIUM MAGNET STEEL BASKET DRIVER



- 2 INCH COPPER VOICE COIL
- 95 dB/SPL SENSITIVITY
- 300 WATT PROGRAM POWER HANDLING
- OVERALL BALANCED AND RICH TONE
- SOLID LOW-END AND TIGHT MID-HIGH'S
- EXTREMELY LIGHTWEIGHT

GENERAL SPECIFICATIONS

Nominal diameter	mm (in.)	250 (10)	
Nominal impedance	Ω	8	
Minimum impedance	Ω	5,8	
Program power (1)	W	300	
AES Power rating (2)	W	150	
Sensitivity (3)	dB	95	
Frequency range	Hz	50 ÷ 3000	
Voice coil diameter	mm (in.)	51 (2)	
Chassis material	Steel		
Magnet material	Neodymiu	m	
Magnet dimensions	mm	51 x 9	
OD x h	(in.)	(2.0 x 0.35)	
Coil material	Copper		
Former material	Glass fiber		
Cone material	Water Proof Treated Paper		
Surround material	Polycotton		
Xmax (4)	mm (in.)	6,6 (0.26)	
Xmech (5)	mm (in.)	10,7 (0.42)	
Gap height	mm (in.)	8,2 (0.32)	
Voice coil winding height	mm (in.)	17,2 (0.67)	
Driver displacement volume	(ft³)	0,9 (0.03)	

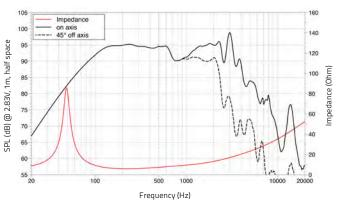
SMALL SIGNAL PARAMETERS

DC resistance	Re	Ohm	5,3
Resonance frequency	Fs	Hz	49
Moving mass	Mms	g (oz)	36,9 (1.3)
Compliance	Cms	mm/N	0,28
Force factor	BxL	N/A	11,9
Mechanical Q-factor	Qms		6,4
Electrical Q-factor	Qes		0,42
Total Q-factor	Qts		0,39
Equivalent air volume	Vas	l (ft³)	51 (1.8)
Voice coil Inductance	Le	mH	0,72
Diaphragm area	Sd	cm ² (in. ²)	353 (54.72)
Reference efficiency	Eta O	%	1,3

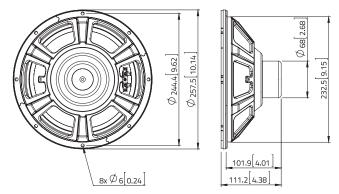
SHIPPING INFORMATION

Net weight	kg (lb.)	1,3 (2.9)
Multipack size (1)	mm	300 x 300 x 148
WxDxH	(in.)	(11.8 x 11.8 x 5.8)
Multipack weight	kg (lb.)	2,3 (5)

FREQUENCY RESPONSE



DIMENSIONS mm (in.)



(1) Program power is defined as 3 dB greater than AES Power. (2) Tested for two hours using a continuous, band-limited pink noise signal as per AES 2-1984 Rev. 2003. Loudspeaker tested in free air. (3) From T/S parameters, measured with Klippel DA LPM module. (4) The Xmax is calculated as: (Hvc - Hg)/2+ Hg/4. Hvc is the voice coil height and Hg the gap height. (5) The Xmeth is calculated as: (Hvc - Hg)/2+(Hg-2). Hvc is the voice coil height and Hg the gap height. (6) Thiele-Small parameters are measured after preconditioning: a) at 20°C- 22°C, 50% humidity for 2 hours; b) by Klippel LSI measurement.

All specifications subject to change without notice_B.a



Lavoce Italiana

LBASS12-15

Lavoce

12" BASS GUITAR WOOFER

FERRITE MAGNET STEEL BASKET DRIVER



- 1.5 INCH COPPER VOICE COIL
- 96 dB/SPL SENSITIVITY
- 200 WATT PROGRAM POWER HANDLING
- OVERALL BALANCED AND RICH TONE
- SOLID LOW-END AND TIGHT MID-HIGH'S

GENERAL SPECIFICATIONS

mm (in.)	300 (12)	
Ω	8	
Ω	6	
W	200	
W	100	
dB	96	
Hz	40 ÷ 4000	
mm (in.)	38 (1.5)	
Steel		
Ferrite		
mm	110 x 45 x 17	
(in.)	(43.3 x 15.7 x 6.7)	
Copper		
Glass fiber		
Water Proof Treated Paper		
Polycotton		
mm (in.)	4,7 (0.18)	
mm (in.)	8,7 (0.34)	
mm (in.)	8 (0.31)	
mm (in.)	13,3 (0.52)	
(ft³)	1,7 (0.06)	
	Ω Ω W W dB Hz mm (in.) Steel Ferrite mm (in.) Copper Glass fiber Water Pro Polycottor mm (in.) mm (in.)	

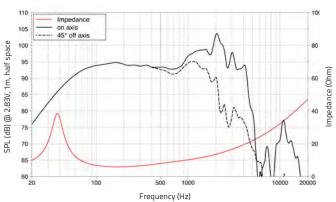
SMALL SIGNAL PARAMETERS

DC resistance	Re	Ohm	5,4
Resonance frequency	Fs	Hz	38
Moving mass	Mms	g (oz)	44,3 (1.56)
Compliance	Cms	mm/N	0,39
Force factor	BxL	N/A	10,0
Mechanical Q-factor	Qms		3,4
Electrical Q-factor	Qes		0,56
Total Q-factor	Qts		0,48
Equivalent air volume	Vas	l (ft³)	160 (5.7)
Voice coil Inductance	Le	mH	0,7
Diaphragm area	Sd	cm ² (in. ²)	535 (82.9)
Reference efficiency	Eta O	%	1,5

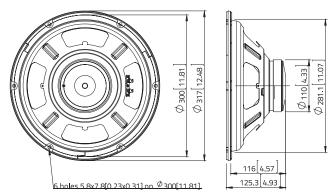
SHIPPING INFORMATION

Net weight	kg (lb.)	2,4 (5.2)
Multipack size (1)	mm	356 x 356 x 162
WxDxH	(in.)	(14 x 14 x 6.4)
Multipack weight	kg (lb.)	3,5 (7.7)

FREQUENCY RESPONSE



DIMENSIONS mm (in.)



Program power is defined as 3 dB greater than AES Power. (2) Tested for two hours using a continuous, band-limited pink noise signal as per AES 2-1984 Rev. 2003. Loudspeaker tested in free air. (3) From T/S parameters, measured with Klippel DA LPM module. (4) The Xmax is calculated as: (Hvc - Hg)/2+ Hg/4. Hvc is the voice coil height and Hg the gap height. (5) The Xmech is calculated as: (Hvc - Hg)/2+ (Hg-2). Hvc is the voice coil height and Hg the gap height. (6) Thiele-Small parameters are measured after preconditioning: a) at 20°C- 22°C, 50% humidity for 2 hours; b) by Klippel LSI measurement.

All specifications subject to change without notice_B.a



FBASS12-20

Lavoce

12" BASS GUITAR WOOFER

FERRITE MAGNET STEEL BASKET DRIVER



- 2 INCH COPPER VOICE COIL
- 97 dB/SPL SENSITIVITY
- 400 WATT PROGRAM POWER HANDLING
- OVERALL BALANCED AND RICH TONE
- SOLID LOW-END AND TIGHT MID-HIGH'S

GENERAL SPECIFICATIONS

Nominal diameter	mm (in.)	300 (12)	
Nominal impedance	Ω	8	
Minimum impedance	Ω	5,9	
Program power (1)	W	400	
AES Power rating (2)	W	200	
Sensitivity (3)	dB	97	
Frequency range	Hz	50 ÷ 3000	
Voice coil diameter	mm (in.)	51 (2)	
Chassis material	Steel		
Magnet material	Ferrite		
Magnet dimensions	mm	145 x 60 x 17	
OD x ID x h	(in.)	(5.7 x 2.4 x 0.67)	
Coil material	Copper		
Former material	Glass fiber		
Cone material	Water Proof Treated Paper		
Surround material	Polycotton		
Xmax (4)	mm (in.)	4,3 (0.17)	
Xmech (5)	mm (in.)	8,4 (0.33)	
Gap height	mm (in.)	8,2 (0.321)	
Voice coil winding height	mm (in.)	12,6 (0.5)	
Driver displacement volume	l (ft³)	1,9 (0.07)	

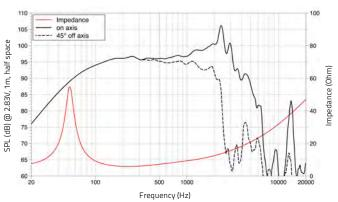
SMALL SIGNAL PARAMETERS

DC resistance	Re	Ohm	5,3
Resonance frequency	Fs	Hz	52
Moving mass	Mms	g (oz)	51 (1.8)
Compliance	Cms	mm/N	0,18
Force factor	BxL	N/A	13,2
Mechanical Q-factor	Qms		4,7
Electrical Q-factor	Qes		0,50
Total Q-factor	Qts		0,45
Equivalent air volume	Vas	l (ft³)	72 (2.54)
Voice coil Inductance	Le	mH	0,60
Diaphragm area	Sd	cm² (in.²)	531 (82.31)
Reference efficiency	Eta O	%	2,00

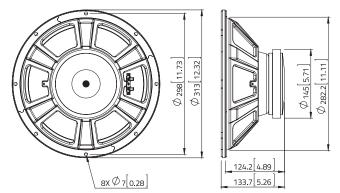
SHIPPING INFORMATION

Net weight	kg (lb.)	3,6 (8)
Multipack size (1)	mm	356 x 356 x 173
WxDxH	(in.)	(14 x 14 x 6.8)
Multipack weight	kg (lb.)	4,8 (10.5)

FREQUENCY RESPONSE



DIMENSIONS mm (in.)



Program power is defined as 3 dB greater than AES Power. (2) Tested for two hours using a continuous, band-limited pink noise signal as per AES 2-1984 Rev. 2003. Loudspeaker tested in free air. (3) From T/S parameters, measured with Klippel DA LPM module. (4) The Xmax is calculated as: (Hvc - Hg)/2+ Hg/4. Hvc is the voice coil height and Hg the gap height. (5) The Xmech is calculated as: (Hvc - Hg)/2+ (Hg-2). Hvc is the voice coil height and Hg the gap height. (6) Thiele-Small parameters are measured after preconditioning: a) at 20°C- 22°C, 50% humidity for 2 hours; b) by Klippel LSI measurement.

All specifications subject to change without notice_B.a



Lavoce Italiana

NBASS12-30

Lavoce

12" BASS GUITAR WOOFER

NEODYMIUM MAGNET STEEL BASKET DRIVER



- 3 INCH COPPER VOICE COIL
- 98 dB/SPL SENSITIVITY
- 800 WATT PROGRAM POWER HANDLING
- OVERALL BALANCED AND RICH TONE
- SOLID LOW-END AND TIGHT MID-HIGH'S
- EXTREMELY LIGHTWEIGHT

GENERAL SPECIFICATIONS

Nominal diameter	mm (in.)	300 (12)	
Nominal impedance	Ω	8	
Minimum impedance	Ω	6,3	
Program power (1)	W	800	
AES Power rating (2)	W	400	
Sensitivity (3)	dB	98	
Frequency range	Hz	50 ÷ 3000	
Voice coil diameter	mm (in.)	75 (3)	
Chassis material	Steel		
Magnet material	Neodymium		
Magnet dimensions	mm	74 x 9	
OD x h	(in.)	(2.9 x 0.35)	
Coil material	Copper		
Former material	Glass fiber		
Cone material	Water Proof Treated Paper		
Surround material	Polycotton		
Xmax (4)	mm (in.)	4 (0.16)	
Xmech (5)	mm (in.)	12,5 (0.49)	
Gap height	mm (in.)	10,5 (0.41)	
Voice coil winding height	mm (in.)	18,5 (0.72)	
Driver displacement volume	l (ft³)	2,1 (0.08)	

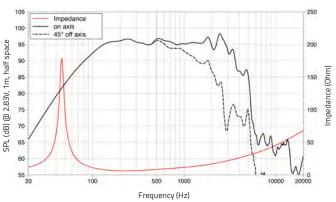
SMALL SIGNAL PARAMETERS

DC resistance	Re	Ohm	5,4
Resonance frequency	Fs	Hz	46
Moving mass	Mms	g (oz)	66,4 (2.33)
Compliance	Cms	mm/N	0,17
Force factor	BxL	N/A	19,2
Mechanical Q-factor	Qms		9,5
Electrical Q-factor	Qes		0,3
Total Q-factor	Qts		0,28
Equivalent air volume	Vas	l (ft³)	68,8 (2.43)
Voice coil Inductance	Le	mH	1
Diaphragm area	Sd	cm ² (in. ²)	531 (82.3)
Reference efficiency	Eta O	%	2,2

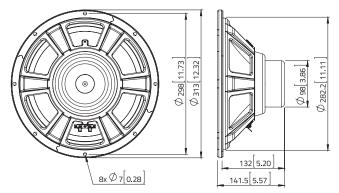
SHIPPING INFORMATION

Net weight	kg (lb.)	2,9 (6.5)
Multipack size (1)	mm	356 x 356 x 173
WxDxH	(in.)	(14 x 14 x 6.8)
Multipack weight	kg (lb.)	4,3 (9.4)

FREQUENCY RESPONSE



DIMENSIONS mm (in.)



Program power is defined as 3 dB greater than AES Power. (2) Tested for two hours using a continuous, band-limited pink noise signal as per AES 2-1984 Rev. 2003. Loudspeaker tested in free air. (3) From T/S parameters, measured with Klippel DA LPM module. (4) The Xmax is calculated as: (Hvc - Hg)/2+ Hg/4. Hvc is the voice coil height and Hg the gap height. (5) The Xmech is calculated as: (Hvc - Hg)/2+ (Hg-2). Hvc is the voice coil height and Hg the gap height. (6) Thiele-Small parameters are measured after preconditioning: a) at 20°C- 22°C, 50% humidity for 2 hours; b) by Klippel LSI measurement.

All specifications subject to change without notice_B.a



LBASS15-15

Lavoce

15" BASS GUITAR WOOFER

FERRITE MAGNET STEEL BASKET DRIVER



- 1.5 INCH COPPER VOICE COIL
- 97 dB/SPL SENSITIVITY
- 200 WATT PROGRAM POWER HANDLING
- TRIPLE ROLL SURROUND
- OVERALL BALANCED AND RICH TONE
- SOLID LOW-END AND TIGHT MID-HIGH'S

GENERAL SPECIFICATIONS

	(*)	200 (45)	
Nominal diameter	mm (in.)	380 (15)	
Nominal impedance	Ω	8	
Minimum impedance	Ω	5,9	
Program power (1)	W	200	
AES Power rating (2)	W	100	
Sensitivity (3)	dB	97	
Frequency range	Hz	35 ÷ 4000	
Voice coil diameter	mm (in.)	38 (1.5)	
Chassis material	Steel		
Magnet material	Ferrite		
Magnet dimensions	mm	110 x 45 x 17	
OD x ID x h	(in.)	(43.3 x 15.7 x 6.7)	
Coil material	Copper		
Former material	Glass fiber		
Cone material	Water Proof Treated Paper		
Surround material	Polycotton		
Xmax (4)	mm (in.)	4,7 (0.18)	
Xmech (5)	mm (in.)	8,7 (0.34)	
Gap height	mm (in.)	8 (0.31)	
Voice coil winding height	mm (in.)	13,3 (0.52)	
Driver displacement volume	(ft³)	3,3 (0.12)	

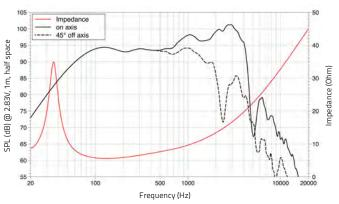
SMALL SIGNAL PARAMETERS

DC resistance	Re	Ohm	5,5
Resonance frequency	Fs	Hz	37
Moving mass	Mms	g (oz)	66 (2.33)
Compliance	Cms	mm/N	0,27
Force factor	BxL	N/A	9,9
Mechanical Q-factor	Qms		4,7
Electrical Q-factor	Qes		0,88
Total Q-factor	Qts		0,74
Equivalent air volume	Vas	(ft³)	284 (10.03)
Voice coil Inductance	Le	mH	0,90
Diaphragm area	Sd	cm ² (in. ²)	855 (132.53)
Reference efficiency	Eta O	%	1,60

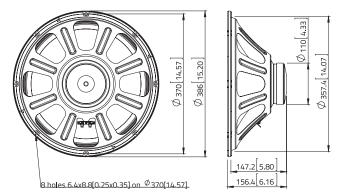
SHIPPING INFORMATION

Net weight	kg (lb.)	4,1 (9.1)
Multipack size (1)	mm	438 x 438 x 204
WxDxH	(in.)	(17.2 x 17.2 x 8)
Multipack weight	kg (lb.)	6,2 (13.6)

FREQUENCY RESPONSE



DIMENSIONS mm (in.)



Program power is defined as 3 dB greater than AES Power. (2) Tested for two hours using a continuous, band-limited pink noise signal as per AES 2-1984 Rev. 2003. Loudspeaker tested in free air. (3) From T/S parameters, measured with Klippel DA LPM module. (4) The Xmax is calculated as: (Hvc - Hg)/2+ Hg/4. Hvc is the voice coil height and Hg the gap height. (5) The Xmech is calculated as: (Hvc - Hg)/2+ (Hg-2). Hvc is the voice coil height and Hg the gap height. (6) Thiele-Small parameters are measured after preconditioning: a) at 20°C- 22°C, 50% humidity for 2 hours; b) by Klippel LSI measurement.

All specifications subject to change without notice_B.a



Lavoce Italiana

FBASS15-20

Lavoce

15" BASS GUITAR WOOFER

FERRITE MAGNET STEEL BASKET DRIVER



- 2 INCH COPPER VOICE COIL
- 98 dB/SPL SENSITIVITY
- 400 WATT PROGRAM POWER HANDLING
- TRIPLE ROLL SURROUND
- OVERALL BALANCED AND RICH TONE
- SOLID LOW-END AND TIGHT MID-HIGH'S

GENERAL SPECIFICATIONS

Nominal diameter	mm (in.)	380 (15)	
Nominal impedance	Ω	8	
Minimum impedance	Ω	5,9	
Program power (1)	W	400	
AES Power rating (2)	W	200	
Sensitivity (3)	dB	98	
Frequency range	Hz	40 ÷ 4000	
Voice coil diameter	mm (in.)	51 (2)	
Chassis material	Steel		
Magnet material	Ferrite		
Magnet dimensions	mm	140 x 60 x 17	
OD x ID x h	(in.)	(5.5 x 2.36 x 0.67)	
Coil material	Copper		
Former material	Glass fiber		
Cone material	Water Proof Treated Paper		
Surround material	Polycotton		
Xmax (4)	mm (in.)	4,3 (0.17)	
Xmech (5)	mm (in.)	8,4 (0.33)	
Gap height	mm (in.)	8,2 (0.32)	
Voice coil winding height	mm (in.)	12,6 (0.5)	
Driver displacement volume	(ft³)	3 (0.1)	

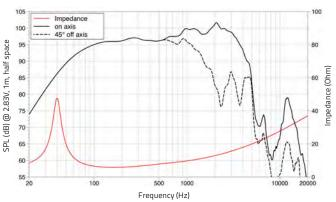
SMALL SIGNAL PARAMETERS

DC resistance	Re	Ohm	5,3
Resonance frequency	Fs	Hz	40
Moving mass	Mms	g (oz)	70 (2.47)
Compliance	Cms	mm/N	0,23
Force factor	BxL	N/A	12,8
Mechanical Q-factor	Qms		8,7
Electrical Q-factor	Qes		0,56
Total Q-factor	Qts		0,53
Equivalent air volume	Vas	(ft³)	234 (8.26)
Voice coil Inductance	Le	mH	0,70
Diaphragm area	Sd	cm ² (in. ²)	855 (132.53)
Reference efficiency	Eta O	%	2,50

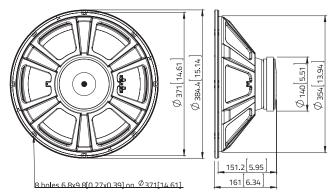
SHIPPING INFORMATION

Net weight	kg (lb.)	4,1 (9.1)
Multipack size (1)	mm	438 x 438 x 204
WxDxH	(in.)	(17.2 x 17.2 x 8)
Multipack weight	kg (lb.)	6,2 (13.6)

FREQUENCY RESPONSE



DIMENSIONS mm (in.)



(1) Program power is defined as 3 dB greater than AES Power. (2) Tested for two hours using a continuous, band-limited pink noise signal as per AES 2-1984 Rev. 2003. Loudspeaker tested in free air. (3) From T/S parameters, measured with Klippel DA LPM module. (4) The Xmax is calculated as: (Hvc - Hg)/2+ Hg/4. Hvc is the voice coil height and Hg the gap height. (5) The Xmech is calculated as: (Hvc - Hg)/2 (Hg-2). Hvc is the voice coil height and Hg the gap height. (6) Thiele-Small parameters are measured after preconditioning: a) at 20°C- 22°C, 50% humidity for 2 hours; b) by Klippel LSI measurement.

All specifications subject to change without notice_B.a



NBASS15-30

Lavoce

15" BASS GUITAR WOOFER

NEODIMYUM MAGNET STEEL BASKET DRIVER



- 3 INCH COPPER VOICE COIL
- 98 dB/SPL SENSITIVITY
- 800 WATT PROGRAM POWER HANDLING
- TRIPLE ROLL SURROUND
- OVERALL BALANCED AND RICH TONE
- SOLID LOW-END AND TIGHT MID-HIGH'S
- EXTREMELY LIGHTWEIGHT

GENERAL SPECIFICATIONS

Nominal diameter	mm (in.)	380 (15)	
Nominal impedance	0	8	
Minimum impedance	0	6	
Program power (1)	W	800	
AES Power rating (2)	W	400	
Sensitivity (3)	dB	98	
Frequency range	Hz	40 ÷ 4000	
Voice coil diameter	mm (in.)	75 (3)	
Chassis material	Steel		
Magnet material	Neodymium		
Magnet dimensions	mm	74 x 9	
OD x ID x h	(in.)	(2.9 x 0.35)	
Coil material	Copper		
Former material	Glass fiber		
Cone material	Water Proof Treated Paper		
Surround material	Polycottor	1	
Xmax (4)	mm (in.)	6,6 (0.26)	
Xmech (5)	mm (in.)	12,5 (0.47)	
Gap height	mm (in.)	10,5 (0.41)	
Voice coil winding height	mm (in.)	18,6 (0.73)	
Driver displacement volume	(ft³)	3,2 (0.1)	

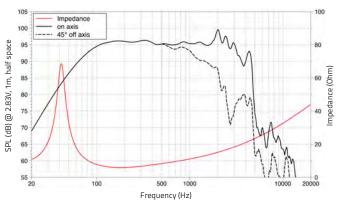
SMALL SIGNAL PARAMETERS

DC resistance	Re	Ohm	5,2
Resonance frequency	Fs	Hz	42
Moving mass	Mms	g (oz)	107 (3.78)
Compliance	Cms	mm/N	0,14
Force factor	BxL	N/A	19
Mechanical Q-factor	Qms		5
Electrical Q-factor	Qes		0,4
Total Q-factor	Qts		0,37
Equivalent air volume	Vas	l (ft³)	140 (5)
Voice coil Inductance	Le	mH	1,06
Diaphragm area	Sd	cm ² (in. ²)	855 (132.53)
Reference efficiency	Eta O	%	2,4

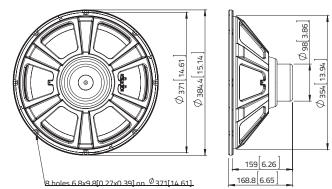
SHIPPING INFORMATION

Net weight	kg (lb.)	3,5 (7.7)
Multipack size (1)	mm	438 x 438 x 212
WxDxH	(in.)	(17.2 x 17.2 x 8.3)
Multipack weight	kg (lb.)	5,7 (12.5)

FREQUENCY RESPONSE



DIMENSIONS mm (in.)



Program power is defined as 3 dB greater than AES Power. (2) Tested for two hours using a continuous, band-limited pink noise signal as per AES 2-1984 Rev. 2003. Loudspeaker tested in free air. (3) From T/S parameters, measured with Klippel DA LPM module. (4) The Xmax is calculated as: (Hvc - Hg)/2+ Hg/4. Hvc is the voice coil height and Hg the gap height. (5) The Xmech is calculated as: (Hvc - Hg)/2+ (Hg-2). Hvc is the voice coil height and Hg the gap height. (6) Thiele-Small parameters are measured after preconditioning: a) at 20°C- 22°C, 50% humidity for 2 hours; b) by Klippel LSI measurement.

All specifications subject to change without notice_B.a



Lavoce Italiana

WSF121.70G

Lavoce

12" GUITAR WOOFER FERRITE MAGNET STEEL BASKET DRIVER



- 1.8 INCH COPPER VOICE COIL
- 99 dB/SPL SENSITIVITY
- 200 WATT PROGRAM POWER HANDLING
- SMOOTH AND SILKY TONE
- CONTROLLED LOW-END, FAT AND WARM MIDS, DETAILED AND HARMONICALY RICH HIHGS

GENERAL SPECIFICATIONS

Nominal diameter	mm (in.)	300 (12)	
Nominal impedance	Ω	8	
Minimum impedance	Ω	7,3	
Program power (1)	W	200	
AES Power rating (2)	W	100	
Sensitivity (3)	dB	99,0	
Frequency range	Hz	70 ÷ 5000	
Voice coil diameter	mm (in.)	45 (1.8)	
Chassis material	Steel		
Magnet material	Ferrite		
Magnet dimensions	mm 155 x 80 x 20		
OD x ID x h	(in.)	(6.14 x 3.15 x 0.79)	
Coil material	Copper		
Former material	Polyimide		
Cone material	Water Proof Treated Paper		
Surround material	Paper		
Xmax (4)	mm (in.) 2,3 (0.09)		
Xmech (5)	mm (in.)	6,3 (0.25)	
Gap height	mm (in.)	8 (0.31)	
Voice coil winding height	mm (in.)	8,6 (0.34)	
Driver displacement volume	(ft³)	2,2 (0.08)	

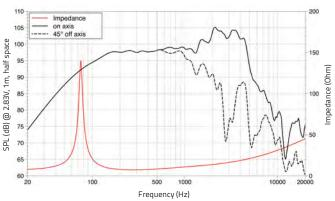
SMALL SIGNAL PARAMETERS

DC resistance	Re	Ohm	6,6
Resonance frequency	Fs	Hz	75
Moving mass	Mms	g (oz)	33,2 (1.17)
Compliance	Cms	mm/N	0,13
Force factor	BxL	N/A	13,5
Mechanical Q-factor	Qms		11,0
Electrical Q-factor	Qes		0,56
Total Q-factor	Qts		0,54
Equivalent air volume	Vas	l (ft³)	48 (1.7)
Voice coil Inductance	Le	mH	0,57
Diaphragm area	Sd	cm² (in.²)	506 (78.43)
Reference efficiency	Eta O	%	3,50

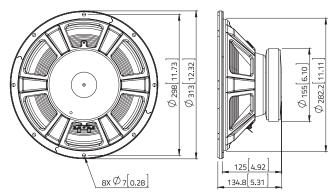
SHIPPING INFORMATION

Net weight	kg (lb.)	3,2 (7)
Multipack size (1)	mm	356 x 356 x 173
WxDxH	(in.)	(14 x 14 x 6.8)
Multipack weight	kg (lb.)	4,1 (9.1)

FREQUENCY RESPONSE



DIMENSIONS mm (in.)



Program power is defined as 3 dB greater than AES Power. (2) Tested for two hours using a continuous, band-limited pink noise signal as per AES 2-1984 Rev. 2003. Loudspeaker tested in free air. (3) From T/S parameters, measured with Klippel DA LPM module. (4) The Xmax is calculated as: (Hvc - Hg)/2+ Hg/4. Hvc is the voice coil height and Hg the gap height. (5) The Xmech is calculated as: (Hvc - Hg)/2+ (Hg-2). Hvc is the voice coil height and Hg the gap height. (6) Thiele-Small parameters are measured after preconditioning: a) at 20°C- 22°C, 50% humidity for 2 hours; b) by Klippel LSI measurement.

All specifications subject to change without notice_B.a



Lavoce Italiana



TECHNICAL SUPPORT

At Lavoce we plan to offer everything we can to make it easy for our customers to select, test and use our products. From making available downloadable simplified 3D drawings for every product to aid initial concepts, to making available suggested cabinet designs to test or sell our products, we want to ensure your experience of using Lavoce is focused on delivering the very best performance.

SIMPLIFIED 3D DRAWINGS

We know how useful it can be for our customers to have 3D drawings easily available, so we have added a link to download them on every product page on our website www.lavocespeakers.com.

SERVICING

To find out where to go to service your speaker, to download guides on reconing a Lavoce LF transducer or replacing the diaphragm assembly in a Lavoce HF compression driver, please visit our support page www.lavocespeakers.com/support/.

PRODUCT WARRANTY

Our warranty period is 3 years from date of purchase. Please refer to our Terms of Warranty, which can also be found on our support page www.lavocespeakers.com/support/.

TECHNICAL SUPPORT

Our website and Support page are regularly updated, but if you cannot find the answer you are looking for, please send your enquiry to support@lavocespeakers.com.

SUGGESTED CABINET DESIGNS

From our support page www.lavocespeakers.com/support/ you can download detailed PDF's of the following selection of subwoofer and full range system suggested cabinet designs. These are comprehensive and optimised designs which are free to use, and include detailed drawings, frequency response graphs, and passive crossover network drawings for the full range systems.

SUBWOOFER CABINET DESIGNS

Subwoofer Cabinet	Design style	Subwoofer
Bassline 118H	1 x 18" Horn loaded (1200W)	SAF184.02 (Ferrite) or SAN184.02 (Neo)
Bassline 118R	1 x 18" Bass reflex (1200W or 1500W)	SAF184.04 (Ferrite) or SAN184.03 (Neo) SAF184.02 (Ferrite) or SAN184.02 (Neo)
Bassline 218R	2 x 18" Bass reflex (2400W)	SAF184.02 (Ferrite) or SAN184.02 (Neo)
Bassline 121RN	1 x 21" Bass reflex (1700W)	SAN214.50 (Neo)

12" FULL RANGE SYSTEM DESIGNS

FullI Range System	12" Woofer	Compression driver	Horn
Sistema F123.10N	WAF123.00 (Ferrite, 500W)	DN10.17T (Neo 1" Exit, 60W)	HD1004
Sistema N123.10N	WAN123.00 (Neo, 500W)	DN10.17T (Neo 1" Exit, 60W)	HD1004
Sistema F123.14N	WAF123.00 (Ferrite, 500W)	DN14.25T (Neo 1.4" Exit, 80W)	HD1403
Sistema N123.14N	WAN123.00 (Neo, 500W)	DN14.25T (Neo 1.4" Exit, 80W)	HD1403

15" FULL RANGE SYSTEM DESIGNS

FullI Range System	12" Woofer	Compression driver	Horn
Sistema F153.10N	WAF153.00 (Ferrite, 500W)	DN10.17T (Neo 1" Exit, 60W)	HD1004
Sistema N153.10N	WAN153.00 (Neo, 500W)	DN10.17T (Neo 1" Exit, 60W)	HD1004
Sistema F153.14N	WAF153.00 (Ferrite, 500W)	DN14.25T (Neo 1.4" Exit, 80W)	HD1403
Sistema N153.14N	WAN153.00 (Neo, 500W)	DN14.25T (Neo 1.4" Exit, 80W)	HD1403



LaVoce's mission is continuous improvement. We reserve the right to change products specifications and/or cosmetics without prior notice. WWW.LAVOCESPEAKERS.COM







International sales dept - Italy - T +39 0733 870 840 - M +39 349 4760452 - F +39 0733 870 880 - sales@lavocespeakers.com Sales office - China - T +86 573 8910 5856 - M +86 186 2181 7905 - F +86 573 8910 5859 - sales.cn@lavocespeakers.com info@lavocespeakers.com